Contents lists available at GrowingScience

# Management Science Letters

homepage: www.GrowingScience.com/msl

# Social capital and entrepreneurial career resilience: The role of entrepreneurial career commitment

# Isyaku Salisua\*, Norashida Hashimb and Aliyu Hamza Galadanchic

<sup>a</sup>Department of Business Administration,Umaru Musa Yar'adua University, Katsina, Katsina State, Nigeria

<sup>c</sup>Bursary Department, Ulul-Albab Science Secondary School, Katsina, Katsina State, Nigeria

#### CHRONICLE

# ABSTRACT

Article history:
Received: September 19, 2018
Received in revised format: September 29, 2018
Accepted: October 14, 2018
Available online:
October 14, 2018

Keywords: Career Resilience Commitment Bonding Bridging Nigeria Resilience is one of the constructs which received less attention in the contemporary entrepreneurial literature. This paper explored the relationships among social capital, commitment and career resilience of entrepreneurs in Northern Nigeria. 576 active entrepreneurs were selected to participate in this study using cluster sampling approach and were served with questionnaires of which 390, representing 68% response, were retrieved. The data were analyzed using Smart-PLS 3 software of Partial Lease Square Structural Equation Modelling (PLS-SEM). The findings suggest that bonding social capital influenced both career commitment as well as career resilience, but bridging did not. In addition, career commitment mediated the relationship between bonding social capital and career resilience, but did not mediate the relationship between bridging social capital and career resilience. Theoretical, practical and methodological implications were also provided.

© 2019 by the authors; licensee Growing Science, Canada

#### 1. Introduction

Entrepreneurship plays a significant role in the world economy and contributes sizably to job creation, productivity, and income. In many countries, entrepreneurial activities are the main driving forces behind poverty reduction, wealth and job creation, export earnings, income redistribution and reduction in income inequality. In Sub-Saharan African economy, Nigeria, has the highest Total Early-Stage Entrepreneurial Activity (TEA) rates, with 39% of the adult population involved in early-stage entrepreneurial activity either directly or indirectly (Amorós & Bosma, 2014) Yet, in the Northern part of the country, entrepreneurs have always been faced with different degrees of shocks and disruptions as a result of the environmental uncertainties (Imran et al., 2017b; Hasan, 2016). Religious crisis such as Boko Haram and other forms of social crises have been upsetting the region since independence. Consequently, majority of the entrepreneurs are constantly winding up their businesses. It has been estimated that 70-80% of these entrepreneurs quit within 3-5 years of their startup. However, the surviving entrepreneurs have

\* Corresponding author.

E-mail address: abdaratsauri@gmail.com (I. Salisu)

© 2019 by the authors; licensee Growing Science, Canada doi: 10.5267/i.msl.2018.10.009

<sup>&</sup>lt;sup>b</sup>School of Business Management, College of Business, Universiti Utara Malaysia (UUM) 06010 Sintok, Kedah Darul Aman Malaysia, Malaysia

devised a lot of strategies to cope with, recuperate from and prevent the future occurrences as well as the consequences. Central to these but underexplored, is the role played by social capital (Aldrich & Meyer, 2015; Bernier & Meinzen-Dick, 2014) and commitment (Yang & Danes, 2015) of these entrepreneurs in building resilience.

Social capital refers to "features of social organization, such as trust, norms, and networks, that can improve the efficiency of society by facilitating coordinated actions." (Putnam, 1993, p.167). Although, community as well as individuals' connections serve as good avenues for accessing different resources such as information, financial as well as emotional and psychological encouragements in critical and unforeseen situations both prior, during and after disaster or crisis; and in spite of series of disaster, crisis, political insecurity, and growing loss of lives and properties, traditional researchers and policy makers concentrated heavily on physical infrastructures mainly from government and other exogenous agencies in response to such events neglecting the very important role played by social capital in driving resilience (Aldrich & Meyer, 2015; Weichselgartner & Kelman, 2015), specifically, "Despite the evidence about its efficacy, resilience research and disaster management practice have yet to fully embrace social capital as a critical component" (Aldrich & Meyer, 2015, p. 256). In addition, another neglected issue in building resilience is the commitment defined as a "volitional psychological bond reflecting dedication to and responsibility for a particular target" (Klein et al., 2012, p137). Entrepreneurs with high level of commitment have all what it takes to continue no matter the hardship and disruptions. This paper therefore, argues that entrepreneurs who suffer trauma are more likely to be resilient when they possess large chunk of social resources and are committed to their career.

Although it is crucial for entrepreneurial outcomes, resilience has received negligible attention in the entrepreneurship literature (Bullough & Renko, 2013; Hussels et al., 2014; Kordnaeij & Ebrahimi, 2015) and in developing economies (Abiola & Udofia, 2011; Imran, et al., 2018a; Imran et al., 2018b), it basically remains equivocal what entrepreneurial resilience essentially entails and which possible elements such as situational factors (e.g. social capital) and specific behaviours (e.g. commitment) aid to develop and increase this individual capacity (Duchek, 2018). In this paper, we aim at responding to this research gap. We aim to construct a thoughtful understanding of the complex nature of this construct and important influencing elements (social capital and commitment).

The paper is organized as follows. First, we focus on the review of related literature of entrepreneurial resilience, social capital and commitment as a preamble to consider how they support or facilitate the emergence of the former. This concludes with a proposed schema (Fig. 1) showing some links between the two facets of social capital (bonding and bridging) and the resilience as well as the role of commitment. Second, we explain our methodological approach. Third, we present the analysis, result and discussions and finally we present our findings and discussion before finally outlining the conclusions and suggestions for future study.

#### 2. Literature Review

Successful entrepreneurs set their targets to meet despite the flexible and ambiguous nature of environment. Entrepreneurs who exhibit high level of tolerance for risk, ambiguity and quick adaption and adjustment to change, may be ready to perform superbly (Ayala & Manzano, 2014). Additionally, in this contemporary interconnected universe both environmentally, technologically and socially, no entrepreneur is self-sustained. Thus, none can subsist disruption and retain their advantage (Bhamra et al., 2011). Entrepreneurs who possess resilience attributes are willing and ever ready to work tirelessly to meet their targets. They quickly respond to environmental changes in order to explore new opportunities that accrue and are ready to learn and improve from their previous mistakes (Cooper et al., 2004, 2013, 2014). Defined as individuals' ability to adapt to, and recover from disturbing events (Cheshire et al., 2015), recently, resilience has garnered attention in the literature and policy making as a result of several catastrophes and disasters occurrences. In an attempt to mitigate the consequences of disasters and traumas,

many empirical studies have explored different possible resilience attributes in this paper, we examine the role of social capital and commitment in building resilience of entrepreneurs in northwestern Nigeria.

It has been argued that, the more individual possesses social capital the greater the chance of achieving higher desired outcome. Therefore, the extent review of literature revealed that the construct acknowledged great attention from both scholars and policy makers, cutting across majority of academic disciplines. For its wider acceptability and applicability, Van Deth, (2003) argued it "has become a minor industry in the social sciences" (p. 79). The concept is rooted in sociology and was first studied by Durkheim in 1897 when examining how social influence relates to suicide (Durkheim, 1951), but Hanifan was the first to introduce the term social capital in academic arena (Robison & Ritchie, 2016). Woolcock, (1998) highlighted a number of other concepts employed by scholars as synonymous to social capital including ties/network, moral resources, intangible assets, sociability, social capability, social energy and etc.

Based on Granovetter (1985) strong and weak ties argument, Putnam (2000) distinguished social capital into two components, i.e. bonding and bridging. So many scholars adopted this categorization and used it to predict different outcomes (Archuleta, 2015; Chen et al., 2015) Putnam, (2000, p. 23) argued that these dimensions "are not 'either-or' categories into which social networks can be neatly divided, but 'more or less' dimensions along which we can compare different forms of social capital". On one hand, bonding social capital is the horizontal norms of reciprocity, trust and social relations that is based on informality, similarity and closeness, developing relations and strong ties in the group, normally among intimate friends, intimate business partners and families or within community. It connotes ties among individuals with similar ethnicity, class and other sources of social characteristics which typically involves rather strong and regular interaction, built based on mutual attraction and common interest. It also includes the resources and emotional support available within the type of interaction. This type of social capital can be found among people with intense feeling of sympathy. It is characterized by strong feeling of love, caring and concern (Chen et al., 2009; Robison & Ritchie, 2016). It is often synonymously referred to as intra-community social capital (Sørensen, 2016), strong ties (Kivijarvi, 2015), homogeneous network (Reeskens & van Oorschot, 2013), close knit solidary ties (Anthias, 2007) localized social capital (Rabiul, 2015). According to Putnam, (2000, p. 22), bonding social capital is an "inward looking [networks that] tend to reinforce exclusive identities and homogeneous groups"

Bridging social capital on the other hand, is horizontal trust, norms of reciprocity and social relations that occur in irregular relationships. It can be thought as a bridge that link different plot of land or countries that are dissimilar in terms of their populations, size and resources (Robison & Ritchie, 2016). It emphasized on the connections with different groups of individuals who do not have similar social identity but usually keep weak ties that contain better prospects (Kawachi et al., 2008). It is tie that connect individuals from different social setting, groups and organizations outside their immediate community based on mutuality and respect, usually through organizations and social group which offer access to potential external resources (Chen et al., 2009; Hampton, 2011; Linnenluecke, 2017). Thus, network connections that are shallow but wide and heterogeneous such as among different ethnic groups (Jun & Ha, 2015). According to Putnam (2000, p. 22), bridging social capital is an "Outward looking and encompass people across diverse social cleavages". It is often synonymously referred to as extra-community social capital (Sørensen, 2016), weak ties (Kivijarvi, 2015), heterogeneous network (Reeskens & van Oorschot, 2013) loose knit solidary ties (Anthias, 2007).

Additionally, literature in organizational behavior acknowledged an increased attention on the concept of commitment. The construct is very broad with studies from various fields, with different objectives devoted to explore its predictors as well as its outcomes (Cooper et al., 2014; Meyer et al., 2013; Raineri & Paillé, 2016; Tang, 2008). In fact, it has been one of the most researched areas in the field of organizational psychology for many decades. Commitment is apparently conspicuous in the work environment and have been found to have outcomes relevant to individuals and organizations. Commitment is considered as primary justification why some individuals want to continue being employed and others do not.

Several theories emerged on the reason behind individuals' commitment, underscoring commitment as a moral bond, affective attachment and/or calculative cost-benefit analysis (Solinger et al., 2015). Due to inherent shortcomings of the prior conceptualizations of commitment, and couple with the fact that commitment scholars have combined different forms of psychological bond (e.g. instrumental, acquiescence) under the umbrella of commitment and have distinguished among targets, as well as the foci to which individual can commit (organization, goals, supervisor), they consider it necessary to recast the concept as a specific type of bond, one that has similar meaning and works correspondingly across all targets (Klein et al. 2014; Klein et al., 2012) and has general applicability across different environment and more importantly, to remain relevant and unique concept for managing and understanding behavior in organization. Klein et al. (2012, p. 137) therefore define commitment as a "volitional psychological bond reflecting dedication to and responsibility for a particular target"

## 3. Relationships of Social Capital and Career Resilience

Studies on networks have established that social capital leads to several key outcomes such as subjective well-being (Matsushima & Matsunaga, 2015) happiness (Bartolini & Sarracino, 2014) innovation (Jian & Zhou, 2015) performance (Meiseberg, 2015) economic development (Graeff & Svendsen, 2013) entrepreneurial intention (Evald et al., 2011). But this paper dwells on the literatures that relate social capital, commitment and resilience.

The principal element in resilience is having supportive and caring relationships within and outside the family (bonding and bridging). Such relationships that promote love and trust and offer reassurance and encouragement help boost an individual's resilience. Social capital is one of the constructs that received attentions in the resilience research as it is found to contribute greatly to individuals and community resilience (Goulden et al., 2013). The wider prominence of the concept and its relation to resilience might not be unconnected to the global need to react to natural disaster, diseases, crisis and continuous insecurity. Consequently, more researches are emanating delineating the salience role of social capital. Majority of the studies documented a significant positive relationship (e.g. Aldrich & Meyer, 2015). In fact, according to social capital theory, network resources are as critical as tangible resources in promoting resilience (Aldrich, 2017).

Aldrich (2012) provided a good background for the study of social capital-resilience nexus. The work highlighted the prominent role of social capital as a crucial element that aid individuals to prepare for, adjust and recover from unforeseen events. It confirmed that composition of bonding, bridging and linking are recovery driver. It also delineates the way social resources functions after disasters. Survived victims with robust social network have upper hand than those that do not because they can easily acquire needed resources that would aid in fostering recovery. More importantly it argued, since disasters, war and other social crises are, and will continue to be, a challenge for developing countries, it is imperative that individuals build social capital in advance. When preparing for disaster, focusing only on physical infrastructural solutions, is not sufficient to avoid the negative impact.

The critical conceptualization of social capital into bonding (within) and bridging (between) explored the critical importance it has in building resilience. For instance, strong ties and connections allows individual to receive signals and make adequate preparations on impending problems (Hawkins & Maurer, 2010). Hence, bonding is the most readily available resources an individual can acquire in building resilience (Aldrich & Meyer, 2015). Bridging assists in providing critical resources and information that aid in quick and sustained recovery, it creates employment and other daily-life opportunities more than the strong ties (Hawkins & Maurer, 2010). Further, Goulden et al. (2013) argued that, in an attempt to hedge against or adequately prepare for uncertainties, individuals and communities rely on bonding and/or bridging social capital. They, discovered that bridging is unique form of social capital than bonding in building resilience.

Bernier and Meinzen-Dick (2014) investigated bonding, bridging and linking effect in building and maintaining resilience, the study found them to be very crucial predictors of resilience. Chiesi (2014) used

name generator to study immigrants' social capital and its influences on the resilience of their business during crisis in Italy. Their study discovered that immigrant's social capital influences their business resilience more than cultural capital or ethnic belonging and that bridging social capital is more important to them than bonding. But Beekman et al. (2009) argued that social capital is relative in predicting resilience, it could either add to resilience or lessen it depending on the components of the social capital and the environment type (rural or urban).

Torres and Marshall (2015) used small business disaster recovery framework to study the influence of social relations on entrepreneurs. The study interviewed 450 entrepreneurs in Mississippi who were victims of Katrina. Their finding indicated that, after economic shock, entrepreneurs with higher constellation of social capital reported higher level of resilience. But, they argued that bonding social capital is more important than bridging in building resilience. Entrepreneurs who are well connected with community and other institutions are presumably well equipped to immediately prevent and or react to any business disaster and build resilience. Finally, in order to identify and explain the antecedents of resilience during economic crises of 1990-1993 and 2007-2009, Pal et al. (2014) use two phases (survey and interviews) exploratory study on eight entrepreneurs in textile sector in Sweden. One of these antecedents identified was social capital. They found that resources accessed through network to be an important enabler of resilience.

It has been observed that, generally, entrepreneurs are constrained by lack of resources and consequently unable to absorb shock or bounce back after major setback (Van Gils, 2005). Hence, having and exploring their contacts, entrepreneurs will have access to various resources to facilitate their resilience ability. We therefore propose that:

H1 – There is a significance positive relationship between bonding social capital of entrepreneurs and their career resilience.

H2 – There is a significance positive relationship between bridging social capital of entrepreneurs and their and career resilience.

## 4. Relationships of Social Capital and Career Commitment

As a physical, intellectual and emotional energy that an individual exerts in a venture, commitment has enjoyed enormous interest from both academic, practitioners and policy makers both as an antecedent as well as outcome of a relationships at different levels of analysis (individuals and organizational). Yet, previous studies focus more on the organizational level of analysis, very few concentrate on the individual level (Nangoli et al., 2013). Undoubtedly, commitment as an attitudinal outcome has been found to be affected by different variables such as social capital.

Critical literature searches and review have indicated that social capital has been predominantly one of the major factors which influence individual commitment (Aküzüm & Tan, 2014; Brien et al., 2015). For instance, Brien et al. (2015) performed a survey on the relationship between social capital (communication, influence and trust) and commitment in hotel industry in New Zealand and found that communication and influence has strong relationship with commitment while trust weakly related to commitment. Likewise, Esmeili et al. (2014) found relational and cognitive social capital as significant predictors of commitment. Also, Bozionelos (2008) studied the intra-organizational network resources both instrumental and expressive and their relationship with subjective/objective career success and organizational commitment. The findings suggest that the constructs are highly related. Furthermore Nangoli et al., (2013) documented that elements of social network (network degree and network transitivity) have significantly predicted commitment with the latter effects strongly than the former. Based on these studies we also proposed that:

H3 – There is a significance positive relationship between bonding social capital and career commitment. H4 – There is a significance positive relationship between bridging social capital and career commitment.

# 5. Relationship between Career Commitment and Career Resilience

Scholars have argued that commitment is a vital element of the resilience of entrepreneurs. Cooper et al. (2013) and Yang and Danes, (2015) maintained that, people with greater level of commitment are the most resilient. As such, commitment is a vital element of the resilience of entrepreneurs. Yet, majority of the studies that related these constructs used resilience to predict commitment (Lee & Cha, 2015). Hence, this study discovers a paucity of research relating these constructs contrariwise. In other words, studies on the relationship between commitment and resilience are very few (Jokštaitė & Pociūtė, 2014; McCormick, 2000; Negru-Subtirica et al., 2015; Salisu et al., 2017; Tiet et al., 2010; Yang & Danes, 2015). For instance, Negru-Subtirica et al. (2015) conducted a longitudinal study on the relationship between vocational commitment and career adaptability. They found significant relationship between these two constructs. Jaaron and Backhouse (2014) conducted two case studies in two British service organizations to examine the link of service thinking (affective commitment and structured organization) and organizational resilience. Their results show that it is only through committed people who possess better resources that organizations can succeed in recovering from difficulties. The study also identified that affectively committed people typically trigger their latent accommodative competencies to face stressors, and that they are more capable of thinking "outside of the box" to generate creative thoughts which will aid faster recover. Therefore, we propose that:

H5- There is a significant positive relationship between commitment of entrepreneurs and their career resilience.

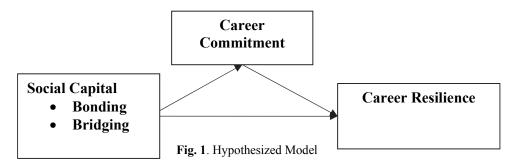
In another scenario, commitment is found to be an intervening variable between some antecedents and we suspected that it could as well mediate the relationships in this paper. We therefore pose these propositions:

H6 – Career commitment mediates the relationship between bonding social capital and career resilience. H7 – Career Commitment mediates the relationship between bridging social capital and career resilience.

## 6. Methodology

This paper gathered data from entrepreneurs in north-western Nigeria through self-administered questionnaire. 576 respondents were selected using cluster sampling technique in three states of the region - Kaduna, Kano and Katsina, The paper adopts cross-sectional approach where the data is collected at once (Sekaran, 2013.)

Before distribution, questionnaires were pretested to assess the appropriateness of the wordings and layouts, and the extent to which measures embodied all the aspects of the constructs. The questionnaires were sent to five experts, (two professors, two Ph.D. holders and one industrialist). Based on the pre-test result, necessary modifications were later integrated into the final questionnaire. Out of 576 questionnaires distributed, 390 or 68% were retrieved and used. Most of the participants were males (90%) and married (72%). Averagely, the participants were young, i.e. 36 years old, had 10 years of experience in current industry and 10 years in start-up, and majority (72%) possesses at least B.Sc./HND.



#### 6.1 Measures

Although there are various scales used to measure the constructs of this study in the previous researches, this paper selected the best, based on their psychometric properties and their applicability and/or currency. In addition, all items were rated in 5-point Likert scale. First, ECR was measured by unidimensional 10 items of Connor and Davidson (2003) Resilience Scale (CD-RISC) validated by Campbell-Sills & Stein (2007) from the original 25 items, three factor model CD-RISC developed by (Connor & Davidson, 2003). Sample of the item include, "I tend to bounce back after illness or hardship". Second, ECC was measured by Klein et al. (2012), Unidimensional Target-free (KUT) developed by (Klein et al., 2014) based on Klein et al., (2012) conceptualization. To suit the context, the scale was modified and reworded. Example of the questions are "how committed are you to your career". Third, Social capital was measured using 58 items (30 measuring bonding and 28 measuring bridging) personal social capital scale (PSCS) developed by Chen et al. (2009). Sample of the item includes for bonding "among your family members how many can you trust?" and for bridging "among governmental groups/organizations, how many will help you upon your request?"

#### 7. Result and Analysis

In this study, PLS-SEM (Smart-PLS) is used for data analysis. It is a variance based structural equation modelling method that can assess both inner and outer models and it is the most widely used tools in social and behavioural science researches in examining quantitative data. It exhibits more statistical power then most of the statistical tools available. Finally, it handles complex models such as assessment of second or high order constructs (Hair et al., 2014; Henseler et al., 2009).

#### 7.1 Descriptive Analysis of the Latent Constructs

The latent variables' descriptive statistics in this study was computed using their means and standard deviation. From Table 1, commitment has the highest mean of 4.1313 and bridging social capital has the least mean of 2.4332.

**Table 1**Descriptive Statistics for all Research Constructs of the Study

Research Variables	No. of Items	Mean	Std. Deviation	
PNS	6	3.4913	.76310	
FCM	6	3.1743	.66680	
PTM	6	2.9798	.66834	
MWH	6	2.8219	.73754	
MPR	6	2.7180	.59290	
Bonding	30	3.0370	.45562	
PSG	6	2.6634	.76231	
PGA	6	2.3169	.82014	
RRI	6	2.2912	.77832	
RHG	6	2.1973	.78547	
RPG	4	2.6972	.77277	
Bridging	28	2.4332	.62297	
Career Resilience	10	3.9391	.54357	
Career Commitment	4	4.1313	.81603	

# 7.2 Common Method Variance (CMV)

To check the possibility of CMV, Harman's One Factor Test (Podsakoff et al., 2012) was conducted. The eigenvalues show no single factor accounted for > 50% of the variance and the first factor accounted for only 17.7% of the total variances indicating that CMV may not be a worrying case in this study.

## 7.3 Measurement (outer) Model

We assess outer reflective items by determining individual item and internal consistency reliability, then convergent and discriminant validity to ensure they possess the required reliability and validity. First we determine the internal consistency reliability.

**Table 2** Loadings, CR and AVE

Constructs	Items	Loadings	CA	rho A	CR	AVE
Entrepreneurial Career Resilience	CDR2	0.627	0.803	0.813	0.859	0.505
•	CDR4	0.660				
	CDR6	0.767				
	CDR7	0.786				
	CDR9	0.680				
	CDR10	0.728				
Entrepreneurial Career Commitment	KUT1	0.845	0.869	0.869	0.910	0.718
	KUT2	0.865				
	KUT3	0.870				
	KUT4	0.807				
Bonding Social Capital						
PNS	PNS2	0.715	0.723	0.731	0.827	0.544
	PNS3	0.708				
	PNS4	0.776				
	PNS6	0.749				
FCM	FCM1	0.696	0.767	0.769	0.843	0.519
	FCM2	0.755				
	FCM3	0.766				
	FCM4	0.733				
-	FCM6	0.646				
MWH	MWH1	0.790	0.867	0.868	0.904	0.652
	MWH2	0.833				
	MWH3	0.801				
	MWH4	0.812				
DOM: 6	MWH5	0.802	0.020	0.020	0.000	0.504
PTM	PTM1	0.714	0.829	0.830	0.880	0.594
	PTM2	0.785				
	PTM3 PTM4	0.787				
		0.804				
1 (DD	PTM5	0.762	0.021	0.026	0.071	0.520
MPR	MPR1 MPR2	0.691	0.821	0.826	0.871	0.530
	MPR3	0.775 0.752				
	MPR4	0.790				
	MPR5	0.642				
	MPR6	0.707				
Bridging Social Capital	WII KU	0.707				
PSG	PGS1	0.687	0.838	0.844	0.881	0.554
150	PGS2	0.677	0.050	0.011	0.001	0.551
	PGS3	0.771				
	PGS4	0.807				
	PGS5	0.773				
	PGS6	0.743				
PGA	PGA2	0.766	0.858	0.861	0.898	0.639
10.1	PGA3	0.753	0.020	0.001	0.070	0.057
	PGA4	0.843				
	PGA5	0.828				
	PGA6	0.802				
RRI	RRI1	0.810	0.897	0.897	0.921	0.659
	RRI2	0.816				
	RRI3	0.810				
	RRI4	0.826				
	RRI5	0.820				
	RRI6	0.789				
RHG	RHG1	0.798	0.901	0.902	0.924	0.670
	RHG2	0.824				
	RHG3	0.841				
	RHG4	0.844				
	RHG5	0.809				
	RHG6	0.792				
RPG	RPG1	0.835	0.861	0.863	0.905	0.705
	RPG2	0.815				
	RPG3	0.852				

As seen in Table 2, composite reliability (CR) ranged between 0.853 and 0.926, rho\_A ranged between 733 and 902 and Cronbach's alpha (CA) ranged from 803-901. These thresholds exceed the minimum

standard level of 0.70, hence internal consistency reliability is achieved. Second, the convergent validity was assessed by examining the loadings, average variance extracted (AVE) as well as CR. As seen in Table 2 and Fig. 2, the loadings were all beyond the standard value of 0.6 (Hair et al., 2012). The values of CR, are also greater than 0.7. The AVE values exceed the threshold of 0.5 (Hair et al., 2014).

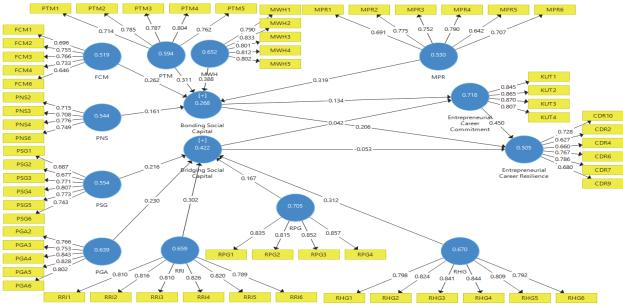


Fig. 2. Measurement Model

We assess the discriminant validity using two criteria, AVE-SV (Fornell & Larcker, 1981) and heterotrait-monotrait (HTMT) matrix. Using the AVE-SV technique in Table 3, the constructs passed discriminant validity test as the diagonal values were greater than the horizontal and vertical values.

**Table 3** Fornell-Larcker Criterion

I Officii-Lai	CKCI CI	11011										
Constructs	ECC	ECR	FCM	MPR	MWH	PGA	PNS	PSG	PTM	RHG	RPG	RRI
ECC	0.847											
ECR	0.476	0.710										
FCM	0.129	0.226	0.721									
MPR	0.083	0.198	0.260	0.728								
MWH	0.165	0.159	0.377	0.384	0.808							
PGA	0.108	0.068	0.238	0.412	0.381	0.799						
PNS	0.171	0.200	0.315	0.201	0.228	0.177	0.738					
PSG	0.131	0.147	0.189	0.350	0.273	0.540	0.188	0.744				
PTM	0.008	0.095	0.367	0.322	0.491	0.282	0.221	0.182	0.771			
RHG	0.040	0.054	0.269	0.405	0.434	0.678	0.144	0.536	0.201	0.818		
RPG	0.205	0.184	0.244	0.444	0.226	0.387	0.175	0.391	0.162	0.507	0.840	
RRI	0.040	0.034	0.319	0.403	0.382	0.661	0.173	0.512	0.250	0.754	0.481	0.812

We assess (HTMT) based on the two thresholds of 0.85 (Kline, 2016) or 0.90 (Gold et al., 2001). The value less than this threshold indicates discriminant validity. Also, we also assess HTMT<sub>inference</sub>, where a confidence interval (CI) having the value of <1 shows discriminant validity. In this paper, as shown in Table 5, when both thresholds are considered, none of the values in the matrix is greater or equal to any of the two benchmarks. Also, the highest upper limit confidence interval value is <1 and therefore, discriminant validity is achieved.

Heterotrait-Monotrait (HTMT) Ratio

Tieterotrant-	111011011	111 (1111	vii j itu	110								
Constructs	ECC	ECR	FCM	MPR	MWH	PGA	PNS	PSG	PTM	RHG	RPG	RRI
ECC												
ECR	0.561											
FCM	0.158	0.286										
MPR	0.102	0.244	0.323									
MWH	0.191	0.210	0.459	0.450								
PGA	0.130	0.125	0.289	0.485	0.442							
PNS	0.233	0.275	0.412	0.260	0.279	0.220						
PSG	0.153	0.184	0.232	0.421	0.319	0.625	0.242					
PTM	0.083	0.137	0.461	0.385	0.576	0.332	0.278	0.218				
RHG	0.075	0.101	0.321	0.468	0.492	0.770	0.175	0.615	0.232			
RPG	0.237	0.222	0.298	0.530	0.260	0.446	0.222	0.461	0.193	0.573		
RRI	0.101	0.118	0.383	0.465	0.434	0.752	0.208	0.587	0.288	0.838	0.546	

## 7.4 Assessment of the Formative Hierarchical Component Model

Outer weights in formative measurement models was analysed for their relevance by first checking if the collinearity is not at acute level (Hair et al., 2016). Consequently, collinearity issues for the second-order (bonding and bridging) are determined. As presented in the Table 6, two arrays of constructs were checked for collinearity in the inner model, i.e. PNS, FCM, PTM, MWH and MPR as predictors of bonding social capital and PGA, PSG, RRI, RHG and RPG as predictors bridging social capital. The variance inflation factor (VIF) values for each of the constructs are less than the cut-off value of <5 (Hair et al., 2016), indicating that these constructs are distinct and are measuring different aspects of social capital.

**Table 6**Collinearity Assessment

Constructs	Bonding	Bridging
Constructs		Bridging
PNS	1.143	
FCM	1.306	
PTM	1.421	
MWH	1.494	
MPR	1.227	
PGA		2.176
PSG		1.577
RRI		2.657
RHG		2.876
RPG		1.415

The suitability of the higher-order constructs was evaluated on the basis of their conceptual properties. Since this study used formative higher-order components, the internal consistency reliability and convergent and discriminant validity assessment are not necessary because the items for formative constructs need not to be highly correlated (Henseler et al., 2009).

**Table 7**Path Coefficient/Weight Assessment

					Confidence Inte	rval
	Std. (Beta)	Std. (Error)	T-Values	P-Values	5.0%	95.0%
PNS → Bonding	0.161	0.021	7.557**	0.000	0.129	0.199
$FCM \rightarrow Bonding$	0.262	0.022	11.848**	0.000	0.226	0.298
MPR → Bonding	0.319	0.025	12.815**	0.000	0.282	0.365
MWH → Bonding	0.388	0.022	18.026**	0.000	0.356	0.430
PTM → Bonding	0.311	0.021	14.710**	0.000	0.278	0.348
PGA → Bridging	0.230	0.009	27.002**	0.000	0.215	0.243
PSG → Bridging	0.216	0.012	17.478**	0.000	0.196	0.237
RRI → Bridging	0.302	0.012	24.621**	0.000	0.284	0.323
RHG → Bridging	0.312	0.011	29.394**	0.000	0.296	0.330
RPG → Bridging	0.167	0.011	15.348**	0.000	0.149	0.186

Note: \*\*Significant at 0.01 (1-tailed)

Following Becker et al. (2012), the evaluation of the second-order constructs was performed from the link between second-order and first-order constructs. Table 7 shows the formative second order construct assessment. The bootstrapping results using sub-samples of 5000 cases indicate the weights and path

coefficients for each of the formative second order constructs. The results show that PNS, FCM, PTM, MWH and MPR & PGA, PSG, RRI, RHG and RPG are significantly related to bonding and bridging respectively.

## 7.5 Testing of Direct Effect

As depicted in Fig. 3 and Table 8, we assess the direct effects of bonding and bridging on the ECR and ECC. We have found significant positive relationship between bonding and ECR ( $\beta$  = 0.206, t=4.048, p=0.000 and CI= 0.121, 0.293), between bonding and ECC ( $\beta$  = 0.134, t=2.029, p=0.021 and CI= 0.024, 0.244), as such, H1 and H3 were supported. But relationship between bridging and ECR & ECC {( $\beta$  = 0.053, t=1.106, p=0.135 and CI= -0.135, 0.023) ( $\beta$  = 0.042, t=0.652, p=0.257 and CI= -0.064, 0.148) respectively} were not significant, and H2 and H4 were not supported. We also found significant positive relationship between ECC on ECR ( $\beta$  = 0.450, t=10.171, p=0.000 and CI= 0.377, 0.524) therefore, H5 was supported. Overall, this study tested five direct relationships and found three significant while two were not significant.

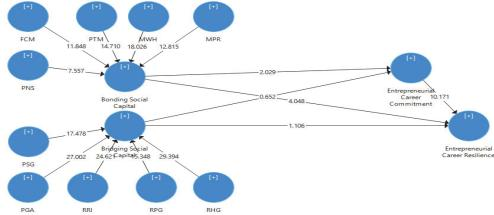


Fig. 3. Structural Model

**Table 8**Structural Model Assessment (Direct Effect)

					Confidence	e Intervals	_
Relationships	Std Beta	Std Error	t-values	p-values	5.0%	95.0%	Decisions
Bonding→ ECC	0.134	0.066	2.029*	0.021	0.024	0.244	Supported
Bonding→ ECR	0.206	0.051	4.048**	0.000	0.121	0.293	Supported
Bridging→ ECC	0.042	0.065	0.652	0.257	-0.064	0.148	Not Supported
Bridging→ ECR	-0.053	0.048	1.106	0.135	-0.135	0.023	Not Supported
ECC →ECR	0.450	0.044	10.171**	0.000	0.377	0.524	Supported

Note: \*\*Significant at 0.01 (1-tailed), \*Significant at 0.05 (1-tailed)

# 7.6 Testing Indirect Effect

**Table 9**Result of Mediation Effect (Hypotheses testing)

					Confidence	e Intervals	
Relationships	Std Beta	Std Error	t-values	p-values	5.0%	95.0%	Decisions
Bonding $\rightarrow$ ECC $\rightarrow$ ECR	0.060	0.030	2.014*	0.022	0.012	0.110	Supported
Bridging $\rightarrow$ ECC $\rightarrow$ ECR	0.019	0.029	0.648	0.259	-0.028	0.066	Not Supported

Note: \*\*Significant at 0.01. \*Significant at 0.05

This paper used bootstrapping procedure in Smart-PLS (Hair et al., 2016) to test for mediation. A mediation effect is considered statistically significant when p-value is less than 0.05 or if confidence intervals do not contain zero value. The results in Table 9 show the mediating ability of ECC in the relationship between bonding and ECR but not between bridging and ECR and therefore hypotheses H6 was accepted, but and H7 was not accepted.

### 7.7 Assessment of Structural Model

To assess the outer model, we have examined the explanatory and predictive power. The former is determined using two criteria, coefficient of determination ( $R^2$ ) and effect size ( $f^2$ ). The latter is also determined using two criteria, path coefficient ( $\beta$ ) and predictive relevance ( $Q^2$ ). From the results, the bonding and bridging explained 22.2% of total variance in ECC. While bonding, bridging and ECC explained 36.4% of total variance in ECR. For the effect size ( $f^2$ ), as seen in Table 10, the ECC contributes 0.466 to  $R^2$  when predicting ECR. But, when prediction ECC, bonding contributes more to  $R^2$  (0.313) than bridging (0.101). Finally,  $Q^2$  was assessed using blindfolding procedure in PLS-SEM.  $Q^2$  values >0 means that the predictor variable possesses the predictive relevance for the criterion variable (Hair et al., 2011). The  $Q^2$  values of endogenous variables signify that the research model has good predictive relevance (see Table 11).

**Table 10** Effect Size (f<sup>2</sup>)

Relationships	f-squared	Effect size
Bonding $\rightarrow$ ECC	0.313	Medium
Bonding $\rightarrow$ ECR	0.341	Medium
$Bridging \rightarrow ECC$	0.101	Small
$Bridging \rightarrow ECR$	0.103	Small
$ECC \rightarrow ECR$	0.466	Large

**Table 11**Predictive Capability of the Model (Construct Cross-Validated Redundancy)

	SSO	SSE	O <sup>2</sup> (=1-SSE/SSO)
ECC	1,560,000	1,533.677	0.017
ECR	2.340.000	2.066.793	0.117

#### 8. Discussions

Although, there are many studies that relate the constructs of this study in various ways, there are still gaps that remain unexplored. This paper explored the link of these constructs in the context of entrepreneurship in the northern region of Nigeria. As presented above, results provide support for the prepositions that bonding is positively related to both ECR and ECC, but bridging has no impact on both the ECR and ECC. The paper also found that ECC indirectly play a role in the relationships of bonding and ECR, but bridging-ECR nexus was not mediated by ECC. The findings corroborate and adds to previous research in a number of ways. To the best of our knowledge, we found no prior research that combined, measured and empirically tested the relationships among these variables in the entrepreneurial context and in a developing country. As such, this is the significant effort to pool these variables into a single framework and assess their connectedness. First, the paper has found bonding social capital to be a significant predictor of ECR as well as ECC. This finding suggests that entrepreneurs who amass relationship with their close contact can benefit more by getting the required resources and consequently become committed and resilient. In the case of resilience, so many studies (e.g. Bernier & Meinzen-Dick, 2014; Goulden et al., 2013) have argued in favour of the finding of this current study and according to (Aldrich & Meyer, 2015) bonding social capital is the most readily available resources an individual can acquire in building resilience. Further, in the case of commitment, the findings of this paper corroborate with the previous findings (e.g. Aküzüm & Tan, 2014; Brien et al., 2015). Bridging social capital on the other hand predicts neither ECR nor ECC and this is quiet at odd with the literature. One of the possible reasons could be the respondents' nature of smallness and/or newness. Most of the entrepreneurs in the region are new and small business owners with very small investment. Second, the result provided clear evidence that resilience often depends on how highly committed these entrepreneurs are. The more they are committed, the more they absorb shocks and bounce back. This paper is among the first to explore the relationship between ECC and ECR. Scholars found positive relationship between resilience and commitment (Lee & Cha, 2015) but, this study found positive relationship between ECC and ECR (in reverse way). Some of the very few researchers that documented the relationship between these variable (e.g.

Negru-Subtirica et al., 2015; Salisu et al., 2017; Tiet et al., 2010; Yang & Danes, 2015) and therefore this paper corroborates with their findings. Finally, the main theoretical implication of this paper is to show how commitment of these entrepreneurs could mediate the relationships of social capital and career resilience. The finding suggested that the relationship between bonding and ECR was mediated by ECC, but it did not mediate the relationship between bridging and ECR. This paper therefore argued that although bonding predicted ECR, it can also influence the ECR through ECC. In other words, because these entrepreneurs have immediate contacts which guide them to important resources, that is why they are committed and consequently led them to be resilient.

#### 9. Limitations and Future Directions

This paper has a number of limitations which other studies can tackle. The nature of this study is cross-sectional and hence no causal conclusions can be drawn from the results. Future research should adopt a longitudinal research design. In this paper, no demographic variable was used and hence, we were could not identify their effects in the model. Therefore, future study may consider incorporating them to predict ECS. We also discover that ECC explained ECR and although there were few studies that relate these constructs clockwise, there is a need for more studies on how they are related.

#### 10. Conclusion

This paper shed light into career resilience in the entrepreneurial context and the significance of social capital and ECC. In general, the paper presented seven relationships, five direct and two mediations. Three direct hypotheses were supported, but two were not supported. In addition, one mediation hypothesis was supported and one was not. However, this paper can only deliver limited understanding outside the context in which the data were collected. It is one of rare pieces of studies on predictors of resilience in the context of entrepreneurship. But the context of our sample means that more studies of this nature could be definitely required in other countries. These may shape entrepreneurial career development through different nationalities. For its significance, and to broaden the findings presented in this paper, career resilience of entrepreneurs requires more investigation most especially in developing countries.

#### References

- Abiola, T., & Udofia, O. (2011). Psychometric assessment of the Wagnild and Young's resilience scale in Kano, Nigeria. *BMC Research Notes*, 4(509), 1–5.
- Aküzüm, C., & Tan, Ç. (2014). Social Capital and Job Satisfaction as the Predictor of the Organizational Commitment. *International Journal of Social Science & Education*, 4(3), 729–742.
- Aldrich, D. P. (2012). *Building Resilience: Social Capital in Post-Disaster Recovery*. University of Chicago Press. Aldrich, D. P. (2017). The Importance of Social Capital in Building Community Resilience. In W. Yan & W. Galloway (Eds.), *Rethinking Resilience, Adaptation and Transformation in a Time of Change* (pp. 357–364). Springer International Publishing AG. https://doi.org/10.1007/978-3-319-50171-0
- Aldrich, D. P., & Meyer, M. A. (2015). Social Capital and Community Resilience. *American Behavioral Scientist*, 59(2), 254–269. https://doi.org/10.1177/0002764214550299
- Amorós, J., & Bosma, N. (2014). Global Entrepreneurship Monitor: 2013 Global Report; Fifteen Years of Assessing Entrepreneurship Across the Globe.
- Anthias, F. (2007). Ethnic ties: Social capital and the question of mobilisability. *Sociological Review*, *55*(4), 788–805. https://doi.org/10.1111/j.1467-954X.2007.00752.x
- Archuleta, A. J. (2015). Gender Differences in Social Acculturation and Social Capital in Determining Marital and Parental Role Expectations Among People of Mexican Descent. *Journal of Human Behavior in the Social Environment*, 25(6), 697–712.
- Ayala, J. C., & Manzano, G. (2014). The resilience of the entrepreneur. Influence on the success of the business. A longitudinal analysis. *Journal of Economic Psychology*, 42, 126–135.
- Bartolini, S., & Sarracino, F. (2014). Happy for how long? How social capital and economic growth relate to happiness over time. *Ecological Economics*, 108, 242–256.
- Becker, J. M., Klein, K., & Wetzels, M. (2012). Hierarchical Latent Variable Models in PLS-SEM: Guidelines for Using Reflective-Formative Type Models. *Long Range Planning*, 45(5–6), 359–394.
- Beekman, G., Heide, M. Van Der, Heijman, W. J. M., & Schouten, A. H. (2009). Social capital and resilience in

- rural areas: responses to change (No. 48). The Netherlands. Retrieved from http://edepot.wur.nl/14096
- Bernier, Q., & Meinzen-Dick, R. (2014). Resilience and social capital. In *Building Resilience for Food & Nutrition Security*. Washington DC: International Food Policy Research Institute.
- Bhamra, R., Dani, S., & Burnard, K. (2011). Resilience: the concept, a literature review and future directions. *International Journal of Production Research*, 49(18), 5375–5393.
- Bozionelos, N. (2008). Intra-organizational network resources: how they relate to career success and organizational commitment. *Personnel Review*, *37*(3), 249–263.
- Brien, A., Thomas, N., & Hussein, A. S. (2015). Turnover Intention and Commitment as Part of Organizational Social Capital in the Hotel Industry. *Journal of Human Resources in Hospitality and Tourism*, 14(4), 357–381.
- Bullough, A., & Renko, M. (2013). Entrepreneurial resilience during challenging times. *Business Horizons*, 56(3), 343–350.
- Campbell-Sills, L., & Stein, M. (2007). Psychometric analysis and refinement of the connor–davidson resilience scale (CD-RISC): Validation of a 10-item measure of resilience. *Journal of Traumatic Stress*, 20(6), 1019–1028.
- Chen, M.-H., Chang, Y.-Y., & Lee, C.-Y. (2015). Creative entrepreneurs' guanxi networks and success: Information and resource. *Journal of Business Research*, 68(4), 900–905.
- Chen, X., Stanton, B., Gong, J., Fang, X., & Li, X. (2009). Personal Social Capital Scale: An instrument for health and behavioral research. *Health Education Research*, 24(2), 306–317.
- Cheshire, L., Esparcia, J., & Shucksmith, M. (2015). Community resilience, social capital and territorial governance. *Ager*, 4(18), 7–38.
- Chiesi, A. M. (2014). Interpersonal networking and business resilience: How immigrants in small business face the crisis in Italy. *European Sociological Review*, 30(4), 457–469.
- Chin, W. W. (2010). How to Write Up and Report PLS Analyses. In Handbook of Partial Least Squares.
- Connor, K., & Davidson, J. (2003). Development of a new resilience scale: The Connor-Davidson resilience scale (CD-RISC). *Depression and Anxiety*, 18, 76–82.
- Cooper, C. L., Flint-Taylor, J., & Pearn, M. (2013). *Building Resilience for Success: A Resource for Managers and Organizations* (1st editio). Palgrave Macmillan, UK.
- Cooper, J. T., Stanley, L. J., Klein, H. J., & Tenhiälä, A. (2014). Profiles of commitment in standard and fixed-term employment arrangements: Implications for work outcomes. *European Journal of Work and Organizational Psychology*, 25(1), 149–165.
- Cooper, N., Estes, C. A., & Allen, L. (2004). Bouncing back- How to develop resiliency through outcome-based recreation programs. *Parks & Recreation*, *39*(4), 9–35.
- Duchek, S. (2018). Entrepreneurial resilience: a biographical analysis of successful entrepreneurs. *International Entrepreneurship and Management Journal*, *14*(2), 429–455.
- Durkheim, E. (1951). Suicide: A study in sociology (JA Spaulding & Spaulding & Simpson, trans.). Glencoe, IL: Free Press. (Original Work Published 1897).
- Esmeili, M. R., Vahdati, H., & Amraei, M. (2014). Investigating the effect of work life quality and social capital on the organizational commitment. *Management Science Letters*, *4*, 1741–1750.
- Evald, M. R., Klyver, K., & Christensen, P. R. (2011). The effect of human capital, social capital, and perceptual values on nascent entrepreneurs' export intentions. *Journal of International Entrepreneurship*, 9(1), 1–19.
- Fornell, C., & Larcker, D. F. (1981). Structural Equation Models with Unobservable Variables and Measurement Error: Algebra and Statistics. *Journal of Marketing Research*, 18(3), 382.
- Gold, A. H., Malhotra, A., & Segars, A. H. (2001). Knowledge management: An organizational capabilities perspective. *Journal of Management Information Systems*, *18*(1), 185–214.
- Goulden, M. C., Adger, W. N., Allison, E. H., & Conway, D. (2013). Limits to Resilience from Livelihood Diversification and Social Capital in Lake Social–Ecological Systems. *Annals of the Association of American Geographers*, 103(4), 906–924.
- Graeff, P., & Svendsen, G. T. (2013). Trust and corruption: The influence of positive and negative social capital on the economic development in the European Union. *Quality & Quantity*, 47(5), 2829–2846.
- Granovetter, M. (1985). Economic Action and Social Structure: The Problem of Embeddedness. *American Journal of Sociology*, *91*(3), 481–510.
- Hair, J. F., Ringle, C. M., & Sarstedt, M. (2011). PLS-SEM: Indeed a Silver Bullet. *The Journal of Marketing Theory and Practice*, 19(2), 139–152. https://doi.org/10.2753/MTP1069-6679190202
- Hair, J. F., Ringle, C. M., & Sarstedt, M. (2012). Editorial Partial Least Squares: The Better Approach to Structural Equation Modeling? *Long Range Planning*, 45(5–6), 312–319.
- Hair, J. F., Sarstedt, M., Hopkins, L., & Kuppelwieser, V. G. (2014). Partial least squares structural equation

- modeling (PLS-SEM): An emerging tool in business. European Business Review, 26(2), 106–121.
- Hair, J., Hult, G., Ringle, C., & Sarstedt, M. (2016). A primer on partial least squares structural equation modeling.
   Hampton, K. N. (2011). Comparing Bonding and Bridging Ties for Democratic Engagement. Information, Communication & Society, 14(4), 510–528.
- Hasan, Z. (2016). Culture as a mediator between resilience, empathy and commitment. *International Journal of Innovative Research and Development*, *5*(2), 98–105.
- Hawkins, R. L., & Maurer, K. (2010). Bonding, bridging and linking: How social capital operated in New Orleans following Hurricane Katrina. *British Journal of Social Work*, 40(6), 1777–1793.
- Henseler, J., Ringle, C. M., & Sinkovics, R. R. (2009). The use of Partial Least Squares Path Modeling in International Marketing. *Advances in International Marketing*, 20(2009), 277–319.
- Hussels, S., Koryak, O., Reinmoeller, P., & Tobias, J. (2014). Weathering the storms: Unpacking Entrepreneurs' Resilience Using Repertory Grid Technique. In *Academy of Management Proceedings* (Vol. 2014, No. 1, p. 17642). Briarcliff Manor, NY 10510: Academy of Management.
- Imran, M., Aziz, A., Hamid, S., Shabbir, M., Salman, R., & Jian, Z. (2018a). The mediating role of total quality management between entrepreneurial orientation and SMEs export performance. *Management Science Letters*, 8(6), 519-532.
- Imran, M., Hamid, S., & Aziz, A. (2018b). The influence of TQM on export performance of SMEs: Empirical evidence from manufacturing sector in Pakistan using PLS-SEM. *Management Science Letters*, 8(5), 483-496.
- Jaaron, A. A. M., & Backhouse, C. J. (2014). Service organisations resilience through the application of the vanguard method of systems thinking: a case study approach. *International Journal of Production Research*, 52(7), 2026–2041.
- Jian, Z. Q., & Zhou, Y. L. (2015). Corporate social capital, market orientation, organizational learning and service innovation performance: An empirical survey in the pearl river delta of China. *Journal of Industrial Engineering and Management*, 8(2), 303–321.
- Jokštaitė, K., & Pociūtė, B. (2014). Students' Occupational Commitment: Relationship with the Satisfaction of Occupational Choice, Career Aspirations and Career. *Psichologija*, 49, 60–80.
- Jun, H., & Ha, S. (2015). Social capital and assimilation of migrant workers and foreign wives in South Korea: The case of Wongok community, 47, 126–135.
- Kawachi, I., Subramanian, S., & Kim, D. (2008). Social capital and health. *Social Capital and Health*, 1–26. https://doi.org/10.1007/978-0-387-71311-3
- Kivijarvi, A. (2015). Fragility of leisure ties between ethnic minority and majority youth an empirical case from Finland. *Leisure Studies*, *34*(2), 150–165.
- Klein, H. J., Cooper, J. T., Molloy, J. C., & Swanson, J. a. (2014). The assessment of commitment: advantages of a unidimensional, target-free approach. *The Journal of Applied Psychology*, 99(2), 222–238.
- Klein, H. J., Molloy, J. C., & Brinsfield, C. T. (2012). Reconceptualizing workplace commitment to redress a stretched construct: Revisiting assumptions and removing confounds. *Academy of Management Review*, *37*(1), 130–151.
- Kline, R. B. (2016). *Principles and practices of structural equation modelling*. New York, NY: The Guilford Press. Kordnaeij, A., & Ebrahimi, M. (2015). Investigating the role of entrepreneurship governmental groups on macroeconomic strategies. *Uncertain Supply Chain Management*, 3(2), 111-116.
- Lee, E., & Cha, P. (2015). Effects of work environment and resilience on job satisfaction and organisational commitment of social workers in juvenile reformatory schools. *Indian Journal of Science and Technology*, 8(1), 360–366.
- Linnenluecke, M. K. (2017). Resilience in business and management research: A review of influential publications and a research agenda. *International Journal of Management Reviews*, 19(1), 4–30.
- Matsushima, M., & Matsunaga, Y. (2015). Social Capital and Subjective Well-Being in Japan. *Voluntas*, 26(4), 1016–1045.
- McCormick, C. (2000). A study of the job attitudes (Job satisfaction, organizational commitment, and career commitment) and career adaptability of the members of the library and information science profession. George Mason University.
- Meiseberg, B. (2015). Social capital and start-up performance: The role of customer capital. *Interfirm Networks*, 125–148. https://doi.org/10.1007/978-3-319-10184-2
- Meyer, J. P., Stanley, L. J., & Vandenberg, R. J. (2013). A person-centered approach to the study of commitment. *Human Resource Management Review*, 23(2), 190–202.
- Nangoli, S., Ahimbisibwe, A., Namagembe, S., & Bashir, H. (2013). Social networks: a strategy for enhancing project-stakeholder commitment. *Journal of Strategy and Management*, 6(4), 399–410.

- Negru-Subtirica, O., Pop, E. I., & Crocetti, E. (2015). Developmental trajectories and reciprocal associations between career adaptability and vocational identity: A three-wave longitudinal study with adolescents. *Journal of Vocational Behavior*, 88, 131–142.
- Neves, B. B., & Fonseca, J. R. S. (2015). Latent class models in action: Bridging social capital & internet usage. *Social Science Research*, *50*, 15–30.
- Pal, R., Torstensson, H., & Mattila, H. (2014). Antecedents of organizational resilience in economic crises An empirical study of Swedish textile and clothing SMEs. *International Journal of Production Economics*, 147, 410–428.
- Podsakoff, P. M., MacKenzie, S. B., & Podsakoff, N. P. (2012). Sources of Method Bias in Social Science Research and Recommendations on How to Control It. *Annual Review of Psychology*, 63(1), 539–569.
- Putnam, R. D. (1993). The Prosperous Community: Social Capital and Public Life. *The American Prospect*, 13(4), 35–42.
- Putnam, R. D. (2000). *Bowling alone. The collapse and revival of American community*. Simon and Schuster Paperbacks New York.
- Rabiul, I. M. (2015). Social capital and cyclones: how households' social networks contribute to disaster resilience and recovery in Bangladesh. Macquarie University Sydney, Australia.
- Raineri, N., & Paillé, P. (2016). Linking Corporate Policy and Supervisory Support with Environmental Citizenship Behaviors: The Role of Employee Environmental Beliefs and Commitment. *Journal of Business Ethics*, 137(1), 129–148.
- Reeskens, T., & van Oorschot, W. (2013). European feelings of deprivation amidst the financial crisis: Effects of welfare state effort and informal social relations. *Acta Sociologica*, *57*(3), 191–206.
- Robison, L., & Ritchie, B. (2016). *Relationship economics: The social capital paradigm and its application to business, politics and other transactions.* Routledge, London.
- Salisu, I., Hashim, N., Ismail, K., & Isa, F. M. (2017). Mediating Effect of Entrepreneurial Career Resilience between Entrepreneurial Career Commitment and Entrepreneurial Career Success. *International Journal of Economic Research*, 14(19), 231–251.
- Sekaran, U. (n.d.). Bougie. (2013), Research Methods for Business. United Kingdom, Wiley.
- Solinger, O. N., Hofmans, J., & van Olffen, W. (2015). The dynamic microstructure of organizational commitment. *Journal of Occupational and Organizational Psychology*, 88(4), 773–796.
- Sørensen, J. F. L. (2016). Rural–Urban Differences in Bonding and Bridging Social Capital. *Regional Studies*, 50(3), 391–410.
- Tang, J. (2008). Environmental munificence for entrepreneurs: entrepreneurial alertness and commitment. *International Journal of Entrepreneurial Behaviour & Research*, 14(3), 128–151.
- Tiet, Q., Huizinga, D., & Byrnes, H. (2010). Predictors of resilience among inner city youths. *Journal of Child and Family Studies*, 19(3), 360–378.
- Torres, A., & Marshall, M. (2015). Does Social Capital Explain Small Business Resilience? A Panel Data Analysis Post-Katrina. 2015 Agricultural & Applied Economics Association and Western Agricultural Economics Association Joint Annual Meeting, San Francisco. Retrieved from
- Van Deth, J. W. (2003). Measuring social capital: Orthodoxies and continuing controversies. *International Journal of Social Research Methodology*, 6(1), 79–92.
- Van Gils, A. (2005). Management and governance in Dutch SMEs. *European Management Journal*, 23(5), 583–589.
- Weichselgartner, J., & Kelman, I. (2015). Geographies of resilience: Challenges and opportunities of a descriptive concept. *Progress in Human Geography*, *39*(3), 249–267.
- Woolcock, M. (1998). Social capital and economic development: Toward a theoretical synthesis and policy framework. *Theory and Society*, 27(2), 151–208.
- Yang, Y., & Danes, S. M. (2015). Resiliency and resilience process of entrepreneurs in new venture creation. *Entrepreneurship Research Journal*, *5*(1), 1–30.



© 2019 by the authors; licensee Growing Science, Canada. This is an open access article distributed under the terms and conditions of the Creative Commons Attribution (CC-BY) license (http://creativecommons.org/licenses/by/4.0/).