Management Science Letters 5 (2015) 29-38

Contents lists available at GrowingScience

Management Science Letters

homepage: www.GrowingScience.com/msl

Reliability measures of a computer system with priority to PM over the H/W repair activities subject to MOT and MRT

Ashish Kumar^{a*} and S.C. Malik^b

^a Department of Mathematics,	Manipal University Jaipur, Jaipur-303007, India
^b Department of Statistics, M.D.	. University, Rohtak-124001, Haryana, India
CHRONICLE	ABSTRACT

This paper concentrates on the evaluation of reliability measures of a computer system of twoidentical units having independent failure of h/w and s/w components. Initially one unit is operative and the other is kept as spare in cold standby. There is a single server visiting the system immediately whenever needed. The server conducts preventive maintenance of the unit after a maximum operation time. If server is unable to repair the h/w components in maximum repair time, then components in the unit are replaced immediately by new one. However, only replacement of the s/w components has been made at their failure. The priority is given to the preventive maintenance over repair activities of the h/w. The time to failure of the components follows negative exponential distribution whereas the distribution of preventive maintenance, repair and replacement time are taken as arbitrary. The expressions for some important reliability measures of system effectiveness have been derived using semi-Markov process and regenerative point technique. The graphical behavior of the results has also been shown for a particular case.

© 2015 Growing Science Ltd. All rights reserved.

1. Introduction

Article history:

Available online

Keywords:

Times

December 16 2014

Computer System

Reliability Measures

Preventive Maintenance Maximum Operation and Repair

Priority and Replacement

Received September 18, 2014

Accepted 15 December 2014

Over the past few decades, the demand of reliable h/w and s/w components has increased manifolds due to their applications in every sphere of life, particularly in industrial management. Therefore, importance of reliable computer systems has been desired for the successful operation and to protect the integrity of stored information. The failure of computer system causes organizations several hours or days of downtime. Therefore, a major challenge to the industrialists is to provide a high reliability computer system for the customers. For this purpose, they are exploring new techniques for the improvement of reliability of their products. In spite of these efforts, a little work has been carried out for the reliability modeling of computer systems. In addition, most of the research work carried out so far in the subject of s/w and h/w reliability has been limited to the consideration of either h/w subsystem alone or s/w subsystem alone. However, there are many complex systems in which h/w and s/w

© 2015 Growing Science Ltd. All rights reserved. doi: 10.5267/j.ms1.2014.12.010

^{*}Corresponding author. E-mail addresses: <u>ashishbarak2020@gmail.com</u> (A. Kumar)

components work together to provide computer functionality. Friedman et al. (1992) and Welke et al. (1995) tried to develop a combined reliability model for the whole system in which hardware and software components work together. Lai et al. (2002) proposed a model for availability analysis of distributed hardware/software systems. Recently, many researchers such as Malik and Anand (2010), Kumar and Malik (2011), Malik et al. (2009) and Malik (2013) studied reliability models of a computer system with different repair policies. Barak and Barak (2013) discussed a reliability model of a cloud under the concept of maximum operation and repair times.

Further, it is a common knowledge that the continued operation and ageing of operating systems gradually reduce their performance, reliability and safety. Moreover, a breakdown of such systems is costly, dangerous and may create confusion in our society. It is, therefore, of great importance to maintain the reliability up to a certain level of such systems with high reliability. It is also proved that preventive maintenance can slow the deterioration process of a repairable system and restore the system in a younger age or state. Thus, the method of preventive maintenance can be used to improve the reliability and profit of system. The concept of preventive maintenance has been used by Malik and Nandal (2010) while analyzing a redundant system with maximum operation time. Kumar et al. (2012) and Malik and Kumar (2012) proposed a reliability model for computer system introducing the concept of preventive maintenance of the unit after a maximum operation time and repair time. Further, the reliability of a system can be enhanced by making replacement of the components by new one in case repair time is too long i.e., if it extends to a pre-specific time. Singh and Agrafiotis (1995) analyzed stochastically a two-unit cold standby system subject to maximum operation and repair time. Kumar and Malik (2012) developed a reliability model for a computer system with priority to s/w replacement over h/w replacement under the assumption of maximum operation time. Sureria et al. (2012) established a reliability model of a computer system with priority to s/w replacement over h/w repair under the assumptions of independent h/w and s/w failures. Anand and Malik (2012) suggested a reliability model of a computer system with arbitrary distributions for h/w and s/w replacement time.

Keeping in view of the above facts and to fill up the gap, a stochastic model for computer system of two-identical units having independent failure of h/w and s/w components has been designed. Initially one unit is operative and other is kept as spare in cold standby. There is a single server who visits the system immediately whenever needed. The server conducts PM of the unit after a maximum operation time. If the server is unable to repair the h/w components in the unit in maximum repair time then components are replaced immediately by new one. However, only replacement of the s/w components has been made at their failure. The priority is given to the preventive maintenance over repair activities of the h/w. The time to failure of the components follows negative exponential distribution whereas the distribution of preventive maintenance, repair and replacement time are taken as arbitrary. The expressions for some important reliability measures of system effectiveness such as mean time to system failure (MTSF), availability, busy period of the server due to PM, busy period of the server due to h/w repair, busy period of the server due to h/w replacement, busy period of the server due to s/w replacement, expected number of h/w replacements, expected number of s/w replacements, expected number of visits of the server and profit function are obtained using semi-Markov and regenerative point technique. The graphical behavior of MTSF, availability and profit function has also been observed for a particular case.

2. Notations

Е	The set of regenerative states
NO	The unit is operative and in normal mode
Cs	The unit is in cold standby
a/b	Probability that the system has hardware / software failure
λ_1/λ_2	Constant hardware / software failure rate
α_0	Maximum constant rate of Operation Time

A. Kumar and S.C. Malilk / Management Science Letters 5 (2015)	31
Maximum constant rate of Repair Time,	
The unit is under preventive Maintenance/ under preventive maintenance	
continuously from previous state	
The unit is waiting for PM / waiting for preventive maintenance continuously	
from previous state	
The unit is failed due to hardware and is under repair / under repair continuously	у
from previous state	
The unit is failed due to h/w and is under replacement / under replacement	
continuously from previous state	
The unit is failed due to h/w and is waiting for repair/waiting for repair	
continuously from previous state	
The unit is failed due to the s/w and is under replacement/under replacement	ent
continuously from previous state	
The unit is failed due to the software and is waiting for replacement / waiting fo	r
replacement continuously from previous state	
pdf/cdf of replacement time of unit due to software	
pdf/cdf of repair time of the hardware	
pdf/cdf of replacement time of the hardware	
pdf/cdf of the time for PM of the unit	~
pdf/cdf of passage time from regenerative state i to a regenerative state j or to a failed state i without visiting any other regenerative state in (0, t)	d
failed state j without visiting any other regenerative state in (0, t] Probability density function/ Cumulative density function	
pdf/cdf of direct transition time from regenerative state i to a regenerative state j	or
to a failed state j visiting state k, r once in $(0, t]$	01
Probability that the system up initially in state $S_i \in E$ is up at time t without	
visiting to any regenerative state $S_1 \in E$ is up at time t without	
Probability that the server is busy in the state S_i upto time 't' without making an	w
transition to any other regenerative state or returning to the same state via one o	•
more non-regenerative states.	•
Contribution to mean sojourn time (μ_i) in state S _i when system transit directly to)
	-
state S _j so that $\mu_i = \sum_i m_{ij}$ and $m_{ij} = \int t dQ_{ij}(t) = -q_{ij}^*(0)$	
J	

β0 . Pm/PM

WPm/WPM

HFur/HFUR

HFurp/HFURP

HFwr / HFWR

SFurp/SFURP

SFwrp/SFWRP

h(t) / H(t)

g(t) / G(t)

m(t)/M(t)

f(t) / F(t)

pdf/cdf

 $\mu_i(t)$

W_i(t)

m_{ij}

 $q_{ij}(t)/Q_{ij}(t)$

 $q_{ij.kr}(t)/Q_{ij.kr}(t)$

Symbol for Laplace-Stieltjes convolution/Laplace convolution \mathbb{R}/\mathbb{C} ~/* Symbol for Laplace Steiltjes Transform (LST) / Laplace Transform (LT) $p_{ij} = Q_{ij}(\infty) = \int_0^\infty q_{ij}(t)dt$ as

3. Transition Probabilities and Mean Sojourn Times

Simple probabilistic considerations yield the following expressions for the non-zero elements

$$p_{01} = \frac{\alpha_0}{A}, p_{02} = \frac{a\lambda_1}{A}, p_{03} = \frac{b\lambda_2}{A}, p_{10} = f^*(A), p_{16} = \frac{a\lambda_1}{A} [1 - f^*(A)] = p_{12.6}, p_{18} = \frac{b\lambda_2}{A} [1 - f^*(A)] = p_{13.8}, p_{1.13} = \frac{\alpha_0}{A} [1 - f^*(A)] = p_{11.13}, p_{20} = g^*(B), p_{24} = \frac{\beta_0}{B} [1 - g^*(B)], p_{25} = \frac{\alpha_0}{B} [1 - g^*(B)], p_{25} = \frac{\alpha_0}{B} [1 - g^*(B)], p_{2.11} = \frac{b\lambda_2}{B} [1 - g^*(B)], p_{2.12} = \frac{a\lambda_1}{B} [1 - g^*(B)], p_{30} = h^*(A), p_{37} = \frac{a\lambda_1}{A} [1 - h^*(A)] = p_{32.7}, p_{39} = \frac{\alpha_0}{A} [1 - h^*(A)] = p_{3,1.9}, p_{40} = m^*(A), p_{3,10} = \frac{b\lambda_2}{A} [1 - h^*(A)] = p_{33.10}, p_{52} = f^*(0),$$
(2)

(1)

$$p_{4.16} = \frac{\alpha_0}{A} [1 - m^*(A)], p_{16,4} = f^*(0), p_{72} = h^*(0), p_{83} = f^*(0), p_{93} = f^*(0), p_{10.3} = h^*(0), p_{11.3} = g^*(\beta_0), p_{11.14} = 1 - g^*(\beta_0), p_{4,17} = \frac{b\lambda_2}{A} [1 - m^*(A)] = p_{43.17}, p_{12.2} = g^*(\beta_0), p_{12.15} = 1 - g^*(\beta_0), p_{13.1} = f^*(0), p_{14.3} = m^*(0), p_{4.18} = \frac{a\lambda_1}{A} [1 - m^*(A)] = p_{42.18}, p_{15.2} = m^*(0), p_{17.3} = m^*(0), p_{18.2} = m^*(0), p_{23.11} = \frac{b\lambda_2}{B} [1 - g^*(B)] [g^*(\beta_0)], p_{23.11,14} = \frac{b\lambda_2}{B} [1 - g^*(B)] [1 - g^*(\beta_0)], p_{22.12} = \frac{a\lambda_1}{B} [1 - g^*(B)] g^*(\beta_0), p_{22.12,15} = \frac{a\lambda_1}{B} [1 - g^*(B)] [1 - g^*(\beta_0)],$$

where $A = a\lambda_1 + b\lambda_2 + \alpha_0$ and $B = a\lambda_1 + b\lambda_2 + \alpha_0 + \beta_0$.

It can be easily verified that

 $\begin{array}{l} p_{01} + p_{02} + p_{03} = p_{10} + p_{16} + p_{18} + p_{1.13} = p_{20} + p_{24} + p_{25} + p_{2,11} + p_{2.12} \\ = p_{30} + p_{37} + p_{39} + p_{3,10} = p_{40} + p_{4.16} + p_{4.17} + p_{4.18} = p_{52} = p_{72} = p_{83} = p_{91} = p_{10.3} = p_{11.3} + p_{11.14} = p_{12.2} + \\ p_{12.15} = p_{13.1} = p_{14.1} = p_{15.2} = p_{16.4} = p_{17.3} = p_{18.2} = p_{10} + p_{1.6} + p_{11.13} + p_{13.8} = p_{20} + p_{24} + p_{25} + p_{23,11} \\ + p_{23.11,14} + p_{22,12} + p_{22.12,15} = p_{30} + p_{31.9} + p_{32.7} + p_{33.10} = p_{40} + p_{4.16} + p_{42.18} + p_{43.17} = 1. \end{array}$

The mean sojourn times (μ_i) is the state S_i are

$$\mu_{0} = \frac{1}{A} \ \mu_{1} = \frac{1}{A + \alpha}, \ \mu_{2} = \frac{1}{\theta + B}, \ \mu_{3} = \frac{1}{A + \beta}, \ \mu_{4} = \frac{1}{A + \gamma},$$

$$\mu_{4} = \frac{A\gamma^{2} + (a\lambda_{1} + b\lambda_{2})\gamma^{2} + \gamma\alpha_{0}A - (a\lambda_{1} + b\lambda_{2})(A + \gamma)^{2}}{A\gamma(\gamma + A)^{2}}, \ \mu_{3} = \frac{1}{\beta}, \ \mu_{1} = \frac{1}{\alpha}, \ \mu_{5} = \frac{1}{\alpha}, \ \mu_{16} = \frac{1}{\alpha}$$

$$(\theta + B)^{3}(\theta + \beta_{0})^{3} + (a\lambda_{1} + b\lambda_{2})B^{2}\{\theta(\theta + B)B + \theta(\theta + B)(\theta + \beta_{0}) - \theta\beta_{0}(\theta + \beta_{0})\} + (a\lambda_{1} + b\lambda_{2})(\theta + B)}$$

$$\{(B)^{3}(\theta + \beta_{0})^{3} + (B)^{3}(\theta + \beta_{0})^{3} + (B)^{3} + (\theta + \beta_{0}) - \theta(\theta + B)(\theta + \beta_{0})\} - \alpha_{0}(\theta + B)^{2}(\theta + \beta_{0})^{3}B + \theta\alpha_{0}B$$

$$\mu_{2}' = \frac{(\theta + B)(\theta + \beta_{0}) - \theta_{B}^{2}(\theta + \beta_{0})^{2}\alpha_{0}}{B^{2}(\theta + B)^{2}(\theta + \beta_{0})^{2}}$$

$$(4)$$

Also

$$m_{01} + m_{02} + m_{03} = \mu_{0} \qquad m_{10} + m_{16} + m_{18} + m_{1.13} = \mu_{1} m_{20} + m_{24} + m_{25} + m_{2.11} + m_{2.12} = \mu_{2} \qquad m_{40} + m_{4.17} + m_{4.18} + m_{4.16} = \mu_{4} m_{51} + m_{5.16} = \mu_{5} \qquad m_{11.14} + m_{11.3} = \mu_{11} \qquad m_{12.15} + m_{12.2} = \mu_{12} \qquad m_{62} = \mu_{6} \qquad m_{72} = \mu_{7}, \qquad m_{83} = \mu_{8},$$
(5)
$$m_{91} = \mu_{9}, \qquad m_{10.3} = \mu_{10}, \qquad m_{10} + m_{16} + m_{13.8} + m_{11.13} = \mu_{1}' (say) m_{20} + m_{24} + m_{25} + m_{22.12} + m_{22.12,15} + m_{23.11} + m_{23.11,14} = \mu_{2}' (say) m_{30} + m_{39} + m_{32.7} + m_{33.10} = \mu_{3}' (say), \qquad m_{40} + m_{42.18} + m_{43.17} + m_{4.16} = \mu_{4}' (say),$$

4. Reliability and Mean Time to System Failure (MTSF)

Let $\phi_i(t)$ be the c.d.f of first passage time from the regenerative state i to a failed state. Regarding the failed state as absorbing state, we have the following recursive relation for $\phi_i(t)$:

$$\phi_i(t) = \sum_j Q_{i,j}(t) \otimes \phi_j(t) + \sum_k Q_{i,k}(t),$$
(6)

where j is an un-failed regenerative state to which the given regenerative state i can transit and k is a failed state to which the state i can transit directly.

Taking LST of Eq. (6) and solving for $\phi_0(s)$ yields,

$$\mathbf{R}^*(\mathbf{s}) = \frac{1 - \widetilde{\phi}_0(\mathbf{s})}{\mathbf{s}} \,. \tag{7}$$

The reliability of the system model can be obtained by taking Laplace inverse transform of (7). The mean time to system failure (MTSF) is given by

$$MTSF = \lim_{s \to o} \frac{1 - \phi_0(s)}{s} = \frac{N_1}{D_1} \quad \text{where}$$
(8)

 $N_{1} = \mu_{0} + p_{01}\mu_{1} + p_{02}\mu_{2} + p_{03}\mu_{3} + p_{24}p_{02}\mu_{4} \text{ and } D_{1} = 1 - p_{01}p_{10} - p_{02}p_{20} - p_{03}p_{30} - p_{02}p_{24}p_{40}.$

5. Steady State Availability

Let $A_i(t)$ be the probability that the system is in up-state at instant 't' given that the system entered regenerative state i at t = 0. The recursive relations for A_i (t) are given as

$$A_i(t) = M_i(t) + \sum_j q_{i,j}^{(n)}(t) \otimes A_j(t),$$
(9)

where *j* is any successive regenerative state to which the regenerative state *i* can transit through n transitions. $M_i(t)$ is the probability that the system is up initially in state $S_i \in E$ is up at time t without visiting to any other regenerative state, we have

$$M_{0}(t) = e^{-(a\lambda_{1}+b\lambda_{2}+\alpha_{0})t}, M_{1}(t) = e^{-(a\lambda_{1}+b\lambda_{2}+\alpha_{0})t}\overline{F(t)}, M_{2}(t) = e^{-(a\lambda_{1}+b\lambda_{2}+\alpha_{0}+\beta_{0})t}\overline{G(t)}$$

$$M_{3}(t) = e^{-(a\lambda_{1}+b\lambda_{2}+\alpha_{0})t}\overline{H(t)}, M_{4}(t) = e^{-(a\lambda_{1}+b\lambda_{2}+\alpha_{0})t}\overline{M(t)}.$$
(10)

Taking LT of above relations (9) and solving for $A_0^*(s)$, the steady state availability is given by

$$A_0(\infty) = \lim_{s \to 0} s A_0^*(s) = \frac{N_2}{D_2},$$
(11)

where

$$\begin{split} N_{2} &= (-p_{24}) \{ \mu_{0}[(1-p_{11,13})(p_{12.6}p_{43.17}-p_{42.18}p_{13.8}) + p_{12.6}p_{31.9}p_{43.17} - p_{13.8} p_{31.9}p_{43.18})] - \mu_{1} [p_{01} \{ p_{32.7}p_{43.17} + p_{42.18}(1-p_{11.13}) \} + p_{31.9}p_{01}p_{43.17}-p_{03}p_{42.18}p_{31.9}] \} + \mu_{3} \{ -p_{01}(p_{12.6}p_{43.17}-p_{42.18}p_{13.8}) - (1-p_{11.13})p_{32.7}p_{02} + p_{42.18}p_{03} \\ (1-p_{11.13}) \} - \mu_{4} [p_{01} \{ (1-p_{33.10}) p_{12.6} + p_{13.8}p_{32.7} \} + p_{02} \{ (1-p_{11.13}) (1-p_{33.10}) - p_{13.8}p_{31.9} \} + p_{03} \{ p_{32.7}(1-p_{11.13}) + p_{31.9}p_{12.6} \}] + (1-p_{4.16}p_{16.4}) \{ \mu_{0} [(1-p_{11.13}) \{ (1-p_{33.10})(1-p_{22.12}-p_{22.12,15}-p_{52}p_{25}) - (p_{23.11}+p_{23.11,14})p_{32.7} \} - (p_{23.11}+p_{23.11,14})p_{31.9}p_{12.6} - (1-p_{22.12}-p_{22.12,15}-p_{52}p_{25}) - (p_{23.11}+p_{23.11,14})p_{31.9}p_{12.6} - (1-p_{22.12}-p_{22.12,15}-p_{52}p_{25}) p_{13.8}p_{31.9}] + \mu_{1} [p_{01} \{ (1-p_{33.10})(1-p_{22.12}-p_{22.12,15}-p_{52}p_{25}) - (p_{23.11}+p_{23.11,14})p_{32.7} \} - (p_{23.11}+p_{23.11,14})p_{31.9}p_{12.6} - (1-p_{22.12}-p_{22.12,15}-p_{52}p_{25}) p_{13.8}p_{31.9}] + \mu_{1} [p_{01} \{ (1-p_{33.10})(1-p_{22.12}-p_{22.12,15}-p_{52}p_{25}) - (p_{23.11}+p_{23.11,14})p_{32.7} \} - (p_{23.11}+p_{23.11,14})p_{31.9}p_{12.6} - (1-p_{22.12}-p_{22.12,15}-p_{52}p_{25}) p_{13.8}p_{31.9}] + (\mu_{2}) [p_{01} \{ (1-p_{33.10}) p_{12.6} + p_{13.8}p_{32.7} \} + p_{02} \{ (1-p_{11.13}) (1-p_{33.10}) - p_{13.8}p_{31.9} \} + p_{03} \{ p_{32.7}(1-p_{11.13}) + p_{31.9}p_{12.6} \}] + \mu_{3} [p_{01} \{ p_{13.8}(1-p_{22.12}-p_{22.12}-p_{22.12,15}-p_{52}p_{25}) + (p_{23.11}+p_{23.11,14})p_{12.6} \} + (1-p_{11.13})(p_{23.11}+p_{23.11,14})p_{02} + (1-p_{22.12}-p_{22.12,15}-p_{52}p_{25}) p_{03}(1-p_{11.13})] \} and$$

 $D_{2}=(-p_{24})\{\mu_{0}[(1-p_{11.13})(p_{12.6}p_{43.17}-p_{42.18}p_{13.8})+p_{12.6}p_{31.9}p_{43.17}-p_{13.8}p_{31.9}p_{43.18})]-\mu_{1}'[p_{01} \{p_{32.7}p_{43.17}+p_{42.18}(1-p_{11.13})\}+p_{31.9}p_{01}p_{43.17}-p_{03}p_{42.18}p_{31.9}]\}+\mu_{3}'\{-p_{01}(p_{12.6}p_{43.17}-p_{42.18}p_{13.8})-(1-p_{11.13})p_{32.7}p_{02}+p_{42.18}p_{03},p_{12.6}+p_{13.8}p_{32.7}\}+p_{02}\{(1-p_{11.13}),(1-p_{33.10})-(1-p_{13.10}),(1-p_{33.10})-(1-p_{13.13}),$

 $p_{13.8}p_{31.9} + p_{03} \{p_{32.7}(1-p_{11.13}) + p_{31.9}p_{12.6}\}] + (1-p_{4.16}p_{16.4}) \{ \mu_0 [(1-p_{11.13}) \{ (1-p_{33.10})(1-p_{22.12}p_{22.12,15}-p_{52}p_{25}) - (p_{23.11} + p_{23.11,14})p_{31.9}p_{12.6} - (1-p_{22.12}-p_{22.12,15}-p_{52}p_{25})p_{13.8}p_{31.9}] + \mu_1' [p_{01} \{ (1-p_{33.10})(1-p_{22.12}-p_{22.12,15}-p_{52}p_{25}) - (p_{23.11} + p_{23.11,14})p_{32.7} \} - (p_{23.11} + p_{23.11,14})p_{31.9}p_{12.6} - (1-p_{22.12}-p_{22.12,15}-p_{52}p_{25})p_{13.8}p_{31.9}] + \mu_1' [p_{01} \{ (1-p_{33.10})(1-p_{22.12}-p_{22.12,15}-p_{52}p_{25}) - (p_{23.11} + p_{23.11,14})p_{32.7} \} - (p_{23.11} + p_{23.11,14})p_{31.9}p_{12.6} - (1-p_{22.12}-p_{22.12,15}-p_{52}p_{25})p_{13.8}p_{31.9}] + (\mu_2' + p_{25}\mu_5) [p_{01} \{ (1-p_{33.10}) p_{12.6} + p_{13.8}p_{32.7} \} + p_{02} \{ (1-p_{11.13}) (1-p_{33.10}) - p_{13.8}p_{31.9} \} + p_{03} \{ p_{32.7}(1-p_{11.13}) + p_{31.9}p_{12.6} \} + \mu_3' [p_{01} \{ p_{13.8}(1-p_{22.12}-p_{22.12,15}-p_{52}p_{25}) + (p_{23.11} + p_{23.11,14})p_{12.6} \} + (1-p_{11.13})(p_{23.11} + p_{23.11,14})p_{02} + (1-p_{22.12}-p_{22.12,15}-p_{52}p_{25}) + (p_{23.11} + p_{23.11,14})p_{12.6} \} + (1-p_{11.13})(p_{23.11} + p_{23.11,14})p_{02} + (1-p_{22.12}-p_{22.12,15}-p_{52}p_{25}) p_{03}(1-p_{11.13})] \}.$

6. Busy Period Analysis for Server

Let $B_i^P(t) = B_i^R(t) B_i^S(t)$ and $B_i^{HRP}(t)$ be the probabilities that the server is busy in Preventive maintenance of the system, repairing the unit due to hardware failure, replacement of the software and hardware components at an instant 't' given that the system entered state i at t = 0. The recursive relations for $B_i^P(t) = B_i^R(t) B_i^S(t)$ and $B_i^{HRP}(t)$ are as follows:

$$B_{i}^{p}(t) = W_{i}(t) + \sum_{j} q_{i,j}^{(n)}(t) \odot B_{j}^{p}(t), \qquad B_{i}^{R}(t) = W_{i}(t) + \sum_{j} q_{i,j}^{(n)}(t) \odot B_{j}^{R}(t), B_{i}^{S}(t) = W_{i}(t) + \sum_{j} q_{i,j}^{(n)}(t) \odot B_{j}^{S}(t), \qquad B_{i}^{HRp}(t) = W_{i}(t) + \sum_{j} q_{i,j}^{(n)}(t) \odot B_{j}^{HRp}(t),$$
(12)

where *j* is any successive regenerative state to which the regenerative state *i* can transit through n transitions. $W_i(t)$ be the probability that the server is busy in state S_i due to preventive maintenance, hardware and software failure up to time t without making any transition to any other regenerative state or returning to the same via one or more non-regenerative states and so

$$\begin{split} W_{1} &= e^{-(a\lambda_{1}+b\lambda_{2}+\alpha_{0})t}\overline{F}(t) + (\alpha_{0}e^{-(a\lambda_{1}+b\lambda_{2}+\alpha_{0})t}\odot 1)\overline{F}(t) + (a\lambda_{1}e^{-(a\lambda_{1}+b\lambda_{2}+\alpha_{0})t}\odot 1)\overline{F}(t) + (b\lambda_{2}e^{-(a\lambda_{1}+b\lambda_{2}+\alpha_{0})t}\odot 1)\overline{F}(t), \\ W_{2} &= e^{-(a\lambda_{1}+b\lambda_{2}+\alpha_{0}+\beta_{0})t}\overline{G}(t) + (\alpha_{0}e^{-(a\lambda_{1}+b\lambda_{2}+\alpha_{0}+\beta_{0})t})\overline{G}(t) + (a\lambda_{1}e^{-(a\lambda_{1}+b\lambda_{2}+\alpha_{0}+\beta_{0})t}\odot 1)\overline{G}(t) + (b\lambda_{2}e^{-(a\lambda_{1}+b\lambda_{2}+\alpha_{0}+\beta_{0})t}\odot 1)\overline{G}(t), \\ W_{3} &= e^{-(a\lambda_{1}+b\lambda_{2}+\alpha_{0})t}\overline{H}(t) + (\alpha_{0}e^{-(a\lambda_{1}+b\lambda_{2}+\alpha_{0})t}\odot 1)\overline{H}(t) + (a\lambda_{1}e^{-(a\lambda_{1}+b\lambda_{2}+\alpha_{0})t}\odot 1)\overline{H}(t) + (b\lambda_{2}e^{-(a\lambda_{1}+b\lambda_{2}+\alpha_{0})t}\odot 1)\overline{H}(t), \\ W_{4} &= e^{-(a\lambda_{1}+b\lambda_{2}+\alpha_{0})t}\overline{M}(t) + (\alpha_{0}e^{-(a\lambda_{1}+b\lambda_{2}+\alpha_{0})t}\odot 1)\overline{M}(t) + (a\lambda_{1}e^{-(a\lambda_{1}+b\lambda_{2}+\alpha_{0})t}\odot 1)\overline{M}(t) + (b\lambda_{2}e^{-(a\lambda_{1}+b\lambda_{2}+\alpha_{0})t}\odot 1)\overline{M}(t), \\ W_{5} &= \overline{F}(t) W_{16} = \overline{F}(t) \cdot \frac{1}{2} + \frac{1}{$$

Taking LT of above relations (12) and solving for $B_i^P(t) = B_i^R(t) B_i^S(t)$ and $B_i^{HRP}(t)$ the time for which server is busy due to PM, h/w repair and h/w and s/w replacements respectively is given by

$$B_{0}^{H} = \lim_{s \to 0} sB_{0}^{*H}(s) = \frac{N_{3}^{H}}{D_{2}}, \quad B_{0}^{S} = \lim_{s \to 0} sB_{0}^{*S}(s) = \frac{N_{3}^{S}}{D_{2}}, \quad B_{0}^{R} = \lim_{s \to 0} sB_{0}^{*R}(S) = \frac{N_{s}^{R}}{D_{2}} \quad \text{and} \quad (13)$$
$$B_{0}^{HRp} = \lim_{s \to 0} sB_{0}^{*HRp}(S) = \frac{N_{s}^{HRp}}{D_{2}}.$$

where

 $N_{3}^{P}(t) = (p_{24})[W_{1}^{*}(0) [-p_{01} \{p_{32.7}p_{43.17} + p_{42.18}(1-p_{33.10})\} + p_{31.9}p_{02}p_{43.17} - p_{03}p_{42.18}p_{31.9}] + W_{16}^{*}(0) p_{4.16}[p_{01} \{(1-p_{33.10}) p_{12.6} + p_{13.8}p_{32.7}\} + p_{02} \{(1-p_{11.13}) (1-p_{33.10}) - p_{13.8}p_{31.9}\} + p_{03} \{p_{32.7}(1-p_{11.13}) + p_{31.9}p_{12.6}\}]] + (1-p_{4.16}p_{16.4})[W_{1}^{*}(0) \{p_{01} \{(1-p_{33.10})(1-p_{22.12}-p_{22.12,15}-p_{52}p_{25}) - (p_{23.11} + p_{23.11,14})p_{32.7}\} + (p_{23.11} + p_{23.11,14}) p_{02}p_{31.9} + p_{03} (1-p_{22.12}-p_{22.12,15}-p_{52}p_{25})p_{31.9}\} + W_{5}^{*}(0) p_{25}[p_{01} \{(1-p_{33.10}) - p_{12.6} + p_{13.8}p_{32.7}\} + p_{02} \{(1-p_{11.13}) - (1-p_{33.10}) - p_{13.8}p_{31.9}\} + p_{03} \{p_{32.7}(1-p_{11.13}) + p_{31.9}p_{12.6}\}]]$

 $N_{3}^{R}(t) = W_{2}^{*}(0) \left[p_{01} \{ (1-p_{33.10}) \ p_{12.6} + p_{13.8}p_{32.7} \} + \ p_{02} \{ (1-p_{11.13}) \ (1-p_{33.10}) - p_{13.8}p_{31.9} \} + p_{03} \{ p_{32.7}(1-p_{11.13}) + p_{31.9}p_{12.6} \} \right].$

 $N_{3}^{s}(t) = W_{3}^{*}(0) \{p_{24} [p_{01}(p_{12.6}p_{43.17}-p_{42.18}p_{13.8})+(1-p_{11.13})p_{32.7}p_{02}-p_{42.18}p_{03}(1-p_{11.13})]+(1-p_{4.16}p_{16.4})[p_{01}\{p_{13.8}(1-p_{22.12}-p_{22.12,15}-p_{52}p_{25})+(p_{23.11}+p_{23.11,14})p_{12.6}\}+(1-p_{11.13})(p_{23.11}+p_{23.11,14})p_{02} +(1-p_{22.12}-p_{22.12,15}-p_{52}p_{25})p_{03}(1-p_{11.13})]\}$

 $N_{3}^{HRp}(t) = p_{24}W_{4}^{*}(0) \left[p_{01}\{(1-p_{33,10}) \ p_{12.6} + p_{13.8}p_{32.7}\} + p_{02}\{(1-p_{11.13}) \ (1-p_{33,10}) - p_{13.8}p_{31.9}\} + p_{03}\{p_{32.7}(1-p_{11.13}) + p_{31.9}p_{12.6}\} \right].$

7. Expected Number of Replacements of the Units

Let $R_i^H(t)$ and $R_i^S(t)$ the expected number of replacements of the failed hardware and software components by the server in (0, t] given that the system entered the regenerative state i at t = 0. The recursive relations for $R_i^H(t)$ and $R_i^S(t)$ are given as

$$R_i^H(t) = \sum_j Q_{i,j}^{(n)}(t) \otimes \left[\delta_j + R_j^H(t)\right] \quad , \qquad R_i^S(t) = \sum_j Q_{i,j}^{(n)}(t) \otimes \left[\delta_j + R_j^S(t)\right] \quad , \tag{15}$$

where j is any regenerative state to which the given regenerative state *i* transits and $\delta j=1$, if *j* is the regenerative state where the server does job afresh, otherwise $\delta j=0$. Taking LT of relations and, solving for $\widetilde{R}_0^H(s)$ and $\widetilde{R}_0^S(s)$. The expected numbers of replacements per unit time to the hardware and software failures are respectively of given by

$$R_0^H(\infty) = \lim_{s \to 0} s \tilde{R}_0^H(s) = \frac{N_4^H}{D_2} \text{ and } R_0^S(\infty) = \lim_{s \to 0} s \tilde{R}_0^S(s) = \frac{N_4^S}{D_2},$$
(16)

where

 $N_4^H(t) = (1-p_{4.16}p_{16.4}) (p_{22, 12.15} + p_{23, 11.14}) [p_{01}\{(1-p_{33.10}) p_{12.6} + p_{13.8}p_{32.7}\} + p_{02}\{(1-p_{11.13}) (1-p_{33.10}) - p_{13.8}p_{31.9}\} + p_{03}\{p_{32.7}(1-p_{11.13}) + p_{31.9}p_{12.6}\}] + (p_{40} + p_{42.18} + p_{43.17}) p_{24} [p_{01}\{(1-p_{33.10}) p_{12.6} + p_{13.8}p_{32.7}\} + p_{02}\{(1-p_{11.13}) (1-p_{33.10}) - p_{13.8}p_{31.9}\} + p_{03}\{p_{32.7}(1-p_{11.13}) + p_{31.9}p_{12.6}\}]$

 $N_{4}^{s}(t) = p_{01}[p_{12.6}\{(p_{23.11} + p_{23.11,14}) (1-p_{4.16}p_{16.4}) + p_{24}p_{43.17}\} + p_{13.8}\{(1-p_{22.12}-p_{22.12,15}-p_{52}p_{25}) (1-p_{4.16}p_{16.4}) - p_{24}p_{42.18}\}] + (1-p_{11.13})[p_{02}\{(p_{23.11} + p_{23.11,14}) (1-p_{4.16}p_{16.4}) + p_{24}p_{43.17}\} + p_{03}\{(1-p_{22.12}-p_{22.12,15}-p_{52}p_{25}) (1-p_{4.16}p_{16.4}) - p_{24}p_{42.18}\}] and D_2 is already mentioned.$

8. Expected Number of Visits by the Server

Let $N_i(t)$ be the expected number of visits by the server in (0, t] given that the system entered the regenerative state i at t = 0. The recursive relations for $N_i(t)$ are given as

$$N_{i}\left(t\right) = \sum_{j} \mathcal{Q}_{i,j}^{(n)}\left(t\right) \otimes \left\lfloor \delta_{j} + N_{j}\left(t\right) \right\rfloor , \qquad (17)$$

where *j* is any regenerative state to which the given regenerative state *i* transits and $\delta j=1$, if *j* is the regenerative state where the server does job afresh, otherwise $\delta j=0$. Taking LT of relation (20) and solving for $\tilde{N}_0(s)$. The expected number of visit per unit time by the server are given by

$$N_0(\infty) = \lim_{s \to 0} s \tilde{N}_0(s) = \frac{N_5}{D_2},$$
(18)

where

$$\begin{split} N_5 =&= (-p_{24}) \left\{ \begin{array}{l} (1-p_{11.13}) & [p_{32.7}p_{43.17}+p_{42.18} & (1-p_{33.10})] + p_{12.6}p_{31.9}p_{43.17} - p_{13.8} & p_{31.9}p_{42.18}) \right\} + \\ (1-p_{4.16}p_{16.4}) \left\{ \begin{array}{l} (1-p_{11.13}) & [(1-p_{13.10})(1-p_{22.12}-p_{22.12,15}-p_{52}p_{25}) - (p_{23.11}+p_{23.11,14})p_{32.7} \right\} - p_{12.6}(p_{23.11}+p_{23.11,14})p_{31.9} & -(1-p_{22.12,15}-p_{52}p_{25}) - (p_{23.11}+p_{23.11,14})p_{32.7} \right\} \\ p_{22.12,15}-p_{52}p_{25}) & p_{13.8}p_{13.8}] \right\} \end{split}$$

9. Cost-Benefit Analysis

The profit incurred to the system model in steady state can be obtained as

$$P = K_0 A_0 - K_1 B_0^P - K_2 B_0^R - K_3 B_0^S - K_4 B_0^{HRp} - K_5 R_0^H - K_6 R_0^S - K_7 N_0$$
⁽¹⁹⁾

- 36
- K_0 = Revenue per unit up-time of the system

 K_1 = Cost per unit time for which server is busy due preventive maintenance

 K_2 = Cost per unit time for which server is busy due to hardware failure

 K_3 = Cost per unit replacement of the failed software component

 K_4 = Cost per unit replacement of the failed hardware component

 K_5 = Cost per unit replacement of the failed hardware

 K_6 =. Cost per unit replacement of the failed software

 $K_7 = Cost per unit visit by the server$

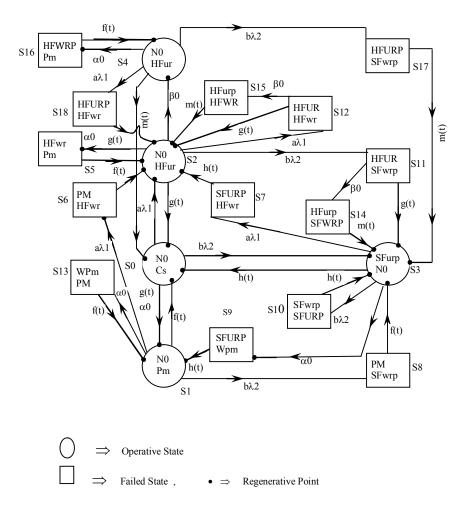


Fig. 1. State Transition Diagram

10. Conclusion

For the particular case, $g(t) = \theta e^{-\theta t}$, $h(t) = \beta e^{-\beta t}$, $f(t) = \alpha e^{-\alpha t}$ and $m(t) = \gamma e^{-\gamma t}$, the graphs for mean time to system failure (MTSF), availability and profit are drawn with respect to preventive maintenance rate (α) for fixed values of other parameters as shown respectively in Figs. 2 to 4. These figures indicate that MTSF, Availability and profit increase with the increase of PM rate (α) and repair rate (θ) of the hardware components. But the value of these measures decrease with the increase of maximum operation time (α_0). However, if we increase maximum constant rate of repair time (β_0), then the value of MTSF increases while availability and profit follow a decline trend. It is also observed that availability and profit decrease by interchanging the values of a and b i.e. a=.3 and b=.7. Hence, it is suggested that a computer system of two identical- units having independent failure of h/w and s/w components can be made more profitable

- (i) By reducing the maximum repair time of the h/w components.
- (ii) Making replacement of the hardware components by new one in case repair time is too long.

(iii)By controlling the failure rate of the software.

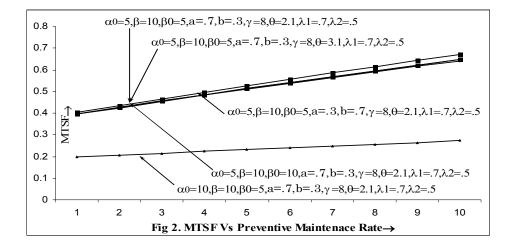


Fig. 2. MTSF Vs. Preventive Maintenance Rate

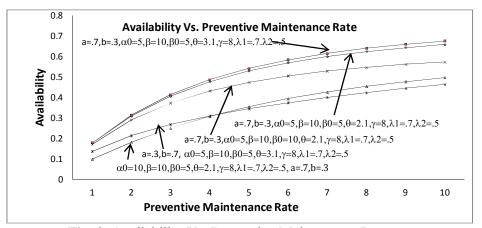


Fig. 3. Availability Vs. Preventive Maintenance Rate

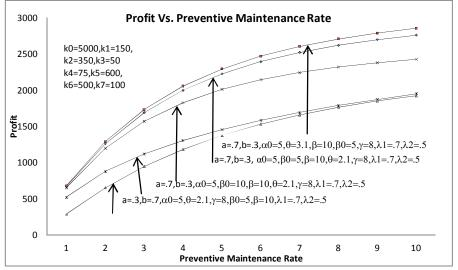


Fig.4. Profit Vs. Preventive Maintenance Rate

References

- Anand, J., & Malik, S. C. (2012). Analysis of a computer system with arbitrary distributions for h/w and s/w replacement time and priority to repair activities of h/w over replacement of s/w. *International Journal of System Assurance Engineering and Management*, *3*(3), 230-236.
- Barak, A.K. & Barak, M.S. (2013). Reliability modelling of a cloud with arrival time of the server subject to maximum operation and repair times. *Indian Journal of Science*, 3(6), 6-10.
- Friedman, M. A., Tran, P. Y., & Goddard, P. L. (1992). *Reliability techniques for combined hardware and software systems*. ROME LAB ROME NY.
- Kumar, A., & Malik, S. C. (2011). Profit analysis of a computer system with Priority to software replacement over hardware repair subject to maximum operation and repair times. *International Journal of Engg. Science and Technology (IJEST)*, 3(10), 7452-7468.
- Kumar, A. & Malik, S.C. (2012a). Stochastic modeling of a computer system with priority to PM over S/W replacement subject to maximum operation and repair Times. *International Journal of Computer Applications*, 43 (3), 27-34.
- Kumar, A., Malik, S.C. & Barak, M.S. (2012). Reliability modeling of a computer system with independent H/W and S/W failures subject to maximum operation and repair times. *International Journal of Mathematical Achieves*, 3(7), 2622-2630.
- Kumar, A., & Malik, S. C. (2012b). Reliability modeling of a computer system with priority to s/w replacement over h/w replacement subject to MOT and MRT. *International Journal of Pure and Applied Mathematics*, 80(5), 693-709.
- Lai, C. D., Xie, M., Poh, K. L., Dai, Y. S., & Yang, P. (2002). A model for availability analysis of distributed software/hardware systems. *Information and software technology*, 44(6), 343-350.
- Malik, S.C., Nandal, P. & Barak, M.S. (2009). Reliability analysis of a system under preventive maintenance. *Journal of Mathematics and System Sciences*. 5(1), 92–115.
- Malik, S. C., & Anand, J. (2010). Reliability and economic analysis of a computer system with independent hardware and software failures. *Bulletin of Pure & Applied Sciences-Mathematics and Statistics*, 29(1), 141-154.
- Malik, S. C., & Nandal, P. (2010). Cost-Analysis of Stochastic Models with Priority to Repair Over Preventive Maintenance Subject to Maximum Operation Time, Edited Book, Learning Manual on Modeling, Optimization and Their Applications.
- Malik, S. C. (2013). Reliability modeling of a computer system with preventive maintenance and priority subject to maximum operation and repair times. *International Journal of System Assurance Engineering and Management*, 4(1), 94-100.
- Singh, S. K., & Agrafiotis, G. K. (1995). Stochastic analysis of a two-unit cold standby system subject to maximum operation and repair time. *Microelectronics Reliability*, *35*(12), 1489-1493.
- Sureria, J. K., Malik, S. C., & Anand, J. (2012). Cost-benefit analysis of a computer system with priority to S/w replacement over H/w repair. *Applied Mathematical Sciences*, 6(75), 3723-3734.
- Welke, S. R., Johnson, B. W., & Aylor, J. H. (1995). Reliability modeling of hardware/software systems. *IEEE Transactions on Reliability*, 44(3), 413-418.