Journal of Project Management 8 (2023) 273-286

Contents lists available at GrowingScience

Journal of Project Management

homepage: www.GrowingScience.com

Assessment of the impact of disregarding influencing factors on artisans performance in building construction projects in Tanzania

Japhary J. Shengeza^{a*}, Joseph J. Msambichaka^b and Yazid H. Mwishwa^a

^aDepartment of Construction Management and Technology, Mbeya University of Science and Technology, Mbeya, Tanzania ^bDepartment of Civil Engineering, Mbeya University of Science and Technology, Mbeya, Tanzania **CHRONICLE ABSTRACT**

Article history: The success of building construction projects in developing countries heavily relies on the spe-Received: December 10, 2022 cialized skills of artisans who are responsible for executing physical construction activities. Received in revised format: De-However, the performance of these artisans depends on various influencing factors (IFs) that cember 20, 2022 significantly affect their productivity and workmanship. This study aims to assess the impact of Accepted: May 28, 2023 disregarding IFs on the performance of artisans in building construction projects in Tanzania. Available online: Using the individual performance theory, the study identifies the core IFs that influence artisans' May 28, 2023 performance and develops a structural equation modelling (SEM) to understand the inter-rela-Keywords: tionship between these IFs. The study collects data from 289 building construction projects Building construction projects Influencing factors through a non-probability technique and analyses it using SPSS-25 and AMOS-20. The study Individual performance theory finds that the enforcement of IFs at construction sites by stakeholders in the construction indus-Structural equation modelling try is weak, which undermines the performance of artisans. Therefore, the study recommends Artisans that employers and supervisors should consider IFs during the construction process to achieve Tanzania better results in terms of time, cost, and quality. The findings of this study can guide employers and supervisors in the construction industry to enhance the overall performance of building construction projects by improving the performance of artisans through ensuring that IFs are taken into consideration during the recruitment and construction process.

© 2023 Growing Science Ltd. All rights reserved.

1. Introduction

Building project performance during construction is very important Egwunatum (2017) accessed by achieved workmanship and productivity during the construction process. Four determinants, materials, equipment, plants, and people have been explained by many authors as key determinants for that workmanship and productivity (Alinaitwe et al., 2005; Farmer, 2016; Karimi et al. 2017; Moradi et al. 2017; Hussain et al. 2020). Each contributes to the achievement of workmanship, and productivity indicates the performance of building construction projects. Materials, equipment, and plant contribute 60%, while the remaining 40% to the people (Alinaitwe et al., 2005; Moradi et al., 2017; Hussain et al., 2020). Achievement of workmanship and productivity advocates people as per this finding, including engineers, architects, quantity surveyors, managers, technicians, skilled laborer, and non-skilled laborer with their special skills applied during the construction process for different construction activities (Zannah et al., 2017). Skilled labour is a crucial group that has been discussed less frequently than other groups. Skilled labour, also referred to as skilled workforce, artisans, craftsmen, or tradesmen, perform all the necessary physical work required for end construction projects under contractors or clients (Alinaitwe et al. 2005; Farmer, 2016; Karimi et al., 2017; Moradi et al., 2017; Hussain et al., 2020). For the purposes of this study, the term "artisans" has been adopted to represent the concept of skilled laborer. Akomah et al. (2020) explain that without artisans,

* Corresponding author. E-mail address: <u>shengeza@yahoo.com</u> (J. J. Shengeza)

© 2023 by the authors; licensee Growing Science, Canada. doi: 10.5267/j.jpm.2023.5.001 architects' and engineers' designs for building construction projects cannot become physically tangible. Each construction activity for each project is unique and requires proper selection of artisans for their performance (Evarist et al., 2022) and consideration of influencing factors (IFs) that are categorized as external IFs and internal IFs for their performance (Zannah, 2016).

Internal IFs are vital individual characteristics that impact behavior and actions in a person to perform a certain activity regarded as a qualification (Campbell et al.,1993; Zannah, 2016). Kikwasi (2011) explain a level of qualifications awarded during the training process, which is either formal or informal specifically for artisans, and can be at level three, two, or national vocational awards (NVA). However, external IFs are actions that do not occur within the artisans but from the environment (Campbell et al.,1993; Zannah, 2016). These external IFs are considered by Campbell et al. (1993) as motivation factors that lead to the success of construction projects. Both internal and external IFs are significant for artisans to achieve their goals in executing construction activities (Zannah et al., 2017).

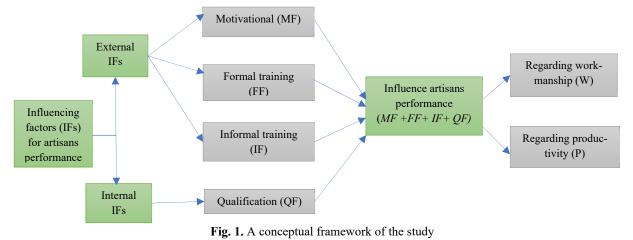
In Tanzania, like in many developing countries, the performance of building construction projects is heavily reliant on artisans who are primarily sourced through various means such as vocational training centers (VTCs), folk development colleges (FDCs), on-the-job training, and apprenticeships for the informal sector (MoEST, 2017). The artisans are skilled in various areas such as block/bricklaying, plastering, tiling, painting, steel fixing, carpentry, welding, plumbing, electrical work, aluminum fabrication, and equipment operation (Kikwasi, 2011). The technical skills possessed by these artisans are essential in ensuring that construction projects are completed to the desired standards, with minimal defects at all stages of construction. However, the performance of the artisans is evaluated based on observed defects after the completion of work, which can affect the time, cost, and quality of the construction project (Kikwasi, 2011). Due to these challenges, the Tanzanian government has attempted to address the skills deficiencies among artisans through various education reforms. These reforms were categorized into three phases; the first phase was from 1961 to 1967, which emphasized reforming the education system to reduce inequalities based on the colonial education system. The second phase, from 1967 to 1990, emphasized "Education for Self-Reliance" to build a socialist state, and the third phase focused on the transformation from socialist-oriented policies to a free-market economy known as structural adjustment programs (SAPs) (Nguliamali & Temu, 2014). Despite these efforts, the competence of artisans in their acquired skills remains a problem, affecting workmanship and productivity. They need more organized evaluation appropriate approach to mitigate those prevailing problems. The approach for evaluation of executor (contractor) for construction projects is monitored by public procurement regulatory authority (PPRA) and the contractor's registration board (CRB). Through PPRA and CRB for the executor (contractor), the evaluation focuses on financial capability, management, and technical personnel without consideration of artisans before and after awards of contracts (Rasheli, 2016), which waives consideration of IFs.

Numerous studies conducted in Tanzania have revealed the challenges faced by artisans in the construction industry. Kikwasi and Escalante (2018) found that a lack of formal training in construction concepts and drawing interpretation contributes to challenges among artisans that impact their performance. Similarly, Evarist et al. (2022) identified a shortage of experienced and skilled artisans as a significant constraint that leads to poor project delivery by contractors in terms of workmanship and productivity. While Kikwasi (2011) identified several ways of procuring artisans, such as referrals by professionals, friends, and relatives, among others, these studies have identified the challenges faced by artisans in their performance, but they have not considered the inter-relationship among IFs that affect artisans' performance. Thus, this study aims to assess the impact of disregarding IFs on the performance of artisans in building construction projects. The study employs covariance and regression weight to evaluate the impact of disregarding IFs on the performance of artisans during the implementation of physical construction activities. Walling, blockwork, and plastering have been considered as reference activities for workmanship and productivity against the impact of disregarding IFs during the construction process. Table 1 and Fig. 1 illustrate the hypothesis and conceptual framework developed for the study.

Table 1

No.	Hypothesized description
	For External factors
H1	Disregarding motivational factors (MF) for artisans' performance causes improper workmanship performance during construction.
H2	Disregarding motivational factors (MF) for artisans' performance causes less productivity achievement during construction.
H3	Disregarding formal training factors (FF) in recruitment for artisans causes improper workmanship performance during construction.
H4	Disregarding formal training factors (FF) in recruitment for artisans causes less achievement of productivity during the construction process.
H5	Disregarding the informal training factor (IF) in artisan recruitment causes improper workmanship performance during construction.
H6	Disregarding an informal training factor (IF) in artisans' recruitment causes less achievement of productivity during construction. For internal factors
H7	Disregarding qualification factors (QF) in artisan recruitment causes improper workmanship performance during construction.
H8	Disregarding qualification factors (QF) in artisan recruitment causes less productivity achievement during construction.

Hypotheses conceptual model for the study



2. Literature review

The study reviewed the literature on constraining factors (CFs) mostly ranked from one to five for artisans' performance in construction, as in Table 2. However, it recognized that there are more CFs for the performance of artisans, which needs collective efforts to address it among artisans for their performance. Therefore, individuals cannot have enough capacity and capability to address them.

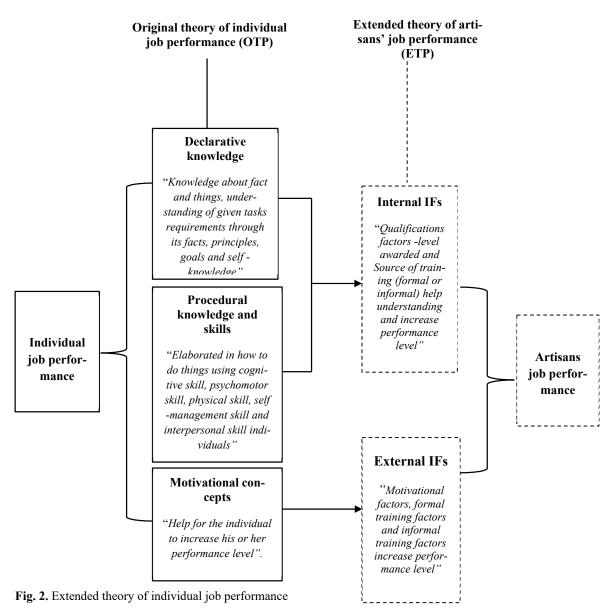
Table 2

Summary of			

CFs	Supporting literature
Unfair wages payment	Fagbenle (2011), Zannah et al. (2017), Tam and Nguyen (2018)
Lack of experiences	Alinaitwe et al. (2005), Gundecha et al. (2012), Othman and Mydin (2014), Tam and
	Nguyen (2018), Mahamid (2013), Aziz (2014)
Lack of discipline among Labours	Alinaitwe et al. (2005), Gundecha et al. (2012), Tam and Nguyen (2018)
Weak in organizing production	Tam and Nguyen (2018)
Quality of working tools	Alinaitwe et al. (2005), Gundecha et al. (2012), Tam and Nguyen (2018)
Lack of communication between site management and la-	Fagbenle (2011), Jarkas (2012)
bour force	
Competence of construction management	Aziz (2014)
Construction supervision	Alinaitwe et al. (2005), Gundecha et al. (2012), Tam and Nguyen (2018)
Lack of incentive schemes	Aziz (2014), Zannah et al. (2017)
Safety equipment	Tam and Nguyen (2018)
Lack of providing labour with transportation	Jarkas (2012)
Physical ability to perform construction activities	Gundecha et al. (2012), Tam and Nguyen (2018),
Height of working place at the stages of the construction	Tam and Nguyen (2018)
site	
Lack of training	Fagbenle (2011), Zannah et al. (2017);
Shortage of the material at the site	Gundecha et al. (2012), Aziz (2014)
Accidents during construction	Gundecha et al. (2012)
Delays in responding to the requested information	Jarkas (2012)
Quality of building materials	Alinaitwe et al. (2005), Zannah, (2016), Zannah et al. (2017), Tam and Nguyen (2018)
Age of labours	Gundecha et al. (2012)
Change orders from the design or specification	Gundecha et al. (2012)
Working conditions which are not favourable	Fagbenle (2011), Alinaitwe et al. (2005), Tam and Nguyen (2018)

2.1 Supporting theory for artisans' performance

The performance of construction projects is influenced by the artisan's individual effort to execute physical construction activities (Hussain et al. 2020). Campbell and Wiernik (2015) argued that without individual performance, no team, unit, organizational or economic sector performance, respectively. Zannah et al. (2017) indicate artisans as individual performance. Murphy (1989); Bergman et al. (2008); Campbell and Wiernik (2015) described individual job performance as things that people do and actions they take that contribute to the organization's goals. In their model of job performance, Campbell et al. (1993) classified three determinants of individual job performance: declarative knowledge, procedural knowledge and motivation. Because of the significance of the model for artisans' performance, declarative knowledge and procedural knowledge indicate internal IFs and the motivational view as external IFs for artisans' performance. Fig. 2 elaborates more on the theory of individual job performance applied in the study.



Source: Modified from Campbell et al. (1993); Alinaitwe et al. (2005); Zannah et al. (2017)

2.2 View of IFs for artisans' performance

From the studies discussed in Table 1 and Figure 2, CFs, OTP and ETP, respectively above, the authors established their views of the IFs constructs with their required observed variables as per Table 3. However, IFs constructs are recognized as many, which is not easy to manage at once. Therefore, the study is limited to motivational and training factors and qualifications factors for external IFs and internal IFs constructs with its observed variables, respectively, for artisans' performance.

Table 3	
Summary of IFs for artisans'	performance

External IFs IFs construct variables **IFs Observed variables** Motivation factors Offering food allowance Offering transport allowance Offering drinking water Make a payment of wages daily Make a payment of wages weekly Make a payment of wages monthly Provide a permanent contract Provide a temporal contract Offering food allowance Formal training factors Employ them based on acquiring vocational skills from formal methods of training Before engaging works, ask them if they know how to read and interpret the drawings Before engaging in work, ask them if they attend practical training Employ them based on acquiring internship training after graduation Before engaging in work, ask them if they properly completed the vocational training Informal training factors Employ them based on acquiring vocational skills through an apprenticeship approach Employ them based on consideration of only one specialization skill Before engaging works, ask them if they know how to use current tools and equipment for the construction process Employ them based on acquiring internship training after qualification Employ them based on having certifications from the government Employ them based on acquiring vocational skills through an apprenticeship approach Working Conditions factors Availability of health and safety precautions at the site, Consideration of weather conditions during working hours Provision of strong scaffolding for supporting hands-on-skilled labour during working Height of the building Availability and enough up-to-date working tools, equipment, and plants Quality tools, equipment, and plants factors Availability of complete drawings with minimum error at the site, Enough number of skilled workers during project execution Site Management factors Minimization of change of order during project executions, Time delivery of supply of materials and equipment to the site before execution Construction supervision Peace among skilled workers at site Communication between site management and labour force Internal IFs **Oualifications** factors Employ them due to their level of vocational skills for construction activities from the recognized training center Employ them due to having vocational skills certificates from the recognized training center Employ them based on work experience Employ them due to have self-management skills at the site Before engaging in work, ask them if they have teamwork skills for construction activities at the site Behaviour factors Self-management Efforts to have the discipline The capacity to communicate with others Being kind and humble Being at work at light time required Being lawful to any construction materials and others Struggling to have enough experience Well-being factors Being mental physically The ability to focus on the required task Maintaining physical ability Avoiding alcoholism Observing requirements for health and safety Ability to understand specifications required

3. Research methodology

The research adopted a two-stage method for assessing the inter-relationship existing between external and internal factors against artisans' performance. Firstly, reviewing literature that assisted in determining a variable for IFs for artisans' performance for construction projects. Secondly was the quantitative approach, which helped to describe and test the relationships and examine the cause-and-effect interactions among the study variables through multivariate analysis methods using structural equation modelling (SEM). SEM is categorized as covariance-based SEM (CB-SEM), which tests confirmatory theory and how theory fits with observations (Hair et al. 2014) and Partial least squares SEM (PLS-SEM) which tests the association between multiple research items concurrently (Gyamfi et al., 2020). In this study CB-SEM, is adopted using criteria indicated in Table 4.

Table 4 . . .

CB-S	SEM criteria over PLS-SEM Required criteria	Remark with the study	Reference
	1		Kelerence
	Gener	al CB-SEM criteria	
1	A sample size between 150 and 400 is considered a good sample in SEM analyses.	The requirement was achieved with a sample size of 289	Hair et al. 2006
2	CB-SEM is inherently a large sample analysis approach, while VB-SEM is more robust to small sample sizes	The sample is large, and CB-SEM has been given priority over VB-SEM.	Hair at el. 2014
3	CB-SEM can protect from measurement error by explicitly estimating error variances, an aspect that VB-SEM cannot do.	CB-SEM was given priority over VB- SEM.	Gefen et al. 2011
4	CB-SEM is recommended for single-item measures, whereas such measures lead to poor model quality in VB- SEM	CB-SEM was given priority over VB-SEM.	Diamantopoulos et al. 2012

Source: Adapted from Hazen et al. (2015)

Also, performing SEM models' fit and validity requires using appropriate model fit indices. It was portraved by Hair at el. (2014) that using three to four fit indices provides adequate proof of model fit. In this study the chi-square (γ 2) value with degrees of freedom, comparative fit index (CFI) or Turker Lewis index (TLI), standardized root mean residual (SRMR) and root mean square error of approximation (RMSEA) were adopted. χ 2 addresses the overall measure of the difference between the sample covariance matrix and the model-implied covariance matrix required for a model to fit data adequately, χ 2 statistics should be low. It should portray an insignificant p-value, which implies no significant difference between actual data (reality) and the suggested model. The CFI or TLI, representing the amount of variance accounted for in a covariance matrix ranging from 0.0 to 1.0 were also adopted. A higher CFI or TLI value indicates a better model fit (Fan et al., 2016). Also, the SRMR and RMSEA consider the error of prediction in the population and thus depicts a better degree to which a model fits the population (Koh, 2010) where 0 indicates the perfect fit and higher values indicate the lack of fit (Chen et al. 2008). The acceptable RMSEA should be less than 0.07 and SRMR less than 0.08 with CFI above 0.92 (Hair et al. 2014).

The study has a sample size of 289 with 32 observed variables. According to Hair et al. (2014), such data follow under a sample size greater than 250 and with observed variables greater or equal to 30, which should adopt the limit of the fit index as indicated in Table 5 to have the model fit. The Cronbach alpha and item-total correlation of each initial construct should achieve the internal consistency test, tested using item analysis for the tool used for data collection, as per Table 10.

Table 5

Characteristics of	fit indices demonstrating goodness-of-fit model
Index	N > 250
	12 < m < 30
X^2	Significant p-value, 0.000
CFI or TLI	Above 0.92
RMSEA	Value < 0.07 (upper limit of 0.07*) with CFI of 0.90 or higher
SRMR	0.08 or less (with CFI above 0.92)
Note: $m = number of c$	observed variables: N= applies to the number of observations or sample size

Note: m = number of observed variables; N= applies to the number of observations or sample size

Source: Adapted from Hair at el. (2014)

3.1 Population and sample size

The study population cover building construction projects sites located in major cities (Dar Es Salaam, Dodoma, Mwanza, Arusha and Mbeya) representing other zones of Tanzania and registered to CRB, undertaken by contractors' class II up to class VII in the range of 5.0 billion to 101 million, due to the reason that, they cover both small and large projects and are mostly available in several regions and involve a large number of artisans to perform different construction activities. Major cities were selected due to having several registered ongoing building construction projects compared to non-major cities for collecting demanded data of large samples. To obtain the number of populations for this study, the researcher obtained from CRB a list of registered building projects from January 2019 to December 2020. After a thoroughly sorting, a researcher identified a total number of 1045 building projects undertaken by the said contractors in major cities, as indicated in Table 6. Since the population obtained is known, the sample size was obtained using a confidence interval for a population given by the following formula (Yamane 1967);

$$n = \frac{N}{1+N(e)^2} \tag{1}$$

where:

n stands for the sample size *N* stands for the total number of populations *e* stands for margin of error Data used in sampling adopted the margin of error (e) 5% at the confidence level of 95%. This value is economical to be used, and they have been used in various studies (Ye and Tekla, 2020).

The calculation for a population sample

$$n = \frac{1045}{1+1045(0.05)^2} = 289.27 \sim 289$$
(2)

The sample size of 289 obtained from the total population qualifies an application of SEM (Hair et al. 2006). The sample size of each region was kept proportional to the size of the population strata and multiplied by the proposed sample size (Kothari, 2014). It was important to give an equal chance to each region and ensure a sample that accurately reflects the population being studied (Malekela et al., 2017). After proportionate, from the list of each region, non-probability sampling was performed to select a specific project where data were collected.

3.2 Survey administration

In this study, a structured questionnaire with a 5 Likert scale was applied due to its quite easy for the respondents to read out the whole list of scale descriptors (Dewes 2008). The questionnaire was administered through non-probability techniques using the physical approach method for both large and small projects, which is at least 45% of the construction process based on construction activities at the post-contract stage and being active for determining rich information for the assessment of relationship on factors influencing the performance of artisans. The data collection process by this method was quite good. All the sample sizes were visited as per distribution; see Table 6.

Table 6

Distributed and attained Questionnaire responses

S/No	Major Cities	Population (Construction) site	Operationalization of Sites per Major City	Number of Construction Sites Rep- resentatives per Each Major City
1	Mbeya	59	59*0.2766	16
2	Dodoma	113	113*0.2766	31
3	Arusha	108	108*0.2766	30
4	Dar es Salaam	604	604*0.2766	167
5	Mwanza	161	161*0.2766	45
6	Total	1045		289

3.3 Data analysis

The Statistical Package for Social Sciences (SPSS), version 25 and Analysis of Moment Structure (AMOS 20), the advanced SPSS, were employed to analyze the data. The researcher could only access AMOS software. But also, this software can handle reflective constructs. The sample size of 289, indicated in Table 6, qualifies an application of SEM as the analysis technique requiring a sample size of between 150 and 400 (Hair et al., 2014).

4. Results and Findings

4.1 Demographic characteristics of respondents

The demographic characteristics of the respondents were analyzed based on their positions at the building construction site, the number of artisans available at the site from different vocational training centers, and the presence of certificates. Table 7 presents the distribution of 289 respondents based on their position held for supervision, with 89 being mostly artisans and 8 being quantity surveyors, indicating the lowest count. Table 8 shows the numbers of artisans available at the site from various vocational training centers, with 2716 coming from the informal sector, followed by 1097 from the Vocational Education Training Authority (VETA), 194 from Technical Secondary Schools (TSC), and 126 from Focal Development Colleges (FDC). Among the 289 construction sites, 1372 artisans had certificates while 2761 did not, according to Table 9. The findings suggest that the majority of the artisans do not have certificates, implying that most of them acquire their skills from the informal sector. This could be due to a lack of sufficient vocational training centers in their local areas.

Table 7

Position held for supervision at the site for building construction projects

Supervision position	Frequency	Per cent
Project Manager	17	5.9
Project Quantity Surveyor	8	2.8
Project Foreman	80	27.7
Project Architect	10	3.5
Project Site Engineer	85	29.4
Artisans	89	30.8
Total	289	100.0

Table 8

Artisans available at site from different vocation training centres

	Artisans available from TSC	Artisans available from FDC	Artisans available from VETA	Artisans available from informal sector
Ν	289	289	289	289
Statistics (Sum)	194	126	1097	2716

Table 9

A	1 1			
Artisans	based	on	owning	certificates

	Artisans with certificates	Artisans with no certificates
N	289	289
Statistics (Sum)	1372	2761

4.2 Assessment of inter-relationship through CB-SEM

To evaluate the inter-relationship between external and internal factors impacting artisans' performance, the study employed CB-SEM and conducted three fundamental procedures: evaluating the reliability of the instrument, assessing the measurement model, and evaluating the structural model.

4.3 Assessment of instrument reliability

The assessment of reliability is a crucial step in determining the consistency of variables being measured. Random or chance errors can affect reliability and must be accounted for (Hair et al., 2014). The study utilized two measurement scales to test reliability: Cronbach alpha and item-total correlation. Cronbach alpha measures internal consistency and ranges from 0 to 1, with values above 0.7 considered acceptable (Cortina, 1993). The item-total correlation measures discriminant validity and indicates how a latent construct differs from other constructs in a model. A value above 0.3 is deemed acceptable (Tapsir et al., 2018). In this study, the lowest Cronbach's Alpha was 0.810 for QF, while the highest was 0.980 for IF, indicating high internal consistency. Item-total correlations were mostly above 0.823, except for variables MF6 and QF4, which had acceptable medium values of 0.324 and 0.365, respectively (Tapsir et al., 2018), as presented in Table 10.

Table 10

Reliability analysis and item-total correlation of each initial construct

C. J.		Maaaa	Corrected Item- Total Correla-	Cronbach's Alpha	Cronbach's Alpha
Code	Constructs / observed variables	Means	tion	if Item Deleted	0.901
MF 1	Motivational factor	3.021	0.952	0.070	0.901
MF1	Offering food allowance	3.06	0.853	0.979	
MF2	Offering transport allowance	3.05	0.843	0.979	
MF3	Offering drinking water	2.97	0.868	0.979	
MF4	Make a payment of wages daily	3.04	0.823	0.979	
MF5	Make a payment of wages weekly	3.01	0.855	0.979	
MF6	Make a payment of wages monthly	3.09	0.324*	0.985	
MF7	Provide a permanent contract	2.97	0.860	0.979	
MF8	Provide a temporal contract	2.98	0.855	0.979	
FF	Formal training factors	2.974			0.973
FF1	Employ them based on acquiring vocational skills from for- mal methods of training	3.01	0.838	0.979	
FF2	Before engaging works, ask them if they know how to read and interpret the drawings	2.97	0.869	0.979	
FF3	Before engaging in work, ask them if they attend practical training	2.97	0.876	0.979	
FF4	Employ them based on acquiring internship training after graduation	2.97	0.869	0.979	
FF5	Before engaging in work, ask them if they properly completed the vocational training	2.95	0.879	0.979	
IF	Informal training factors	3.062			0.980
IF1	Employ them based on acquiring vocational skills through an apprenticeship approach	3.10	0.869	0.979	
IF2	Employ them based on consideration of only one specializa- tion skill	3.07	0.861	0.979	
IF3	Before engaging works, ask them if they know how to use current tools and equipment for the construction process	3.05	0.860	0.979	
IF4	Employ them based on acquiring internship training after qualification	3.02	0.865	0.979	
IF5	Employ them based on having certifications from the govern- ment	3.06	0.854	0.979	
OF	Qualifications factors	3.062			0.810
QF1	Employ them due to their level of vocational skills for con-	3.05	0.851	0.979	
~ •••	struction activities from the recognized training center	5105	01001	015775	
QF2	Employ them due to having vocational skills certificates from	3.05	0.853	0.979	
QI'2	the recognized training center	5.05	0.855	0.979	
QF3	Employ them based on work experience	3.08	0.815	0.979	
QF3 QF4	Employ them due to have self-management skills at the site	3.13	0.365*	0.979	
QF5	Before engaging in work, ask them if they have teamwork	2.99	0.865	0.979	
W	skills for construction activities at the site	2.0.40			0.970
	Workmanship for constructed blockwork walling	2.940	0.005	0.070	0.870
W1	Non-alignment and evenness achieved on constructed walling	3.00	0.895	0.979	
W2	Availability of cracks and damages on constructed walling	2.94	0.910	0.979	
W3	Sign of hollowness and delamination on constructed walling	2.94	0.897	0.979	
W4	Non-joints aligned and with no consistent size to constructed walling	2.92	0.897	0.979	
W5	Unsatisfactory general finishes outlook achieved on con- structed walling	2.91	0.911	0.979	
P	Productivity for construction activities	2.982			0.971
P1	Achievement of 1.35 m2 per hour for 230 mm thick block- work walling	3.00	0.902	0.979	
Р2	Achievement of 4.68 m2 per hour for preparing and applying 15 mm thick plastering on walling	3.00	0.902	0.979	
Р3	Achievement of 1.88 m2 per hour for tiles floor finishing with size (500mm x 500mm x 9.5 mm thick), bedded on 12mm thick with cement mortar (1:3).	2.98	0.892	0.979	
P4	Achievement of 0.025 tonnes per hour for preparing and fix- ing steel in position for 16 mm diameter to columns or beams	2.95	0.906	0.979	

Note: Mean: > 3, High effect; =3, average effect; < 3, low effect

4.4 Assessment of the measurement model

The measurement model assessment involved an examination of the reliability of individual items, convergent validity, measurement validity, and fitness of the measurement model using confirmatory factor analysis (CFA). CFA is a statistical procedure that confirms a set of observed variables (Mia et al. 2019) and allows for the testing of hypothesized relationships between observed variables and constructs. Fit indices such as P-value, χ^2 , CFI, TLI, SRMR, and RMSEA proposed in the study were used to assess the CFA's goodness-of-fit. Figure 3 illustrates the relationship for the overall measurement model supported by the obtained fit indices of $\chi^2=1.806$, p-value=0.000, TLI=0.973, CFI=0.976, SRMR=0.022, and RMSEA=0.053 after model modifications. The results indicate a well-fitted model that is theoretically supported, as shown

282

in Table 5. Table 11 provides numerical data supported by estimates of standardized covariance among exogenous variables. Notably, all constructs with code (MF), (FF), (IF), (QF), (W), and (P) have a significant correlation relationship, with p-values <0.05.

			Estimate	S.E.	C.R.	Р	Label
MF	\leftrightarrow	FF	0.528	0.052	10.094	****	
FF	\leftrightarrow	IF	0.478	0.049	9.803	****	
IF	\leftrightarrow	QF	0.495	0.051	9.745	****	
MF	\leftrightarrow	IF	0.604	0.060	10.090	****	
FF	\leftrightarrow	W	0.492	0.047	10.410	****	
MF	\leftrightarrow	W	0.593	0.057	10.425	****	
MF	\leftrightarrow	Р	0.606	0.058	10.441	****	
FF	\leftrightarrow	Р	0.490	0.048	10.282	****	
IF	\leftrightarrow	Р	0.587	0.056	10.540	****	
QF	\leftrightarrow	Р	0.517	0.050	10.352	****	
QF	\leftrightarrow	W	0.514	0.049	10.427	****	
MF	\leftrightarrow	QF	0.534	0.054	9.923	****	
Р	\leftrightarrow	W	0.591	0.054	11.010	****	
FF	\leftrightarrow	QF	0.493	0.047	10.481	****	
IF	\leftrightarrow	W	0.576	0.055	10.531	****	

Table 11

Note: **** means the p-value at a significant level is <0.001: indicates; very highly statistically significant relationship (Mohamed et al. 2018).

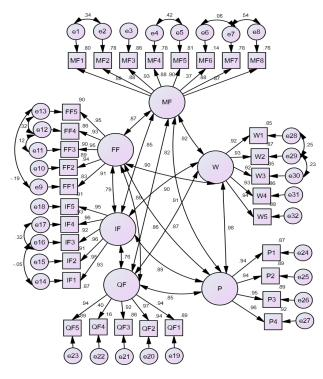


Fig. 3. Unstandardized parameter estimates of the overall measurement model (Model fit statistics: χ2 =1.806, p-value=0.000, TLI=0.973, CFI=0.976, SRMR=0.022 and RMSEA=0.053)
4.5 Assessment of structural model

The evaluation of the structural model involves examining the inter-relationships among constructs and overall model fit (Hair et al. (2014), including structural path coefficients and parameter estimates (Koh and Rowlinson (2007). This study achieved adequate fit indices ($\chi 2 = 2.061$, p-value = 0.000, TLI = 0.965, CFI = 0.969, SRMR = 0.023, and RMSEA = 0.061) as required in Table 5. When comparing the level of significance (P-value) for regression weights between constructs (MF, FF, IF, QF) and dependent variables (W, P), highly statistically significant relationships at < 0.001 were found for (MF), (IF), and (QF), while (FF) had a p-value of 0.490, rejecting the hypothesis for dependent variable (P). Additionally, (MF),

(IF), and (QF) were very highly statistically significant when compared with the dependent variable (W) at < 0.001, while (FF) were high statistically significant at < 0.010, as shown in Table 12.

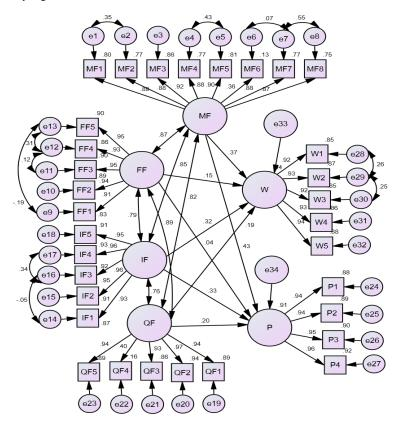


Fig. 4. Unstandardized parameter estimates of the overall structural model (Model fit statistics: χ2 =2.061, *p-value*=0.000, *TLI*=0.965, *CFI*=0.969, *SRMR*=0.023 and *RMSEA*=0.061)

Table 12

Estimates of standardized regression weights for overall structural model

			Estimate	S.E.	C.R.	Р	Label
W	\leftarrow	MF	.333	.051	6.493	***	
W	←	FF	.158	.061	2.577	.010	
W	\leftarrow	IF	.293	.039	7.541	***	
W	\leftarrow	QF	.193	.048	4.014	***	
Р	\leftarrow	MF	.404	.059	6.802	***	
Р	\leftarrow	FF	.049	.071	.691	.490	
Р	\leftarrow	IF	.311	.045	6.999	***	
Р	\leftarrow	QF	.210	.055	3.798	***	

Note

**** means the p-value at a significant level is <0.001

(i) p-value >0.050 indicates no statistically significant relationship;

(ii) p<0.05 indicates a statistically significant relationship;

(iii) p<0.01 indicates a highly statistically significant relationship; and

(iv) p < 0.001 very highly statistically significant relationship (Mohamed et al. 2018).

In addition to evaluating the overall model fit, structural equation modeling (SEM) can also assess the significance and power of causal paths between variables using standardized path coefficients. A coefficient close to or greater than 0.5 indicates a large effect size, while a coefficient near or below 0.1 indicates a small effect size (Mohamed et.al, 2018). The developed SEM model in this study found that the Motivation Factor had the most significant impact on artisans' performance, with a path coefficient of 0.37 and 0.43 a highly statistically significant relationship for workmanship (W) and productivity (P) respectively. The formal training factors (FF) had the lowest impact, with a path coefficient of 0.04, indicate small improper effect when disregarded as illustrated in Fig. 4 and Tables 13.

Table 13 Standardized paths of a hypothesized model

Hypothesis	Causal Path	Path Coeffi- cient	P-value result
	For External factors		
H1	Disregarding motivational factors (MF) \rightarrow causes improper workmanship	0.37	****
H2	Disregarding motivational factors (MF) \rightarrow causes less productivity.	0.43	****
Н3	Disregarding formal training factors (FF) \rightarrow causes improper workmanship.	0.15	0.010
H4	Disregarding formal training factors (FF) \rightarrow causes less achievement of productivity.	0.04	0.490
Н5	Disregarding the informal training factor (IF) \rightarrow causes improper workmanship.	0.32	****
H6	Disregarding an informal training factor (IF) \rightarrow causes less achievement of productivity	0.33	****
	For internal factors		
H7	Disregarding qualification factors (QF) \rightarrow causes improper workmanship performance.	0.19	****
H8	Disregarding qualification factors (QF) \rightarrow causes less productivity.	0.20	****

Note

**** means the p-value at a significant level is <0.001: indicates; very highly statistically significant relationship (Mohamed et al. 2018).

4.6 Discussion of the study result

The statistical analysis results for hypotheses (H1), (H2), (H5), (H6), (H7), and (H8) are presented in Table 13, with pvalues of <0.001 for each hypothesis. These results indicate that if the IFs are disregarded, there will be a high level of improper workmanship and productivity performance among the artisans. These findings are consistent with previous research by Zannah et al. (2017), which identified low wages payment and lack of incentive schemes as key factors that affect the performance of skilled laborers. Fagbenle (2011) also reported that unfair wages and lack of motivation negatively impact the performance of laborers. Tam and Nguyen (2018) highlighted the importance of different types of salary payments on the productivity of construction workers. Evarist et al. (2022) identified recruitment and selection practices as factors that influence the performance of laborers in construction projects. Kikwasi and Escalante (2018) stressed the need for attention to be given to the skills shortages among artisans on construction concepts and knowledge in the interpretation of drawings when employing them at the operative level to minimize poor performance regarding workmanship and productivity. These findings indicate that employers and supervisors need to focus on the IFs when engaging artisans for executing construction activities to ensure their optimal performance. The p-value for hypothesis (H3) is 0.010, which is less than the significance level of 0.05, indicating a highly statistically significant impact on improper workmanship performance for artisans when disregarded. The results are consistent with Kikwasi (2011) findings, which emphasize the importance of artisans' capacity to interpret drawings and specifications, use modern construction tools, and handle various types of materials in their performance. Thus, it is essential for artisans to stay updated with emerging technologies within the construction industry to improve their performance. The results of hypothesis (H4) indicate that formal training factors (FF) do not have a significant impact on the productivity performance of artisans when disregarded with the P-value is 0.490. This finding suggests that recruitment of artisans based solely on their vocational training may not be sufficient to ensure optimal productivity in the construction industry. The study by Kikwasi (2011) supports this idea by emphasizing the importance of on-the-job training and apprenticeship programs for skilled laborers to enhance their performance.

5. Conclusion

The study investigated the impact of internal and external influencing factors (IFs) on the performance of artisans in the construction industry in Tanzania. The results indicated that all IFs had a significant impact on the performance of artisans, with motivation factor (MF) having the highest impact on workmanship and productivity, followed by informal training factors (IF) and qualification factors (QF). Formal training factors (FF) did not have a significant impact on productivity. The findings suggest that employers and supervisors in the construction industry need to focus on IFs, particularly MF, IF, and QF, during the engagement of artisans to ensure optimal performance. Also, there is a need for ongoing training and upskilling of artisans to keep them updated with new technology and emerging construction concepts and knowledge. Finally, the study highlights the importance of recruiting artisans based on IFs that meets the demand of the construction industry.

5.1 Recommendation

Based on the findings of this study, it is recommended that employers and supervisors in the construction industry focus on the identified influential factors (IFs) to improve the performance of artisans regarding workmanship and productivity. Therefore, employers and supervisors should prioritize IFs to enhance artisans' performance. Additionally, there should be an emphasis on updating artisans' knowledge and skills on emerging technology and modern construction tools. The study also indicates that recruitment of artisans based solely on vocational training may not meet the demand of the construction industry. Hence, employers and supervisors should consider involving apprenticeship and on-job training programs to improve the performance of artisans. By addressing these recommendations, the performance of artisans in the construction industry in Tanzania can be improved, leading to improved productivity, workmanship and overall development of the construction industry.

5.2 Limitations and suggestions for future research

Despite its valuable contributions, this study has some limitations. One of the main limitations is that the data was gathered only from building projects located in major cities in Tanzania, which may limit the generalization of the findings to other areas of the country. The study should be extended to include smaller cities to account for variations in standards of living. Secondly, the study was limited to a quantitative research approach, which may not provide an in-depth understanding of the factors affecting the performance of artisans. Future research could consider a qualitative approach to gain a more indepth understanding of the experiences and perceptions of artisans regarding their performance and the factors that affect it. Lastly, the study only considered motivational, formal and informal training as external IFs and qualification as internal IFs for artisans' performance for registered (formal procedures) construction projects. Future research should explore other external and internal IFs, including informal construction procedures applied in most household constructions in Tanzania and other developing countries. This will provide a more comprehensive understanding of the factors that influence the performance of artisans in the construction industry.

References

- Akomah, B. B., Ahinaquah, L. K., & Mustapha, Z. (2020). Skilled Labour Shortage in the Building Construction Industry Within the Central Region. *Baltic Journal of Real Estate Economics and Construction Management*, 8(1), 83–92. https://doi.org/10.2478/bjreecm-2020-0006
- Alinaitwe, H., Mwakali, J., & Hansson, B. (2005). Labour Productivity in the building industry. Understanding the Construction Business and Companies in the New Millenium, 1, 210–220. http://www.irbnet.de/daten/iconda/CIB6202.pdf
- Aziz, E.-G. and. (2014). Factors influencing construction labor productivity in Egypt. Journal of Management in Engineering.
- Bergman, M. E., Donovan, M. A., Drasgow, F., Overton, R. C., & Henning, J. B. (2008). Test of Motowidlo et al.'s (1997) Theory of individual differences in task and contextual performance. *Human Performance*, 21(3), 227–253. https://doi.org/10.1080/08959280802137606
- Campbell, J. P., McCloy, R. A., Oppler, S. H., & Sager, C. E. (1993). A theory of performance. In. In N. Schmitt & W. C. Borman (Eds.), Personnel Selection in Organizations (Pp. 35–70). San Francisco: Jossey Bass.
- Campbell, J. P., & Wiernik, B. M. (2015). The Modeling and Assessment of Work Performance. In Annual Review of Organizational Psychology and Organizational Behavior (Vol. 2). https://doi.org/10.1146/annurev-orgpsych-032414-111427
- Chen, F., Curran, P.J., Bollen, K.A., & Kirby J, P. P. (2008). An empirical evaluation of the use of fixed cutoff points in RMSEA test statistic in structural equation models. Socio Meth Res 36(4):462–494.
- Cortina, J. M. (1993). What is coefficient alpha? An examination of theory and applications. Journal of applied psychology, 78(1), 98.
- Dewes, J. (2008). Do data characteristics change according to the number of scale points used? An experiment using 5-point, 7-point and 10-point scales. *Int J Market Res.*, 50(1), 61–67.
- Diamantopoulos, A., Sarstedt, M., Fuchs, C., Kaiser, S., & Wilczynski, P. (2012). Guidelines for choosing between multi-item and single-item scales for construct measurement: A predictive validity perspective. Journal of the Academy of Marketing Science, 40(3), 434–449.
- Egwunatum, S. I. (2017). A Review of Construction Project Performance Estimators. MOJ Civil Engineering, 3(4), 14–17. https://doi.org/10.15406/mojce.2017.03.00075
- Evarist, C., Luvara, V. G. M., & Chileshe, N. (2022). Perception on constraining factors impacting recruitment and selection practices of building contractors in Dar Es Salaam, Tanzania. *International Journal of Construction Management*, 0(0), 1–12. https://doi.org/10.1080/15623599.2022.2031556
- Fagbenle, O. I. (2011). Factor Affecting the Performance of Labour in Nigerian Construction Sites. Mediterranean Journal of Social Sciences, 2(2), 251–257. http://m.covenantuniversity.edu.ng/content/download/22654/153317/file/factor+affecting+the+performance+of+labour+in+ Nigerian+construction+sites.doc.
- Fan, Y., Chen, J., Shirkey, G., John, R., Wu, S. R., Park, H., & Shao, C. (2016). Applications of structural equation modeling (SEM) in ecological studies: an updated review. *Ecological Processes*, 5(1). https://doi.org/10.1186/s13717-016-0063-3
- Farmer, M. (2016). The Farmer Review of the UK Construction Labour Model. Farmer, M. (2016). Modernise or Die: The Framer Review of the UK Construction Labour Market. Retrieved From, 76. https://www.gov.uk/government/publications/constructionlabour-%0Amarket-in-the-uk-farmer-review.
- Gefen, D., Rigdon, E.E. and Detmar, S. (2011). An Update and Extension to SEM Guidelines for Administrative and Social Science Research.
- Gundecha. M, Asa E., McIntyre C., Majura S., M. A. (2012). Study of Factors Affecting Labor Productivity at a Building Construction Project in the USA. September.
- Gyamfi, T. A., Nana-Addy, E., & Asiedu, W. G. (2020). Motivational Strategies to Improve Artisan's Productivity in the

Construction Industry in Ghana. Journal of Building Construction and Planning Research, 08(04), 285–301. https://doi.org/10.4236/jbcpr.2020.84019

- Hair, J. F., Black, W. C., Babin, B. J., Anderson, R. E., & Tatham, R. L. (2006). Multivariate Data Analysis (6th ed.). Upper Saddle River, NJ: Pearson Education.
- Hair, J.F., Black, W.C., Babin, B.J., and Anderson, R. E. (2014). Multivariate Data Analysis, 7 th edn. Pearson Education Limited, London.
- Hussain, S., Xuetong, W., & Hussain, T. (2020). Impact of Skilled and Unskilled Labor on Project Performance Using Structural Equation Modeling Approach. https://doi.org/10.1177/2158244020914590
- Jarkas A, B. C. (2012). Jarkas AM, Bitar CG. Factors affecting construction labor productivity in Kuwait. *Journal of Construction Engineering and Management.*
- Karimi, H., Taylor, T. R. B., Goodrum, P. M. (2017). Analysis of the impact of craft labour availability on North American construction project productivity and schedule performance. Construction Management and Economics, 35(6), 368–380.
- Kikwasi. (2011). An evaluation of construction skills in Tanzania. Emerald, Vol. 18(Iss 2), 127-139.
- Kikwasi, G. J., & Escalante, C. (2018). WIDER Working Paper 2018 / 131 Role of the construction sector and key bottlenecks to supply response in Tanzania. October.
- Koh, , T.Y., and Rowlinson, S. (2007). Social Capital, Construction Project and Project Success: A Conceptual Model. Conference Paper, Rotterdam, Netherland.
- Koh, K. T. (2010). The Effects of Social Capital on Construction Project Success: Exploring the Mediating Role of Project Learning. Doctoral Thesis, University of Hong Kong.
- Kothari, C. (2014). Research methodology: methods and techniques. 3rd ed. New Delhi: New Age International (P) Limited.
- Lill, I. (2008). Sustainable management of construction labour from the 25th International Symposium on Automation and Robotics in Construction; retrived at. 372.
- Mahamid, I. (2013). Contractors perspective toward factors affecting labor productivity in building construction. Journal of Engineering, Construction and Architectural Management, p. 446-460.
- Malekela, K. N., Mohamed, J., Ntiyakunze, S. K., & Mgwatu, M. I. (2017). Risk Factors Causing Variations on Forecasted Construction Cash Flows of Building Projects in Dar es Salaam, Tanzania. *International Research Journal of Engineering* and Technology(IRJET), 4(8), 46–55. https://doi.org/10.5923/j.ijcem.20170602.02
- Mia, M. M., Majri, Y., & Rahman, I. K. A. (2019). Covariance Based-Structural Equation Modeling(CB-SEM) UsingAMOS in Management Research. International Journal of Social Sciences Perspectives, 4(1), 1–11. https://doi.org/10.33094/7.2017.2019.41.1.11
- MoEST. (2017). The united republic of tanzania ministry of education, science and technology. June 2017.
- Mohamed, Z., Ubaidullah, N., & Yusof, S. (2018). An Evaluation of Structural Model for Independent Learning Through Connectivism Theory and Web 2.0 Towards Studentsr Achievement. 175(ICASE), 1–5. https://doi.org/10.2991/icase-18.2018.1
- Moradi, S., Nasirzadeh, F., & Golkhoo, F. (2017). Modeling labor productivity in construction projects using hybrid SD-DES approach. Scientia Iranica, 24(6), 2752–2761. https://doi.org/10.24200/sci.2017.4171
- Murphy, K. R. (1989). Is the Relationship Between Cognitive Ability and Job Performance Stable Over Time? *Human Performance*, 2(3), 183–200. https://doi.org/10.1207/s15327043hup0203_3
- Nguliamali, M. B. and, & Temu, E. B. (2014). Vocational Education and Skills Training in Mainland Tanzania for National Development : A Review of the Literature from a Historical Perspective. 112–140.
- Othman, N. A., & Mydin, M. A. O. (2014). Poor Workmanship in Construction of Low Cost Housing. 1, 300-306.
- PPRA. (2016). Public Procurement Regulations, 2013 Government Notice No. 446 and Public Procurement (amended) Regulations, 2016.
- Rasheli, L. P. G., & G. A. (2016). How can local contractors compete adequately in international bidding? Perspectives from local contractors in Dar es salaam, Tanzania Laurian Paul Gidoyi 1 and Geraldine Arbogast Rasheli 2. 1–22.
- Tam, N. Van, & Nguyen, B. N. (2018). Factors affecting labour productivity of construction worker on construction site : A case of Hanoi Factors Affecting Labour Productivity Of Construction Worker On Construction Site : A Case Of Hanoi. 12(August). https://doi.org/10.31814/stce.nuce2018-12(5)-13
- Tapsir, R., Pa, N. A. N., & Zamri, S. N. A. B. S. (2018). Reliability and Validity of the Instrument Measuring Values in Mathematics Classrooms. *Malaysian Online Journal of Educational Sciences*, 6(2), 37–47.
- Yamane, T. (1967). Statistics: An Introductory Analysis (2nd Ed.). New York: Harper and Row.
- Ye, K., & Tekka, R. S. (2020). A Prioritization Model of Strategies for Small and Medium Firms in Less-Developed Countries : A Tanzania Case. 2020.
- Zannah, A. A., Latiffi, A. A., Raji, A. U., Waziri, A. A., & Mohammed, U. (2017a). Causes of Low-Skilled Workers 'Performance in Construction Projects. 3(6), 1–15. https://doi.org/10.22178/pos.23-7
- Zannah, A. A. (2016). Improving Skilled Workers' Performance in Construction Projects in Nigeria. 122.



© 2023 by the authors; licensee Growing Science, Canada. This is an open access article distributed under the terms and conditions of the Creative Commons Attribution (CC-BY) license (http://creativecommons.org/licenses/by/4.0/).