Contents lists available at GrowingScience

Decision Science Letters

homepage: www.GrowingScience.com/dsl

Ranking fuzzy numbers by volume of solid of revolution of membership function about axis of support

P. N. V. L. Sasikalaa* and P. Phani Bushan Raoa

^aDepartment of Mathematics, School of Science, GITAM Deemed to be University, Visakhapatnam, India-530045

CHRONICLE

Article history:
Received: May 14, 2023
Received in revised format:
June 14, 2023
Accepted: July 27, 2023
Available online:
July 27, 2023

Keywords: Generalized fuzzy numbers Volume of solid Centroid Ranking scores

ABSTRACT

It is admissible that fuzzy numbers (FNs) are apt for representing imprecise or vague data in real-world problems. While using FNs in decision-making problems, selecting the best alternative among available alternatives is challenging, and therefore, ranking FNs is essential. We can find different studies in the literature, but to our knowledge, no one attempted to rank FNs using the concept of volume. This paper proposes a new method for ranking generalized fuzzy numbers (GFNs) using the volume of the solid obtained by revolving its membership function (MF) about the x-axis. We calculate the volumes of positive and negative sides along with the centroid of a generalized fuzzy number(GFN) to define the fuzzy number(FN) score. This score represents the defuzzified value of FN, is used to select the best alternative, and overcomes the limitations in some existing methods like ranking FNs having the same centroid, crisp numbers, symmetric fuzzy numbers, and FNs with the same core.

© 2023 by the authors; licensee Growing Science, Canada.

1. Introduction

The fuzzy set theory is useful for addressing non-stochastic impreciseness or vague concepts. It was introduced by (Zadeh, 1965) to deal with data involving uncertainty and ambiguity. Fuzzy sets can reduce uncertainty and are used to solve problems in various areas such as supply chain management, agriculture, transport, and medicine. The ranking of FNs is crucial to the fuzzy decision process because it helps to identify the best alternative from a particular set of alternatives. Jain (1976) introduced the idea of ranking FNs, which assists in problem-solving in data analysis, artificial intelligence, optimization, reasoning, and forecasting.

Defuzzification procedures for ranking FNs gained importance in the late 90s, specifically, defuzzification using centroids. To mention a few, Cheng (1998) introduced a ranking technique based on the distance method, which computes the distance of FN from origin to the centroid point, Chu and Tsao (2002) used area between centroid point of FN and origin to rank FNs, Wang and Lee (2008) suggested an updated approach of ranking FNs based on area between the centroid and the original points of an FN and further, one can see many works on centroids published in the 2000s. Later, Yao and Wu (2000) suggested a novel approach for ranking FNs based on the decomposition principle, sign distance approach was proposed for ranking FNs by Abbasbandy and Asady (2006), Asady and Zendehnam (2007) proposed a novel method for ranking FNs based on distance minimization. Abbasbandy and Hajjari (2009) proposed to rank FNs based on their left and right spreads, Chen and Chen (2009) proposed to rank FNs according to their heights and spreads, the improved distance minimization approach for ranking FNs was proposed by Asady (2011), Nejad and Maschinchi (2011) presented a novel FN ranking approach on regions of the left and right sides utilizing the deviation degree method, which can successfully rank various FNs and their images. Later, Chen et al. (2012) proposed a novel ranking algorithm for ranking GFNs with varying left and right heights, Yu et al. (2013) suggested an epsilon deviation-based ranking function, (Eslamipoor et al.,2015) suggested a novel ranking algorithm for GFNs based on Euclidean distance, Chutia (2017) developed a modified

* Corresponding author.

E-mail address: ppeddi@gitam.edu (P. N. V. L. Sasikala)

© 2023 by the authors; licensee Growing Science, Canada.

epsilon deviation approach for ranking FNs. De Hierro et al. (2018) proposed a new method to rank FNs and its application to real economic data, Dombi and Jónás (2020) proposed a new ranking algorithm to rank FNs using a probability-based preference intensity index method, Patra (2021) introduced to rank generalized trapezoidal fuzzy numbers (GTrFNs) considering FNs mean position, area, and perimeter as major factors and Hop (2022) proposed a new ranking method using relative relationships and shape characteristics of FNs.

Some of the methods existing in the literature cannot rank FNs with their images, symmetric FNs, and non-normal FNs. To our knowledge, there is no fuzzy ranking method based on volumes, and therefore, in this paper, we present a new ranking method based on the volume of solid obtained by the revolving MF of the GFNs about the axis of support (x-axis). First, we calculate the volume generated by revolving the fuzzy membership function about the axis of support, and then, the FNs score is defined by using the volumes of the left and right positive sides and negative sides of FN, along with the centroid of the FN. This score serves as a defuzzified value of FN and is used to rank FNs. The rest of the paper is structured as follows: Section 2 introduces definitions, Section 3 introduces the novel ranking approach, and Section 4 demonstrates the properties of the score function. Some reasonable properties of the proposed method are presented in Section 5 and Section 6 illustrate the study's numerical examples. The validity of the proposed method is justified in Section 7 through a comparative study with other existing methods in the literature and finally, the conclusions are presented in Section 8.

2. Preliminaries

The definitions of GFNs in this section are drawn from (Zimmermann, 2013).

Definition 2.1 A fuzzy set \bar{A} is a function from universe of discourse X to [0,1], where every element in X has a grade of membership in [0,1].

$$\bar{A} = \{ (x, \mu_{\bar{A}}(x)) | x \in X \}$$

where $\mu_{\bar{A}}(x)$ is called the membership function of x in \bar{A} .

Definition 2.2 A FN \bar{A} is a fuzzy subset of real line R with MF $f_{\bar{A}}$ satisfying below properties:

- 1. $f_{\bar{A}}$ is a continuous from R to [0, h],
- 2. $f_{\bar{A}}$ is strictly increasing on $[k_1, k_2]$,
- 3. $f_{\bar{A}}(x) = h$, for all $x \in [k_2, k_3]$,
- $4.f_{\bar{A}}$ is strictly decreasing on $[k_3, k_4]$,
- $5.f_{\bar{A}}(x) = 0$, otherwise

The MF of $f_{\bar{A}}$ can be expressed as:

$$f_{\bar{A}} = \begin{cases} f_{\bar{A}}^{L}(x); & k_{1} \leq x \leq k_{2}, \\ h; & k_{2} \leq x \leq k_{3}, \\ f_{\bar{A}}^{R}(x); & k_{3} \leq x \leq k_{4}, \\ 0; & otherwise. \end{cases}$$

where $f_{\bar{A}}^L : [k_1, k_2] \to [0, h]$, and $f_{\bar{A}}^R : [k_3, k_4] \to [0, h]$

Definition 2.3 A GTrFN $\bar{A} = (k_1, k_2, k_3, k_4; h)$, shown in Fig. 1, is a fuzzy subset of the real line R with MF defined as follows:

$$f_{\bar{A}}(x) = \begin{cases} h\left(\frac{x - k_1}{k_2 - k_1}\right) & \text{if } k_1 \le x \le k_2, \\ h & \text{if } k_2 \le x \le k_3, \\ h\left(\frac{k_4 - x}{k_4 - k_3}\right) & \text{if } k_3 \le x \le k_4, \\ 0 & \text{otherwise.} \end{cases}$$
(1)

here k_1, k_2, k_3, k_4 are real numbers, and $0 \le h \le 1$. If h = 1, then \bar{A} is called a normal trapezoidal fuzzy number (TrFN) and if $k_2 = k_3$, then $\bar{A} = (k_1, k_2, k_3; h)$ is called generalized triangular fuzzy number (GTFN).

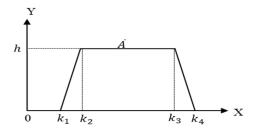


Fig. 1. MF of GTrFN A.

Fig.2. shows the GTrFN \bar{A} with MF $\mu_{\bar{A}}$, and FN \bar{S} with MF $\mu_{\bar{S}}$ where

$$\mu_{\bar{A}}(x) = \begin{cases} d_1(x); k_1 \le x \le k_2 \\ d_2(x); k_2 \le x \le k_3 \\ d_3(x); k_3 \le x \le k_4 \\ 0; otherwise \end{cases}$$
 (2)

$$\mu_{\bar{S}}(x) = \begin{cases} s(x) = h; -1 \le x \le 1, \\ 0; otherwise. \end{cases}$$
 (3)

here $d_1 \colon [k_1, k_2] \to [0,1]$, $d_2 \colon [\underline{k}_2, k_3] \to [0,1]$, $d_3 \colon [k_3, k_4] \to [0,1]$.

Definition 2.4 (Grewal, 2017) The volume of the solid obtained by revolving an area bounded by

y = f(x) between [a, b] about the x-axis is

$$V = \pi \int_{a}^{b} y^2 dx \tag{4}$$

Definition 2.5 The volume of a solid acquired by revolving the left MF of the GTrFN

 $\bar{A} = (k_1, k_2, k_3, k_4; h)$, given by Eq. (1), about x-axis is:

$$v_1 = \frac{\pi}{3}h^2(k_2 - k_1) \tag{5}$$

Definition 2.6 The volume of a solid acquired by rotating the core of the GTrFN

 $\bar{A} = (k_1, k_2, k_3, k_4; h)$, given by Eq. (1), about x-axis is:

$$v_2 = \frac{\pi}{3}h^2(k_3 - k_2)$$
Definition 2.7 The volume of a solid acquired by rotating the right MF of the GTrFN

 $\bar{A} = (k_1, k_2, k_3, k_4; h)$, given by Eq. (1), about x-axis is:

$$v_{3} = \frac{\pi}{3}h^{2}(k_{4} - k_{3})$$

$$S \qquad \qquad \uparrow \qquad \qquad \downarrow \qquad \qquad \downarrow$$

Fig. 2. TrFNs A and S membership function.

3. New approach for ranking GFNs using volumes

This section introduces a new ranking algorithm for GFNs based on volumes. The suggested technique computes the volumes of the positive and negative sides, as well as the centroid of the GFNs, to estimate the score of each GFN. This score is the defuzzified value of the given GFN and used for ranking purpose. Suppose there are 'n' GFNs $\overline{A_1}$, $\overline{A_2}$, $\overline{A_3}$, ..., $\overline{A_n}$ to be ranked, where $\overline{A}_i = (k_{i1}, k_{i2}, k_{i3}, k_{i4}; h_i), -\infty \le k_{i1} \le k_{i2} \le k_{i3} \le k_{i4} \le h_i \le \infty; h_i \in [0,1], h_i$ denotes the height of the FN the proposed ranking approach for GFNs is as follows:

Step 1: Calculation of the volumes obtained by revolving the MF about x-axis for each GFN. For this, we do the following:

We divide the volume of GFN \overline{A}_l to Left negative volume LN_i , Right negative volume RN_i , Left positive volume LP_i and Right positive volume RP_i , where $1 \le i \le n$, as mentioned below:

i) Left negative volume LN_i : It indicates the volume from GFN (-1, -1, -1, -1, h) to the MF curve of d_1 shown in fig

$$LN_i = \int_{-1}^{k_2} [s(x)]^2 dx - \int_{k_1}^{k_2} [d_1(x)]^2 dx$$

$$\Rightarrow LN_i = \frac{\pi}{3} h^2 (2k_2 + k_1 + 3)$$
ii) Right negative volume RN_i : It indicates the volume from the GFN $(-1, -1, -1, -1; h)$ shown in fig 3(b) to the MF curve

of d_3 .

$$RN_i = \int_{-1}^{k_3} [s(x)]^2 dx - \int_{k_3}^{k_4} [d_3(x)]^2 dx$$

$$\Rightarrow RN_i = \frac{\pi}{3} h^2 (2k_3 + k_4 + 3)$$
(9)
iii) Left positive volume LP_i : It indicates the volume from the MF curve of d_1 to the GFN (1,1,1,1; h) shown in fig 3(c).

$$LP_{i} = \int_{k_{2}}^{1} [s(x)]^{2} dx - \int_{k_{1}}^{k_{2}} [d_{1}(x)]^{2} dx$$

$$\Rightarrow LP_{i} = \frac{\pi}{3} h^{2} (3 - 2k_{2} - k_{1})$$
(10)

iv) Right positive volume RP_i : The volume from the MF curve of d_3 to the GFN (1,1,1,1; h) illustrated in fig 3(d).

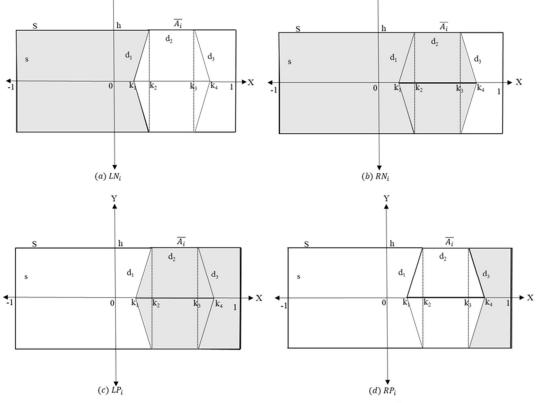


Fig. 3. The negative and positive volumes of GFN \bar{A}_t .

$$RP_{i} = \int_{k_{3}}^{1} [s(x)]^{2} dx - \int_{k_{3}}^{k_{4}} [d_{3}(x)]^{2} dx$$

$$\Rightarrow RP_{i} = \frac{\pi}{3} h^{2} (3 - 2k_{3} - k_{3})$$
(11)

Step 2: Compute the sums M_i and N_i of positive and negative sides volumes of the GFN \overline{A}_i , where

$$M_i = LN_i + RN_i$$

$$N_i = LP_i + RP_i$$
(12)

where i is in [1, n].

Step 3: Compute centroid $C(\overline{A_i})$ for every GFN $\overline{A_i}$ given below:

$$C(\overline{A}_{t}) = \frac{1}{3} [k_{1} + k_{2} + k_{3} + k_{4} - \frac{k_{4}k_{3} - k_{1}k_{2}}{(k_{4} + k_{3}) - (k_{1} + k_{2})}]$$
risp number $\overline{A} = (k, k, k, k; h)$ we use the following centroid formula i.e.

$$C(\overline{A}_{l}) = k \tag{15}$$

 $C(\overline{A}_l)=k$ Step 4: The ranking score (\overline{A}_l) for each GFN \overline{A}_l is defined as below:

$$score(\overline{A}_{l}) = \frac{\overline{M}_{i} - \overline{N}_{i}}{\overline{M}_{i} + \overline{N}_{i} + (1 - |C(\overline{A}_{l})|)}$$
here $\overline{M}_{i} - \overline{N}_{i} = \frac{2\pi}{3}h^{2}(k_{1} + 2k_{2} + 2k_{3} + k_{4})$ and $\overline{M}_{i} + \overline{N}_{i} = 4\pi h^{2}$

here
$$\overline{M}_i - \overline{N}_i = \frac{2\pi}{3}h^2(k_1 + 2k_2 + 2k_3 + k_4)$$
 and $\overline{M}_i + \overline{N}_i = 4\pi h^2$

Therefore,

$$score(\bar{A}_i) = \frac{\frac{2\pi}{3}h^2(k_1 + 2k_2 + 2k_3 + k_4)}{4\pi h^2 + 1 - \left|\frac{1}{3}[k_1 + k_2 + k_3 + k_4 - \frac{k_4k_3 - k_1k_2}{(k_4 + k_2) - (k_1 + k_2)}]\right|}$$
(17)

where i is in [1, n].

Ranking procedure: If \bar{A}_1 and \bar{A}_2 are two FNs, using scores given by Eq. (17), we define the following ranking order:

- i) If $score(\bar{A}_1) < score(\bar{A}_2)$ then \bar{A}_1 is less preferred to \bar{A}_2 , expressed as $\bar{A}_1 < \bar{A}_2$.
- ii) If $score(\bar{A}_1) > score(\bar{A}_2)$ then \bar{A}_1 is more preferred to \bar{A}_2 , expressed as $\bar{A}_1 > \bar{A}_2$.
- iii) If $score(\bar{A}_1) = score(\bar{A}_2)$ then \bar{A}_1 is equal to \bar{A}_2 , expressed as $\bar{A}_1 \approx \bar{A}_2$.

4. Properties

In this section, some properties of the new ranking technique are presented.

Property 4.1 Suppose $\overline{A_1} = (k_1, k_2, k_3, k_4; h)$ is a GFN and

$$k_1 + k_2 + k_3 + k_4 = 0$$
, and $-1 \le k_1 \le k_2 \le k_3 \le k_4 \le 1$, then $score(\overline{A_1}) = 0$.

Proof: To satisfy the equation $k_1 + k_2 + k_3 + k_4 = 0$, we put $k_3 = -k_2$ and $k_4 = -k_1$, shown in Fig. 4.

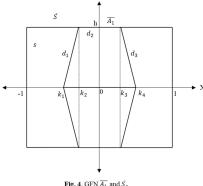


Fig. 4. GFN $\overline{A_1}$ and S.

By replacing the values $k_3 = -k_2$ and $k_4 = -k_1$ in Eq. (17), we get

$$\overline{M}_1 - \overline{N}_1 = \frac{2\pi}{3}h^2(k_1 + 2k_2 - 2k_2 - k_1) = 0$$

$$C(\overline{A_1}) = \frac{1}{3} \left[k_1 + k_2 - k_2 - k_1 - \frac{k_1 k_2 - k_1 k_2}{(-k_1 - k_2) - (k_1 + k_2)} \right] = 0$$

$$score(\overline{A_{1}}) = \frac{\overline{M}_{1} - \overline{N}_{1}}{\overline{M}_{1} + \overline{N}_{1} + (1 - |0|))} = \frac{0}{4\pi h^{2} + 1} = 0$$

Property 4.2 If $\overline{A_1} = (k_1, k_2, k_3, k_4; h)$ is a GFN and $\overline{A_2} = (-k_4, -k_3, -k_2, -k_1; h)$, is the image of $\overline{A_1}$ where $-1 \le k_1 \le k_2 \le k_3 \le k_4 \le 1$, then $score(\overline{A_1}) = -score(\overline{A_2})$.

Proof: Given $\overline{A_1}=(k_1,k_2,k_3,k_4,h)$, where $-1\leq k_1\leq k_2\leq k_3\leq k_4\leq 1$ shown in Fig.5. and from Eq. (17)

$$score(\overline{A_1}) = \frac{\frac{2\pi}{3}h^2(k_1 + 2k_2 + 2k_3 + k_4)}{4\pi h^2 + \left[1 - \frac{1}{3}\left[k_1 + k_2 + k_3 + k_4 - \frac{k_4k_3 - k_1k_2}{(k_4 + k_3) - (k_1 + k_2)}\right]\right]}$$

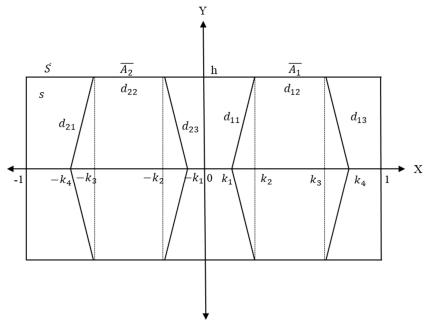


Fig. 5. GFNs $\overline{A_1} = (k_1, k_2, k_3, k_4; h), \overline{A_2} = (-k_4, -k_3, -k_2, -k_1; h)$ and \overline{S} .

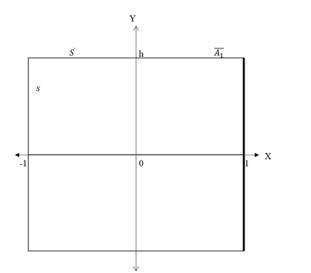
Given $\overline{A_2} = (-k_4, -k_3, -k_2, -k_1, h)$, where $-1 \le k_1 \le k_2 \le k_3 \le k_4 \le 1$, and from Eq. (17), we

$$score(\overline{A_2}) = \frac{-(\frac{2\pi}{3}h^2(k_1 + 2k_2 + 2k_3 + k_4))}{4\pi h^2 + \left[1 - \frac{1}{3}\left[k_1 + k_2 + k_3 + k_4 - \frac{k_4k_3 - k_1k_2}{(k_4 + k_3) - (k_1 + k_2)}\right]\right]}$$

$$:score(\overline{A_1}) = -score(\overline{A_2})$$

Property 4.3 If $\overline{A_1} = (1,1,1,1;h)$, then $score(\overline{A_1}) = 1$.

Proof: Given $\overline{A_1} = (1,1,1,1;h)$, shown in Fig.6. from Eq. (15) we have $\mathcal{C}(\overline{A_1}) = 1$



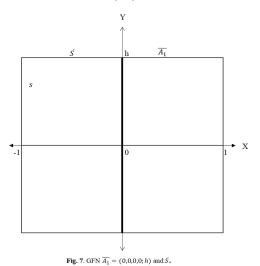


Fig. 6. GFN $\overline{A_1} = (1,1,1,1;h)$ and S.

From Eq.(17),
$$\overline{M}_1 - \overline{N}_1 = \frac{2\pi}{3}h^2(1+2(1)+2(1)+1) = \frac{2\pi}{3}h^2(6) = 4\pi h^2$$
 and

$$score(\overline{A_1}) = \frac{4\pi h^2}{4\pi h^2 + [1-1]} = 1$$

Property 4.4 If $\overline{A_1} = (0,0,0,0;h)$, then $score(\overline{A_1}) = 0$.

Proof: Given $\overline{A_1} = (0,0,0,0;h)$, shown in Fig. 7. from Eq. (15) we have $C(\overline{A_1}) = 0$

From Eq.(17),
$$\overline{M}_1 - \overline{N}_1 = \frac{2\pi}{3}h^2(0 + 2(0) + 2(0) + 0) = \frac{2\pi}{3}h^2(0) = 0$$
 and

$$score(\overline{A_1}) = \frac{0}{4\pi h^2 + [1-0]} = 0$$

Property 4.5 If $\overline{A_1} = (-1, -1, -1, -1; h)$, then $score(\overline{A_1}) = -1$.

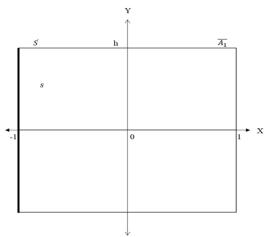


Fig. 8. GFN $\overline{A_1} = (-1, -1, -1, -1; h)$ and S.

Proof: Given $\overline{A_1} = (-1, -1, -1, -1; h)$, shown in Fig. 8. from Eq. (15) we have $C(\overline{A_1}) = -1$

From Eq.(17),
$$\overline{M}_1 - \overline{N}_1 = \frac{2\pi}{3}h^2((-1) + 2(-1) + 2(-1) + (-1)) = \frac{2\pi}{3}h^2(-6) = -4\pi h^2$$
 and
$$score(\overline{A_1}) = \frac{-4\pi h^2}{4\pi h^2} = -1$$

5. Reasonable properties

In this section, we present some reasonable properties the proposed method (Wang & Kerre, 2001)

Let M be the ordering approach, and F be the set of fuzzy quantities for which the method M can be applied. **A** is a finite subset of F and \bar{A} and \bar{B} are two elements in **A**.

Theorem 5.1 Let **A** be a finite subset of *F* and $\bar{A} \in A$, $\bar{A} > \bar{A}$ by *M* on **A**.

Proof: For any arbitrary FN $\bar{A} \in A$, $score(\bar{A})$ is a real value, say v

In real sets $v \ge v$. Hence, we have $\bar{A} \ge \bar{A}$.

Theorem 5.2 Let **A** be a finite subset of F and $(\bar{A}, \bar{B}) \in A^2$, $\bar{A} \ge \bar{B}$ and $\bar{B} \ge \bar{A}$, by M on **A**, then $\bar{A} \sim \bar{B}$ by M on **A**.

Proof: Consider $(\bar{A}, \bar{B}) \in \mathbf{A}^2$ with $\bar{A} \geq \bar{B}, \ \bar{B} \geq \bar{A}$.

Let $score(\bar{A}) = p$ and $score(\bar{B}) = q$;

Now, $\bar{A} \geq \bar{B}$

 $\Rightarrow score(\bar{A}) \geq score(\bar{B})$

 $\Rightarrow p \geq q$.

Now, $\bar{B} \geq \bar{A}$

 $\Rightarrow score(\bar{B}) \geq score(\bar{A})$

 $\Rightarrow q \geq p$.

The above two inequalities are positive on real numbers only if p = q.

Hence, $\bar{A} \sim \bar{B}$.

Theorem 5.3 Let **A** be a finite subset of F and $(\bar{A}, \bar{B}, \bar{C}) \in A^3$, $\bar{A} \ge \bar{B}$ and $\bar{B} \ge \bar{C}$ by M on **A**, then $\bar{A} \ge \bar{C}$ by M on **A**.

Proof: Consider three FNs $(\bar{A}, \bar{B}, \bar{C}) \in A^3$ with $\bar{A} \geq \bar{B}$ and $\bar{B} \geq \bar{C}$ by M on A.

Let $score(\bar{A}) = F_{\bar{A}}$, $score(\bar{B}) = F_{\bar{B}}$, $score(\bar{C}) = F_{\bar{C}}$

We know that $\bar{A} \ge \bar{B}$ and $\bar{B} \ge \bar{C}$ then

 \Rightarrow score(\bar{A}) > score(\bar{B}): score(\bar{B}) > score(\bar{C})

 $\Rightarrow F_{\bar{A}} \geq F_{\bar{B}}; F_{\bar{B}} \geq F_{\bar{C}}$

 $\Rightarrow F_{\bar{A}} \geq F_{\bar{C}}$

 $\Rightarrow \bar{A} \geq \bar{C}$.

Theorem 5.4 Let **A** be a finite subset of F and $(\overline{A}, \overline{B}) \in A^2$,

(i) if $\inf Supp(\bar{A}) > \sup Supp(\bar{B})$, then $\bar{A} \ge \bar{B}$ by M on A.

(ii) if $\inf Supp(\bar{A}) > \sup Supp(\bar{B})$, then $\bar{A} > \bar{B}$ by M on A.(stronger version of (i))

Proof: Since (ii) is stronger than (i), (ii) is proved.

Let **A** be a finite subset of F and $(\bar{A}, \bar{B}) \in A^2$ with $\inf Supp(\bar{A}) > \sup Supp(\bar{B})$.

Clearly, $score(\bar{A}) \ge \inf Supp(\bar{A})$

And $score(\bar{B}) \leq \sup Supp(\bar{B})$

Therefore, $score(\bar{A}) \ge \inf Supp(\bar{A}) > \sup Supp(\bar{B}) \ge score(B)$.

Hence $\bar{A} > \bar{B}$.

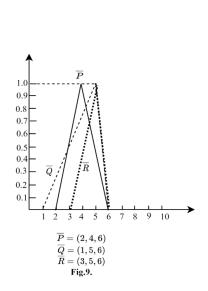
Theorem 5.5 If F and F' are two arbitrary finite sets of fuzzy quantities in which M can be applied and \bar{A} and \bar{B} are in $F \cap F'$. Then $\bar{A} > \bar{B}$ by M on F.

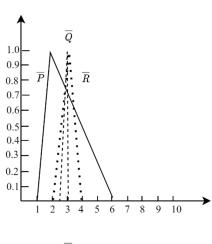
Proof: The final ranking order of \bar{A} and \bar{B} is solely dependent on the score values of \bar{A} and \bar{B} and has nothing to do with any other fuzzy quantities in F or F'. Hence, the ranking of \bar{A} and \bar{B} on F and F' is same that of the final ranking order.

6. Numerical Examples

In the part that follows, we will use numerical examples to demonstrate the ranking process of the suggested approach.

Example 6.1 Let $\bar{P} = (2,4,6)$, $\bar{Q} = (1,5,6)$, $\bar{R} = (3,5,6)$ be three fuzzy numbers taken from (Yu et al., 2013) shown in Fig. 9





$$\overline{Q} = (1,2,6) \ \overline{Q} = (2.5,2.75,3) \ \overline{R} = (2,3,4) \ ext{Fig.10.}$$

By applying the proposed method, we get $score(\bar{P}) = 5.2537$, $score(\bar{Q}) = 5.9104$ and $score(\bar{R}) = 6.8235$, so the ranking order is $\bar{P} < \bar{Q} < \bar{R}$. It is to be noted that (Wang et al., 2009) failed to rank the FNs, this is also pointed out by (Nejad and Mashinchi, 2011).

Example 6.2 Consider three FNs $\bar{P} = (1,2,6), \bar{Q} = (2.5,2.75,3), \bar{R} = (2,3,4)$

taken from (Yu et al., 2013) shown in Fig.10

By applying the proposed method, we get $score(\bar{P}) = 2.9729$, $score(\bar{Q}) = 3.19472$, $score(\bar{R}) = 3.56757$ so the ranking order is $\bar{P} < \bar{Q} < \bar{R}$.

Also, $score(-\bar{P}) = -2.9729$, $score(-\bar{Q}) = -3.19472$, $score(-\bar{R}) = -3.56757$

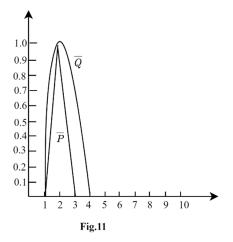
This shows that if $\bar{P} < \bar{Q} < \bar{R}$ then $-\bar{R} < -\bar{Q} < -\bar{P}$.

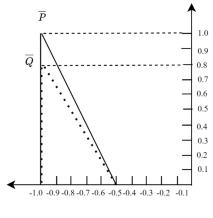
It is to be noted that (Wang et al., 2009) failed to give correct ranking ordering of images.

Example 6.3 Consider the following two fuzzy sets taken from (Yu et al., 2013) shown in Fig. 11

$$g_{\bar{P}}(x) = \begin{cases} x - 1, & \text{if } x \in [1,2] \\ 3 - x, & \text{if } x \in [2,3] \\ 0, & \text{otherwise.} \end{cases}$$

$$g_{\bar{Q}}(x) = \begin{cases} [1 - (x - 2)^2]^{\frac{1}{2}}, & \text{if } x \in [1, 2] \\ [1 - \frac{1}{4}(x - 2)^2]^{\frac{1}{2}}, & \text{if } x \in [2, 4] \\ 0, & \text{otherwise.} \end{cases}$$





$$\overline{P} = (-.1.0, -1.0, -1.0, -0.5; 1)$$

$$\overline{Q} = (-1.0, -1.0, -1.0, -0.5; 0.8)$$
 Fig.12.

By applying the proposed method, we get $score(\bar{P}) = 2.1730$ and $score(\bar{Q}) = 6.338$. Therefore, the ranking order is $\bar{P} < \bar{Q}$.

It is to be observed that (Wang et al., 2009) and (Nejad and Mashinchi, 2011) failed to give correct ordering of images.

Example 6.4 Consider the following two GFN sets taken from (Jiang et al., 2015) shown in Fig. 12

$$\bar{P} = (-1.0, -1.0, -1.0, -0.5; 1), \bar{Q} = (-1.0, -1.0, -1.0, -0.5; 0.8)$$

By applying the proposed method, we get $score(\bar{P}) = -0.9047$ and $score(\bar{Q}) = -0.5790$. Therefore, the ranking order is $\bar{P} < \bar{Q}$. It is to be noted that (Chen et al. 2012) method failed to rank the FNs.

7. New approach versus existing techniques-comparative study

The GFN sets obtained from (Chen et al, 2012, Chen and Chen, 2009, Deng and Liu, 2005) shown in Fig 13 and Fig.14 are used for the purpose of comparative study.

We compare the suggested ranking method's ranking outcomes to several existing approaches such as (Cheng, 1998), (Yager, 1978), (Chu and Tsao's, 2002), (Murakami et al., 1983), (Chen and Sanguansat, 2011), (Chen and Chen, 2007), (Chen and Chen, 2009) and (Chen et al., 2012).

7.1 Comparative study I

Consider different sets of FNs shown in Fig. 13 and Table 1 displays the comparative results. We observe from Table 1 the following:

- 1) For Set-1 with FNs $\overline{U}=(0.1,0.3,0.3,0.5;1), \overline{V}=(0.3,0.5,0.5,0.7;1)$, the proposed method gives the same results as all other methods. i.e. $\overline{U} < \overline{V}$.
- 2) For Set-2 with FNs $\overline{U}=(0.1,0.2,0.4,0.5;1)$, $\overline{V}=(0.1,0.3,0.3,0.5;1)$, the proposed method results are same as all other methods where the ranking sequence is $\overline{U}=\overline{V}$, except (Murakami et al., 1983; Chen & Chen, 2007; Chen & Chen, 2009) methods has ranking order $\overline{V} > \overline{U}$.
- 3) For Set-3 with FNs $\overline{U} = (0.1,0.3,0.3,0.5;1)$, $\overline{V} = (0.2,0.3,0.3,0.4;1)$, the proposed method results are same as all other methods i.e., $\overline{U} = \overline{V}$, but (Chen & Chen, 2007; Chen & Chen, 2009) has ranking order $\overline{V} > \overline{U}$.
- 4) For Set-4 with FNs $\overline{U}=(0.1,0.3,0.3;0.5;0.8), \overline{V}=(0.1,0.3,0.3,0.5;1),$ the proposed method results are same as all other methods which is $\overline{V} > \overline{U}$, but (Yager,1978) ranking sequence is $\overline{U} = \overline{V}$.
- 5) For Set-5 with FNs $\overline{U}=(0.1,0.2,0.4,0.5;1)$, $\overline{V}=(1.0,1.0,1.0,1.0;1)$, the proposed method results match with (Chen & Chen, 2009; Chen & Sanguansat's, 2011; Chen et al., 2012). These approaches can compute the scores and determine the ranking sequence as $\overline{V} > \overline{U}$, but (Cheng, 1998; Chu & Tsao, 2002; Murakami et al., 1983; Yager, 1978) failed to give the calculated value of the crisp FN \overline{V} .

6) For Set-6 with FNs $\overline{U}=(-0.5,-0.3,-0.3,-0.1;1)$, $\overline{V}=(0.1,0.3,0.3,0.5;1)$, the proposed method results are same as all other methods that is $\overline{V} > \overline{U}$, as \overline{V} is image of \overline{U} (Cheng,1998) ranking order $\overline{U}=\overline{V}$ does not coincide with human intuition.

7) For Set-7 with FNs $\overline{U} = (0.3, 0.5, 0.5, 1.0; 1)$, $\overline{V} = (0.1, 0.6, 0.6, 0.8; 1)$, the proposed method results are same as all other methods which is $\overline{U} > \overline{V}$.

8)For Set-8 with FNs $\overline{U}=(0.0.4,0.6,0.8;1)$, $\overline{V}=(0.2,0.5,0.5,0.9;1)$ and $\overline{W}=(0.1,0.6,0.7,0.8;1)$, the proposed method results are same as all other methods $\overline{W} > \overline{V} > \overline{U}$ except (Murakami et al., 1983; Yager, 1978; Chen & Chen, 2007) which has the ranking order is $\overline{V} > \overline{W} > \overline{U}$.

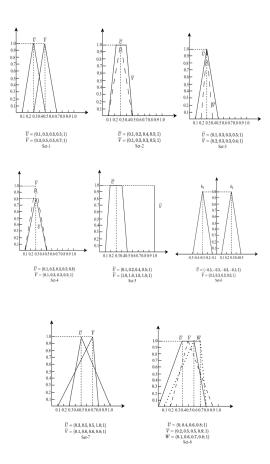


Fig. 13. GFNs sets

Table 1A comparison of the suggested method's outcomes with existing techniques

Ranking Approaches	Set-1		Set-2		Set-3		Set-4	
	\overline{U}	$ar{V}$	\overline{U}	\bar{V}	\overline{U}	$ar{V}$	\overline{U}	$ar{V}$
Cheng, (1998)	0.583	0.707	0.583	0.583	0.583	0.583	0.461	0.583
Chu and Tsao, (2002)	0.15	0.25	0.15	0.15	0.15	0.15	0.12	0.15
Murakami et al., (1983)	0.3	0.5	0.3	0.416	0.3	0.3	0.23	0.3
Yager, (1978)	0.3	0.5	0.3	0.3	0.3	0.3	0.3	0.3
Chen and Chen, (2007)	0.445	0.488	0.423	0.445	0.445	0.472	0.356	0.445
Chen and Chen, (2009)	0.257	0.429	0.253	0.257	0.257	0.277	0.206	0.257
Chen and Sanguansat, (2011)	0.3	0.5	0.3	0.3	0.3	0.3	0.282	0.3
Chen et al., (2012)	0.25	0.4	0.25	0.25	0.25	0.25	0.246	0.25
Suggested Approach	0.284	0.464	0.284	0.284	0.284	0.284	0.276	0.284

Ranking Approaches	Set-5		Set-6		Set-7		Set-8		
	\overline{U}	\bar{V}	\overline{U}	$ar{V}$	\overline{U}	\bar{V}	\overline{U}	\bar{V}	\overline{W}
Cheng, (1998)	0.424	N/A	0.583	0.583	0.767	0.724	0.68	0.725	0.746
Chu and Tsao, (2002)	0.15	N/A	-0.15	0.15	0.287	0.261	0.228	0.262	0.278
Murakami et al., (1983)	0.416	N/A	-0.3	0.3	0.6	0.5	0.44	0.53	0.525
Yager, (1978)	0.3	N/A	-0.3	0.3	0.6	0.5	0.44	0.53	0.525
Chen and Chen, (2007)	0.424	0.86	0.445	0.747	0.412	0.4	0.371	0.415	0.397
Chen and Chen, (2009)	0.253	1.0	-0.257	0.257	0.442	0.404	0.335	0.407	0.419
Chen and Sanguansat, (2011)	0.3	1.0	-0.3	0.3	0.575	0.525	0.45	0.525	0.55
Chen et al., (2012)	0.255	1.0	-0.255	0.255	0.51	0.477	0.4	0.466	0.505
Suggested Approach	0.284	1.0	-0.284	0.284	0.533	0.528	0.446	0.498	0.583

Note: "N/A" means the method cannot compute the ranking value.

7.2 Comparative study II

In the following, we study the performance of the suggested approach with (Cheng, 1998; Yager, 1978; Murakami et al., 1983; Deng and Liu, 2005; Chu and Tsao, 2002; Chen and Chen, 2007; Chen and Chen, 2009; Chen et al., 2012; Chen and Sanguansat, 2011) for the three GFNs shown in Fig. 14 taken from (Deng and Liu, 2005, Chen and Chen, 2009). Table 2 displays the results. From Table 2, we can see that

1) For Set-1 with $\overline{U} = (0.1,0.3,0.3,0.5;1)$, $\overline{V} = (0.2,0.3,0.3,0.4;1)$, $\overline{W} = (1.0,1.0,1.0,1.0;1)$ as FNs the proposed method results match with (Chen et al., 2012), (Chen & Sanguansat, 2011), i.e.,

 $\overline{W} > \overline{U} \approx \overline{V}$. However, (Yager, 1978), (Murakami et al., 1983) and (Cheng, 1998) failed to give the calculated value of the crisp FN \overline{W} and their ranking order is $\overline{U} = \overline{V}$. Also, (Chen & Chen, 2009; Chen & Chen, 2007; Deng & Liu, 2005) can compute the ranking score of crisp-value FN \overline{W} , however the order of (Deng & Liu, 2005; Chen & Chen, 2007; Chen & Chen, 2009) is

$$\overline{W} > \overline{V} > \overline{U}$$
.

- 2) For Set-2 with $\overline{U}=(0.1,0.3,0.3,0.5;1)$ and $\overline{V}=(-0.5,-0.3,-0.3,-0.1;1)$, the proposed method ranking order match with (Chen et al., 2012; Chen & Sanguansat, 2011; Chen & Chen, 2009; Chen & Chen, 2007; Deng & Liu,2005; Murakami et al.,1983; Yager,1978) which is $\overline{U} > \overline{V}$. But (Cheng ,1998) ranking order $\overline{U} \approx \overline{V}$ does not coincide with human intuition as \overline{V} is image of \overline{U} .
- 3) For Set-3 with $\overline{U} = (0.01, 0.01, 0.01, 0.01, 0.01; 0.8)$ and $\overline{V} = (-0.01, -0.01, -0.01, -0.01; 1)$, the proposed method results match with (Chen et al., 2012; Cheng & Chen, 2009; Chen & Sanguansat, 2011; Deng & Liu, 2005) which is $\overline{U} > \overline{V}$.

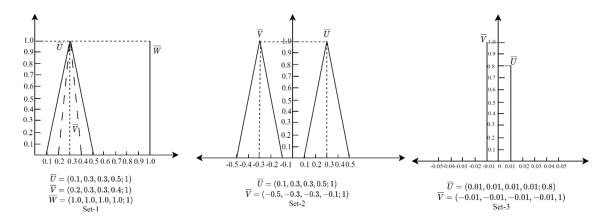


Fig. 14. Sets of GTrFNs

 Table 2

 A comparison of the suggested method's outcomes with existing techniques

Ranking Approaches	Set-1				Set-2	Set-3		
	\overline{U}	$ar{V}$	\overline{W}	\overline{U}	$ar{V}$	\overline{U}	\overline{V}	
Yager, (1978)	0.3	0.3	N/A	0.3	-0.3	N/A	N/A	
Murakami et al., (1983)	0.3	0.3	N/A	0.3	-0.3	N/A	N/A	
Cheng, (1998)	0.583	0.583	N/A	0.583	0.583	N/A	N/A	
Deng and Liu, (2005)	0.621	0.624	1.0	0.621	0.375	0.505	0.495	
Chen and Chen, (2007)	0.445	0.472	0.860	0.747	0.445	0.4	0.5	
Chen and Chen, (2009)	0.257	0.277	1.0	0.257	-0.257	0.008	-0.01	
Chen and Sanguansat, (2011)	0.3	0.3	1.0	0.3	-0.3	0.009	-0.001	
Chen et al.,(2012)	0.255	0.255	1.0	0.255	-0.255	0.007	-0.008	
Suggested Approach	0.284	0.284	1.0	0.284	-0.284	0.008	-0.009	

Note: "N/A" means the method cannot compute the ranking value.

8. Conclusion

In the present study, we developed a novel ranking approach for ranking GFNs based on volume generated by the revolution of membership function about x-axis. We estimated the ranking scores of GFNs by assessing the volumes of the positive and negative sides, as well as the centroid of the GFNs. This ranking score is the defuzzified value of the FN and used for ordering of FNs. The suggested approach overcome some of the weaknesses in existing methods and can effectively rank different types of FNs, along with their images and crisp numbers. A comparative study is conducted to study and compare the findings of the proposed approach with those of other existing ranking algorithms and found that this new ranking approach is doing reasonably well. The proposed approach is useful in fuzzy risk assessment, decision making, and other fuzzy application systems.

References

Abbasbandy, S., & Asady, B. (2006). Ranking of fuzzy numbers by sign distance. *Information Sciences*, 176(16), 2405–2416.

Abbasbandy, S., & Hajjari, T. (2009). A new approach for ranking of trapezoidal fuzzy numbers. *Computers & Mathematics with Applications*, 57(3), 413–419.

Asady, B. (2011). Revision of distance minimization method for ranking of fuzzy numbers. *Applied Mathematical Modelling*, 35(3), 1306–1313.

Asady, B., & Zendehnam, A. (2007). Ranking fuzzy numbers by distance minimization. *Applied Mathematical Modelling*, 31(11), 2589–2598.

Chen, S., & Chen, J. (2009). Fuzzy risk analysis is based on ranking generalized fuzzy numbers with different heights and spreads. *Expert Systems with Applications*, 36(3), 6833–6842.

Chen, S., & Chen, S. (2007). Fuzzy risk analysis based on the ranking of generalized trapezoidal fuzzy numbers. *Applied Intelligence*, 26(1), 1–11.

Chen, S., Munif, A., Chen, G., Liu, H., & Kuo, B. (2012). Fuzzy risk analysis is based on ranking generalized fuzzy numbers with different left and right heights. *Expert Systems with Applications*, 39(7), 6320–6334.

Chen, S., & Sanguansat, K. (2011). Analyzing fuzzy risk based on a new fuzzy ranking method between generalized fuzzy numbers. *Expert Systems with Applications*, 38(3), 2163–2171.

Cheng, C. (1998). A new approach for ranking fuzzy numbers by distance method. Fuzzy Sets and Systems, 95(3), 307–317.

Chu, T., & Tsao, C. (2002). Ranking fuzzy numbers with an area between the centroid point and original point. *Computers & Mathematics with Applications*, 43(1–2), 111–117.

Chutia, R. (2017). Ranking of fuzzy numbers by using value and angle in the epsilon-deviation degree method. *Applied Soft Computing*, 60, 706–721.

De Hierro, A. F. R. L., Roldán, C., & Herrera, F. (2018). On a new methodology for ranking fuzzy numbers and its application to real economic data. *Fuzzy Sets and Systems*, 353, 86–110.

Dombi, J., & Jónás, T. (2020). Ranking trapezoidal fuzzy numbers using a parametric relation pair. *Fuzzy Sets and Systems*, 399, 20–43.

Eslamipoor, R., Hosseini-Nasab, H., & Sepehriar, A. (2015). An improved ranking method for generalized fuzzy numbers based on Euclidian distance concept. *Afrika Matematika*. 26(7),1291-1297.

Grewal, B. S. (2017). Higher Engineering Mathematics. New Delhi: Khanna Publishers

Jain, R. (1976). Decisionmaking in the Presence of Fuzzy Variables. *IEEE Transactions on Systems, Man, and Cybernetics*, SMC-6(10), 698-703.

Jiang, W. G., Luo, Y., Qin, X., & Zhan, J. (2015). An improved method to rank generalized fuzzy numbers with different left heights and right heights. *Journal of Intelligent and Fuzzy Systems*, 28(5),2343–2355.

Murakami, S., Maeda, H., & Imamura, S. (1983). Fuzzy Decision Analysis on the Development of Centralized Regional Energy Control System. *IFAC Proceedings Volumes*, 16(13), 363–368.

- Nejad, A. F., & Mashinchi, M. (2011). Ranking fuzzy numbers based on the areas on the left and the right sides of fuzzy number. *Computers & Mathematics with Applications*, 61(2), 431–442.
- Patra, K. C. (2021). Fuzzy risk analysis uses a new ranking technique of generalized trapezoidal fuzzy numbers. *Granular Computing*, 7(1), 127–140.
- Van Hop, N. (2021). Ranking fuzzy numbers based on relative positions and shape characteristics. *Expert Systems With Applications*, 191, 116312.
- Wang, X., & Kerre, E. E. (2001). Reasonable properties for the ordering of fuzzy quantities (II). *Fuzzy sets and systems*, 118(3), 387-405.
- Wang, Y., & Lee, H. (2008). The revised method ranks fuzzy numbers with an area between the centroid and original points. *Computers & Mathematics with Applications*, 55(9), 2033–2042.
- Wang, Z., Liu, Y., Fan, Z., & Feng, B. (2009). Ranking L–R fuzzy number based on deviation degree. *Information Sciences*, 179(13), 2070–2077.
- Yager, R. R. (1978). Ranking fuzzy subsets over the unit interval. In *Proceedings of 17th IEEE international Conference on Decision and Control*,1435-1437.
- Yao, J., & Wu, K. (2000). Ranking fuzzy numbers based on decomposition principle and signed distance. *Fuzzy Sets and Systems*, 116(2), 275–288.
- Yong, D., & Qi, L. (2005). A TOPSIS-based centroid-index ranking method of fuzzy numbers and its application in decision-making. *Cybernetics and Systems*, 36(6), 581–595.
- Yu, V. F., Chi, H. T. X., & Shen, C. (2013). Ranking fuzzy numbers based on epsilon-deviation degree. *Applied Soft Computing*, 13(8), 3621–3627.
- Zadeh, L. (1965). Fuzzy sets. Information and Control, 8(3), 338–353.
- Zimmermann, H. (2013). Fuzzy Set Theory—and Its Applications. Springer Science & Business Media.



© 2023 by the authors; licensee Growing Science, Canada. This is an open access article distributed under the terms and conditions of the Creative Commons Attribution (CC-BY) license (http://creativecommons.org/licenses/by/4.0/).