Current Chemistry Letters 12 (2023) 695-704

Contents lists available at GrowingScience

Current Chemistry Letters

homepage: www.GrowingScience.com

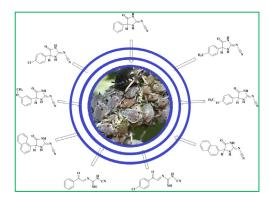
Some oxoimidazolidine and cyanoguanidine compounds: Toxicological efficacy and structure-activity relationships studies

Shaban A. A. Abdel-Raheem^a, Ali M. Drar^{b*}, Bahgat R. M. Hussein^{c*} and Amr H. Moustafa^{c,d}

^aSoils, Water, and Environment Research Institute, Agricultural Research Center, Giza, Egypt ^bPlant Protection Research Institute, Agriculture Research Center, Dokki, Giza, Egypt ^cDepartment of Chemistry, Faculty of Science, Sohag University, Sohag, 82524, Egypt ^dFaculty of Science, King Salman International University, Ras sudr, Sinai 46612, Egypt

CHRONICLE	A B S T R A C T
Article history: Received December 25, 2022 Received in revised form January 28, 2023 Accepted May 16, 2023 Available online May 16, 2023	This manuscript reports the preparation and toxicological efficacy testing of nine oxoimidazolidine and cyanoguanidine compounds (3a , 3b , 3c , 3d , 3e , 3f , 3g 4a , and 4b) against cowpea aphid, <i>Aphis craccivora</i> Koch. Bioefficacy data revealed that the tested compounds exhibited a range of toxicological activities against these insects, with compound 3b being the most toxic and compound 4a being the least effective. The LC ₅₀ value of compound 3b was 1.72 ppm for adults and 0.02 ppm against nymphs of the cowpea aphid, while the LC ₅₀ value of
Keywords: Oxoimidazolidine and cyanoguanidine Toxicity Aphis craccivora Koch	compound 4a was 72.51 ppm for adults and 18.02 ppm against nymphs. The manuscript also presents the structure-activity relationships of these compounds. These results provide valuable insights into the development of effective pest control agents for the management of such insects.
Structure-Activity Relationships (SAR)	@ 2012 ku tha authorse liconora Graning Saianaa Canada

© 2023 by the authors; licensee Growing Science, Canada,



1. Introduction

Oxoimidazolidine and cyanoguanidine compounds represent two classes of organic chemicals that have been the subject of extensive research due to their various bioactive properties in different fields such as pharmaceuticals, agrochemicals, and materials science, in addition to the applications of the other organic compounds.¹⁻²⁰ These compounds have demonstrated significant biological activities, making them attractive targets for the development of novel therapeutic agents and pesticides. One such application is in the control of agricultural pests, such as the cowpea aphid, Aphis craccivora Koch, a major pest affecting important legume crops worldwide.Oxoimidazolidines are a class of heterocyclic compounds * Corresponding author. E-mail address <u>a01147563539@gmail.com</u> (A. M. Drar)

Graphical Abstract

© 2023 by the authors; licensee Growing Science, Canada doi: 10.5267/j.ccl.2023.5.005

containing a five-membered ring with two non-adjacent nitrogen atoms, an oxygen atom, and a carbonyl group. These compounds have attracted considerable attention due to their broad spectrum of biological activities, including antiviral, antitubercular, and antifungal properties.²¹⁻²²

In recent years, research has focused on developing novel synthetic strategies for the preparation of oxoimidazolidine derivatives and exploring their potential applications in drug discovery and development.²³ Cyanoguanidines are organic compounds featuring a guanidine moiety with a cyano group attached to one of the nitrogen atoms. These compounds have been widely studied for their pharmacological properties, such as anti-inflammatory and antihypertensive activities.²⁴⁻²⁵ Cyanoguanidines also serve as key intermediates in the synthesis of many bioactive compounds and have been utilized in the development of novel pesticides and herbicides.²⁶

Plant insect diseases have posed serious risks to crops in the world and caused a severe loss throughout the world.²⁷ The cowpea aphid, scientifically known as *Aphis craccivora* Koch, is a small insect that feeds on the sap of plants in the legume family, including cowpeas, soybeans, and alfalfa. This pest is known for its destructive impact on crops, as it can cause significant yield lossesby directly feeding on plant sap and transmitting plant viruses and reduce the quality of the affected plants.²⁸⁻²⁹ The cowpea aphid is found in many parts of the world, and is considered a major agricultural pest in many regions.Despite its small size, this insect can reproduce rapidly and infest crops in large numbers, making it a significant threat to food security and agricultural sustainability.Understanding the biology, behavior, and ecology of the cowpea aphid is essential for developing effective strategies to manage this pest and minimize its impact on crop production. Current management strategies for *A. craccivora* include the use of synthetic insecticides and biological control agents. However, issues such as resistance development and environmental concerns have necessitated the search for new bioactive compounds acting as possible insecticides.Given the potential biological activities of oxoimidazolidine and cyanoguanidine compounds, further research exploring their prospective as new agents for the control of *Aphis craccivora* Koch is performed here in this work.

2. Results and Discussion

2.1 Chemistry

Herein, the desired compounds (**3a**, **3b**, **3c**, **3d**, **3e**, **3f** and **3g**) have been prepared in pure state according to literature procedure,¹⁷ *via* the reaction of cyanoguanidine (**1**) with different reagents, namely, 2,2-dihydroxy-1-phenylethan-1-one (**2a**); 1-(4-chlorophenyl)-2,2-dihydroxyethan-1-one (**2b**); 2,2-dihydroxy-1-(4-methylphenyl)ethan-1-one (**2c**); 2,2-dihydroxy-1-(3-methoxyphenyl)ethan-1-one (**2d**); 2,2-dihydroxy-1-(4-methoxyphenyl)ethan-1-one (**2e**); 2,2-dihydroxy-1-(naphthalen-1-yl)ethan-1-one (**2f**); 2,2-dihydroxy-1-(naphthalen-2-yl)ethan-1-one (**2g**), respectively, in ethanol in presence of sodium ethoxide as the best basic catalyst, which was successfully chosen by studying the optimizing various reaction parameters such as: the basic catalyst used, the reaction temperature the suitable solvent, and the cyanoguanidine equivalent amount (**Fig. 1**).¹⁷

$$H_{2}N \overset{NH}{\overset{H}_{H}} \overset{N}{\overset{H}_{H}} \overset{EONa / EOH}{\overset{H}_{H}} \overset{O}{\overset{H}_{H}} \overset{O}{\overset{H}} \overset{O}{\overset{H}_{H}} \overset{O}{\overset{H}_{H}} \overset{O}{\overset{H}} \overset{O}{\overset{H}}} \overset{O}{\overset{H}} \overset{O}{\overset{H}} \overset{O}{\overset{H}} \overset{O}{\overset{H}}} \overset{O}{\overset{H}} \overset{O}{\overset{H}} \overset{O}{\overset{H}} \overset{O}{\overset{H}}} \overset{O}{\overset{H}} \overset{O}{\overset{H}} \overset{O}{\overset{H}}} \overset{O}{\overset{H}} \overset{O}{\overset{H}} \overset{O}{\overset{H}} \overset{O}}{\overset{H}} \overset{O}{$$

Fig. 1. Synthesis of compounds (3a, 3b, 3c, 3d, 3e, 3f, 3g).

Whereas, cyanoguanidine compounds 4a and 4b can be obtained in good yield (55%) according to literature procedure,¹⁷ when refluxing of the cyanoguanidine (1) with Arylglyoxals, namely, 2,2-dihydroxy-1-phenylethan-1-one (2a) and 1-(4-chlorophenyl)-2,2-dihydroxyethan-1-one (2b) in presence of triethylamine as basic catalyst in methanol. The target products 4a and 4b insoluble in hot ethanol thus, it can be separated *via* crystallization of the precipitate form ethanol, which was contaminated with soluble imidazolidines 3a and 3b (in low yield 29%) (Fig. 2).

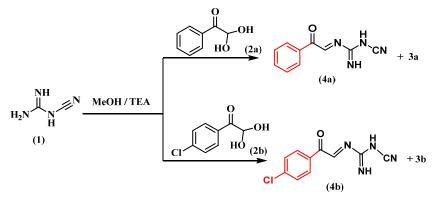


Fig. 2. Synthesis of compounds (4a and 4b).

The chemical structures of the synthesized compounds **3a-g**, **4a** and **4b** were confirmed by their spectralanalyses,¹⁷ the IR spectrum of **4b** given as an example showed absorption bands at 3156 and 3169 cm⁻¹ corresponding to two NH groups, 3043 due to CH aromatic 2211 cm⁻¹ for cyano group, 1689 cm⁻¹ given to carbonyl group and 1632 for C=N group. Its¹H NMR spectrum showed the presence of two singlets at δ 10.62 and 12.54 ppm characteristic for two NH protons, and five multiplet signals at δ 7.38-7.45 ppm due to the *para*-phenylene and CH olefinic protons. Its ¹³C NMR spectrum exhibited five signals at δ 72.54, 128.09, 130.01, 130.26 and 134.92 ppm given to aromatic and olefinic carbons, while carbons of cyano, imino and carbonyl groups are characterized by signals at δ 114.88, 160.56 and 171.62 ppm, respectively.

2.2 Toxicological efficacy

All the title compounds have been screened for toxicological efficacy as described below:

2.2.1. Toxicological activity test for the cowpea aphid adults

The toxicological efficacy of a series of compounds (3a, 3b, 3c, 3d, 3e, 3f, 3g 4a, and 4b) was assessed against the adults of cowpea aphids, and the results are presented in Table 1 and Fig. 3. Following a 24-hour exposure, the tested compounds exhibited varying degrees of biological activity as potential insecticides against the aphids, with LC_{50} values spanning 1.72 to 72.51 ppm. From the LC_{50} values, it is notable to mention that compound (3b) was found to have the highest insecticidal activity against adults of cowpea aphid, *Aphis craccivora* Koch, with an LC_{50} value of 1.72 ppm. In contrast, compound (4a) had the lowest insecticidal activity, with an LC_{50} value of 72.51 ppm. Compounds (3a, 3c, 3d, 3e, 3f, 3g, and 4b) exhibited moderate to good toxicological activity against adults of cowpea aphid and their LC_{50} values were 26.97, 19.17, 10.58, 5.17, 42.52, 29.65, and 2.55 ppm, respectively.

2.2.2 Insecticidal activity test for the cowpea aphid nymphs

The toxicological efficacy of compounds (3a, 3b, 3c, 3d, 3e, 3f, 3g 4a, and 4b) against the nymphs of collected aphids was evaluated and the results are presented in Table 1 and Fig. 3. The study revealed that the aforementioned compounds exhibited varying degrees of toxicity, with LC_{50} values ranging from 0.02 to 18.02 ppm after 24 hours. Compound (3b) was found to be the most effective in terms of toxicological activity against cowpea aphid nymphs, with LC_{50} value of 0.02 ppm, while compound (4a) exhibited the lowest insecticidal activity against nymphs of cowpea aphid, *Aphis craccivora* Koch, with LC_{50} value of 18.02 ppm. The remaining compounds (3a, 3c, 3d, 3e, 3f, 3g, and 4b) demonstrated moderate to high toxicological activity, with LC_{50} values of 2.98, 3.90, 1.63, 0.93, 15.83, 5.24, and 0.06 ppm, respectively. So, these results provide valuable insights into the potential of these compounds as insecticides against cowpea aphids.

Table 1. Toxicological activity of compounds (3a, 3b, 3c, 3d, 3e, 3f, 3g 4a, and 4b) against the adults and nymphs of cowpea aphid, *A. craccivora*, after 24 hr of treatments.

Adults of cowpea aphid				Nymphs of cowpea aphid		
Comp.	Slope ± SE	LC ₅₀ (ppm)	Toxic ratio	Slope ± SE	LC ₅₀ (ppm)	Toxic ratio
3a	0.0559±0.5232	26.97	0.064	0.1696±0.4200	2.98	0.007
3b	0.9783±0.6779	1.72	1	0.3616±0.6504	0.02	1
3c	0.4498±0.7376	19.17	0.089	0.4722±0.5232	3.90	0.005
3d	0.1874±0.6307	10.58	0.163	0.6265 ± 0.5901	1.63	0.012
3e	0.6235±0.9815	5.17	0.333	0.4652±0.8774	0.93	0.022
3f	0.8904±0.7795	42.52	0.040	0.5383±0.5164	15.83	0.001
3g	0.9593±0.4875	29.65	0.058	0.9905±0.4390	5.24	0.003
4a	0.6021±0.5720	72.51	0.024	0.4932±0.4654	18.02	0.001
4b	0.2438±0.8418	2.55	0.675	0.4624 ± 0.5027	0.06	0.333

Notes: Toxic ratio is calculated as the LC₅₀ value of compound (3b) for baseline toxicity / the compounds' LC₅₀ value.

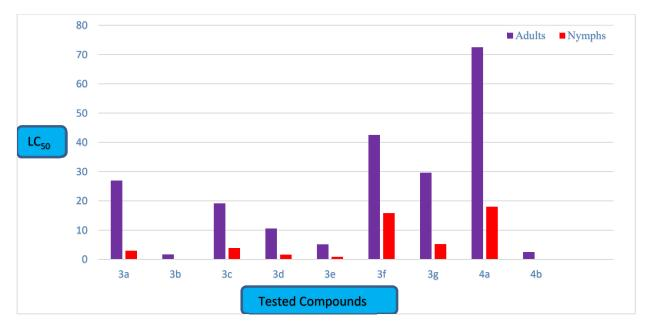


Fig. 3. Toxicological activity of compounds (3a, 3b, 3c, 3d, 3e, 3f, 3g 4a, and 4b) against the adults and nymphs of cowpea aphid, *A. craccivora*, after 24 h of treatment.

3. Structure-Action Relationships

In this study, the structure-activity relationships (SAR) were reported based on the toxicity values presented in **Table 1** and **Fig. 3**. Among the synthesized compounds, the compound [5-(4-chlorophenyl)-4-oxoimidazolidin-2-ylidene]cyanamide (**3b**) was found to exhibit superior activity against cowpea aphid, potentially attributed to the presence of fluorophenyl and imidazole moieties in its structure. These structural features may have contributed to its heightened efficacy, as compared to the other compounds studied. Also, the high activity associated with compounds (**3e**) and (**4b**) may be due to the presence of the p-methoxyphenyl and chlorophenyl moieties, respectively in their structures. The toxicity analysis revealed that compound (**3d**) exhibited greater toxicity than compounds (**3c**) and (**3g**), possibly due to the presence of a methoxyphenyl moiety in (**3d**) and its absence in (**3c**) and (**3g**). This structural disparity may have contributed to the observed differences in insecticidal activity among the compounds. The presence of imidazole moiety may reflect better activity than the compounds containing other groups and this is shown in compounds (**3a**,**b**) and (**4a**,**b**).

4. Materials and methods

4.1. Instrumentation and Chemicals

All commercially available reagents were purchased from Merck, Aldrich and Fluka and were used without further purification. Melting points were detected with a Kofler melting points apparatus and uncorrected. Infrared spectra were recorded with a FT-IR-ALPHBROKER-Platinum-ATR spectrometer and are given as cm⁻¹ using the attenuated total reflection (ATR) method. ¹H NMR and ¹³C NMR spectra for all the prepared compounds were recorded in DMSO- d_6 on a Bruker Bio Spin AG spectrometer at 400 MHz and 100 MHz, respectively. For ¹H-NMR, chemical shifts (δ) were given in parts per million (ppm) with reference to tetramethylsilane (TMS) as an internal standard (δ =0); coupling constants (J) were given in hertz (Hz) and data are reported as follows: chemical shift, integration, multiplicity (s= singlet, d= doublet, m=

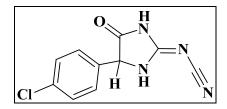
multiplet). For ¹³C-NMR, TMS (δ =0) or DMSO (δ =39.51) was used as internal standard and spectra were obtained with complete proton decoupling.

Compounds (**3a-g**, **4a**, and **4b**) were obtained according to the literature procedure.¹⁷ The batches of cowpea aphid, *A. craccivora* insects were gathered from faba bean, *Vicia faba* L., fields of agricultural research center, Sohag branch. Toxicity of the ten target compounds was screened against the collected aphids.

4.2. General procedure for the synthesis of 2-cyanoiminoimidazolidines (3a-g):

A mixture of the selected reagents (2a-g) (3 mmol) and cyanoguanidine (0.63 g, 7.5 mmol) in 30 mL sodium ethoxide (0.14 g sodium metal in 30 mL ethanol) was refluxed for 1.5 hrs. After completion of the reaction (monitored with TLC), the reaction mixture was cooled to room temperature, poured into ice-cold distilled water and neutralized to $pH \sim 4$ with dilute hydrochloric acid. The formed precipitate was collected, filtered, washed several times with distilled water, dried and recrystallized from ethanol.

4.2.1. [5-(4-Chlorophenyl)-4-oxoimidazolidin-2-ylidene]cyanamide(3b):

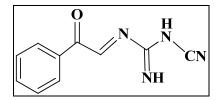


Yield 82%; white solid; m.p.: 232-234°C. IR (ATR) max 3128 (N-H), 3068 (C-H aromatic), 2930, 2793(C-H aliphatic), 2199 (C=N), 1771 (C=O), 1646 (C=N) cm⁻¹. ¹HNMR(400MHz,DMSO- d_6) δ 5.42 (s, 1H, CH_{imidazolidine}), 7.37, 7.39 (d, J = 8.4 Hz, 2H, CH_{arom}), 7.48, 7.50 (d, J = 8.4 Hz, 2H, CH_{arom}), 10.00 (s, 1H, NH), 11.95 (br. s, 1H, NH); ¹³C NMR (100 MHz, DMSO- d_6) δ 62.4, 115.8 (C=N), 129.2, 129.3, 133.8, 133.9, 162.9, 174.0 (C=O).

4.3. General procedure for the synthesis of cyanoguanidine (4a and 4b):

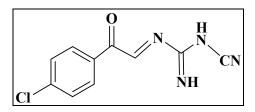
A mixture of the selected reagents (2a and 2b) (3 mmol), cyanoguanidine (0.63 g, 7.5 mmol) in 30 mL methanol and TEA (0.6 g, 6 mmol) was refluxed for 2 hrs. After completion of the reaction (monitored with TLC), the reaction mixture was concentrated, cooled to room temperature and the formed precipitate was collected, filtered, washed with dilute hydrochloric acid, washed several times with distilled water, dried and recrystallized from ethanol to give the insoluble target products 4a and 4b beside the soluble imidazolidines3a and 3b.

4.3.1. 1-Cyano-3-(2-oxo-2-phenylethylidene)guanidine(4a):



Yield 55%; white solid; m.p.: >300°C. IR (ATR) max3162, 3186(2N-H), 3053(C-H aromatic, 2204(C=N), 1696(C=O), 1627(C=N) cm⁻¹.¹HNMR(400MHz,DMSO- d_6) δ 7.34-748(m,5H, CH_{arom}), 7.72 (s, 1H, CH), 10.59(s, 1H, NH), 12.39(br. s, 1H, NH).

4.3.2. 1-[2-(4-Chlorophenyl)-2-oxoethylidene]-3-cyanoguanidine(4b):



Yield 55%; white solid; m.p.: >300°C. IR (ATR) max3156, 3169 (2N-H), 3043 (C-H aromatic, 2211 (C=N), 1689 (C=O), 1632 (C=N) cm^{-1.1}HNMR(400MHz,DMSO- d_6) δ 7.38-7.45 (m,5H, CH_{arom.}), 10.62 (s, 1H, NH), 12.54 (br. s, 1H, NH); ¹³C NMR (100 MHz, DMSO- d_6) δ 72.54, 114.88 (C=N), 128.09, 130.01, 130.26, 134.92, 160.56 (C=NH), 171.62 (C=O).

4.3. Laboratory bioassay

The study evaluated the toxicity of the title compounds using leaf dip bioassay method.³⁰ The laboratory screening results are presented here, revealing the concentrations of the target compounds required to kill 50% (LC₅₀) of cowpea aphids. For each prepared compound, 6 different solution concentrations were created, each containing 0.1% Triton X-100 as a surfactant. Insects, consisting of 20 nymphs and 20 adults of similar size, were dipped into each concentration of the solution three times for duration of ten seconds. After treatment, the cowpea aphids were allowed to air dry for approximately half an hour at room temperature. Control groups of untreated aphids were also included in the experiment. Once the treated insects had dried, they were transferred to Petri dishes with a diameter of 9 centimeters and left for 24 hours in an environment with a temperature of 22 ± 2 °C, relative humidity of $60 \pm 5\%$, and a 12-hour light/dark photoperiod. After 24 hours, the aphid mortality rate was examined using a binocular microscope. Any aphids that were unable to move forward in a coordinated manner were considered deceased. Each compound underwent two rounds of toxicological activity testing, and the resulting data was adjusted using Abbott's formula.³¹ The computerized Probit regression analysis program was used to calculate the median lethal concentrations (LC₅₀) and slope values for each of the synthesized compounds, which were then expressed in parts per million (ppm).³² This work adds to the existing body of scientific knowledge that supports the use of heterocyclic compounds as important bioactive agents in different fields and this is shown by a lot of scientific papers reported before.³³⁻⁷⁹

5. Conclusion

Nine heterocyclic compounds of oxoimidazolidine and cyanoguanidine compounds (**3a**, **3b**, **3c**, **3d**, **3e**, **3f**, **3g 4a**, and **4b**), namely, (4-oxo-5-phenylimidazolidin-2-ylidene)cyanamide (**3a**), [5-(4-chlorophenyl)-4-oxoimidazolidin-2-ylidene]cyanamide (**3b**), [5-(4-methylphenyl)-4-oxoimidazolidin-2-ylidene]cyanamide (**3c**), [5-(3-methoxyphenyl)-4-oxoimidazolidin-2-ylidene]cyanamide (**3d**), [5-(4-methoxyphenyl)-4-oxoimidazolidin-2-ylidene]cyanamide (**3g**), [5-(1-naphthyl)-4-oxoimidazolidin-2-ylidene]cyanamide (**3g**), [5-(2-naphthyl)-4-oxoimidazolidin-2-ylidene]cyanamide (**3g**), 1-cyano-3-(2-oxo-2-phenylethylidene)guanidine (**4a**), 1-[2-(4-chlorophenyl)-2-oxoethylidene]-3-cyanoguanidine (**4b**) have been prepared in pure state according to literature procedure,¹⁷ by reaction of cyanoguanidine (**1**) with different reagents and under different conditions. After that, these compounds were tested for their biological activity as promising insecticides against the adults and nymphs of cowpea Aphid, *Aphis craccivora* Koch. The findings of this study revealed that certain synthesized compounds, such as (**3b**), (**3e**), and (**3a**), exhibited substantial toxicological activity, with respective LC₅₀ values of 1.72, 5.17, and 2.55 ppm, respectively. Among the synthesized compounds, (**3b**) demonstrated the highest toxicity against both adults and nymphs of cowpea aphids, while compound (**4a**) exhibited the lowest toxicity against the same insects. The inclusion of various functional groups in the structure of the compounds resulted in a wide range of toxicological activities, as evidenced by the diverse LC₅₀ values obtained from the insecticidal activity test of the prepared compounds.

Author Contributions

Bahgat R. M. Hussein & Amr H. Moustafa: designed the study, synthesized the chemical compounds, paper preparation, and wrote original draft. Shaban A. A. Abdel-Raheem & Ali M. Drar: performed and written the toxicological efficacy part, adjusting the paper linguistically and spelling, and adjusting the paper according to the style of the journal.

References

- 1. Worzakowska M., Sztanke M., and Sztanke K. (2019) Decomposition course of anticancer active imidazolidine-based hybrids with diethyl butanedioate studied by TG/FTIR/QMS-coupled method. J. Anal. Appl. Pyrolysis, 143 104686.
- Hayashi K., Nunami K., Kato J., Yoneda N., Kubo M., Ochiai T., and Ishida R. (1989) Studies on angiotensin converting enzyme inhibitors. 4. Synthesis and angiotensin converting enzyme inhibitory activities of 3-acyl-1-alkyl-2oxoimidazolidine-4-carboxylic acid derivatives. J. Med. Chem., 32 (2) 289-297.
- Yanase D., Chiba M., Andoh A., and Gotoh T. (1995) Characterization of new photosynthesis-inhibiting imidazolidine derivatives. 1. Interpretation of post-emergence herbicidal performance from photosynthesis-inhibiting activity and systemicity. *Pestic. Sci.*, 43 (4) 279-285.
- Finkelstein B. L., Benner E. A., Hendrixson M. C., Kranis K. T., Rauh J. J., Sethuraman M. R., and McCann S. F. (2002) Tricyclic cyanoguanidines: Synthesis, site of action and insecticidal activity of a novel class of reversible acetylcholinesterase inhibitors. *Bioorg. Med. Chem.*, 10 (3) 599-613.
- Vieira M. L., Pinheiro C. P., Silva K. A., LutkeS. F., Cadaval T. R. S. A., Dotto G., and Pinto L. A. D. A. (2019) Chitosan and cyanoguanidine-crosslinked chitosan coated glass beads and its application in fixed bed adsorption. *Chem. Eng. Commun.*, 206 (11) 1474-1486.

- Moustafa A. H., Shestakov A. S., and Shikhaliev K. S. (2012) One-pot synthesis of 4-aryl-2-cyanoimino-3, 4-dihydro-1 H-pyrimidines and their reactions. *Chem. Heterocycl. Compd.*, 48 613-619.
- Amer A. A., and Moustafa A. H. (2017) New route for the synthesis of new cyanoimino-and cyanoaminopyrimidines. *Mol. Divers.*, 21 875-880.
- 8. Moustafa A. H., and Amer A. A. (2018) Unexpected products from the reaction of chalcones with cyanoguanidine. *Tetrahedron*, 74 (2) 324-328.
- 9. Hussein B. R. M., and Moustafa A. H. (2022) Utility of arylglyoxal hydrates in synthesis of 4-aroyl-[1,3,5]triazino[1,2-a]benzimidazol-2 (1*H*)-imines and 5-aryl-2-phenyl-4*H*-imidazol-4-imines. *Mol. Divers.*, 26 (6) 3185-3191.
- Moustafa A. H., Ahmed W. W., Awad M. F., Aboelez M. O., Khodairy A., and Amer A. A. (2022) Eco-friendly and regiospecific intramolecular cyclization reactions of cyano and carbonyl groups in *N*,*N*-disubstituted cyanamide. *Mol. Divers.*, 26 (5) 2813-2823.
- Youssif B. G., Gouda A. M., Moustafa A. H., Abdelhamid A. A., Gomaa H. A., Kamal I., and Marzouk A. A. (2022) Design and synthesis of new triarylimidazole derivatives as dual inhibitors of BRAFV600E/p38α with potential antiproliferative activity. J. Mol. Struct., 1253 132218.
- 12. Moustafa A. H., and Amer A. A. (**2017**) Utility of bis (methylthio) methylene malononitrile as a synthon in the synthesis of new poly-functionalized cyanoiminopyrimidines. *Monatsh. Chem.*, 148 2129-2134.
- Ibrahim T. S., Almalki A. J., Moustafa A. H., Allam R. M., Abuo-Rahma G. E. D. A., El Subbagh H. I., and Mohamed M. F. (2021) Novel 1, 2, 4-oxadiazole-chalcone/oxime hybrids as potential antibacterial DNA gyrase inhibitors: Design, synthesis, ADMET prediction and molecular docking study. *Bioorg. Chem.*, 111 104885.
- 14. Moustafa A. H., and Hussein B. R. M. (2022) A methodological approach for the synthesis of 4-aryl-8-arylidene-2cyanoimino-1,2,3,4,5,6,7,8-octahydroquinazolines. *Synth. Commun.*, 52 (8) 1131-1138.
- El-Gaby M. S. A., Ammar Y. A., Drar A. M., Gad M. A. (2022) Insecticidal bioefficacy screening of some chalcone and acetophenone hydrazone derivatives on *Spodopetra Frugiperda* (Lepidoptera: Noctuidae). *Curr. Chem. Lett.*, 11 (4) 263-268.
- 16. Khodairy A., Mansour E., Elhady O., and Drar A. (2021) Novel N-cyanoguanidyl derivatives: Synthesis and studying their toxicological activity against Spodoptera littoralis and Schizaphis graminum. Curr. Chem. Lett., 10 (4) 363-370.
- Moustafa A. H., and Hussein B. R. M. (2021) Reaction of arylglyoxal hydrate derivatives with cyanoguanidine under benzilic rearrangement effect. *Monatsh. Chem.*, 152 1285-1290.
- Ghattas A. E. B. A., Moustafa H. M., Hassanein E. A., and Hussein B. R. M. (2016) Synthesis and antibacterial activity of some new 4-anilino-5-phenyl-4H-1,2,4-triazole-3-thiol derivatives. Arab. J. Chem., 9 S1654-S1659.
- Ali E. S., Askalany A. A., Harby K., Diab M. R., Hussein B. R. M., and Alsaman A. S. (2021) Experimental adsorption water desalination system utilizing activated clay for low grade heat source applications. J. Energy Storage, 43 103219.
- Ghattas A. E. B. A., Moustafa H. M., Hassanein E. A., and Hussein B. R. M. (2012) Synthesis and antibacterial activity of some new S-triazole derivatives. *Phosphorus Sulfur Silicon Relat. Elem.*, 187 (12) 1469-1481.
- Kornii Y., Chumachenko S., Shablykin O., Prichard M. N., James S. H., Hartline C., Zhirnov V., and Brovarets V. (2019) New 2-Oxoimidazolidine derivatives: design, synthesis and evaluation of anti-BK virus activities in vitro. *Chem. Biodivers.*, 16 (10) e1900391.
- Singirisetty T., Chilamakuru N. B., Peraman R., Mallela V. J., Sana M., and Begum P. I. (2020) Design and Synthesis of 5-Oxoimidazolidine Derivatives in Search of Potent Antitubercular and Antifungal agents. *Indian J. Heterocycl. Chem.*, 30 (03) 441-451.
- 23. Sharma S., and Utreja D. (2022) Synthesis and antiviral activity of diverse heterocyclic scaffolds. *Chem. Biol. Drug Des.*, 100 (6) 870-920.
- Soares-Bezerra R. J., Calheiros A. S., da Silva Ferreira N. C., da Silva Frutuoso V., and Alves L. A. (2013) Natural products as a source for new anti-inflammatory and analgesic compounds through the inhibition of purinergic P2X receptors. *Pharmaceuticals*, 6 (5) 650-658.
- EDA M., TAKEMOTO T., OKADA T., SAKASHITA H., MATZNO S., GOHDA M., HAYASHIK., NAKAMURA N., and FUKAYA C. (1996) Synthesis and Pharmacological Evaluation of N-(6-Functionalized-amino-3-pyridyl)-N'bicycloalkyl-N"-cyanoguanidines as Antihypertensive Agents. *Chem. Pharm. Bull.*, 44 (2) 307-313.
- Marzouk S. G. M., El-Sheakh A. A., El-Tantawy M. A., and Ashour M. B. A. (2017) Biochemical Markers for Acetamiprid and Imidacloprid Neonicotinoid Insecticides Selectivity in the Cotton White Fly, Bemisiatabaci, the Cotton Leafworm, *Spodoptera littoralis* and Honey Bee, Apismellifera. *Egypt. Acad. J. Biolog. Sci.*, 9 (3) 61-73.
- Yang R., Gao Z. F., Zhao J. Y., Li W. B., Zhou L., and Miao F. (2015) New class of 2-aryl-6-chloro-3,4-dihydroisoquinolinium salts as potential antifungal agents for plant protection: synthesis, bioactivity and structure-activity relationships. J. Agric. Food Chem., 63 1906–1914.
- 28. Ibrahim A. M. A. (1994) Aphids and their parasitoids on apple trees at Giza region, Egypt. J. Biol. Pest Control, 4 (1) 35-43.
- 29. Kamphuis L. G., Gao L., and Singh K. B. (2012) Identification and characterization of resistance to cowpea aphid (*Aphis craccivora* Koch) in Medicagotruncatula. *BMC Plant Biol.*, 12 1-12.
- O'brien P. J., Abdel-Aal Y. A., Ottea J. A., and Graves J. B. (1992) Relationship of insecticide resistance to carboxylesterases in *Aphis gossypii* (Homoptera: Aphididae) from Midsouth cotton. J. Econ. Entomol., 85 (3) 651-657.
- 31. Abbott W. S. (1925) A method of computing the effectiveness of an insecticide. J. Econ. Entomol, 18 (2) 265-267.
- 32. Finney D. J. (1952) *Probit Analysis: A Statistical Treatment of the Sigmoid Response Curve*, 2nd Ed, Cambridge Univ. Press, Cambridge, U. K.

- 33. Drar A. M., Abdel-Raheem Sh. A. A., Moustafa A. H., and Hussein B. R. M. (**2023**) Studying the toxicity and structureactivity relationships of some synthesized polyfunctionalized pyrimidine compounds as potential insecticides. *Curr. Chem. Lett.*, 12 (3) 499-508.
 - Abdel-Raheem Sh. A. A., Kamal El-Dean A. M., Hassanien R., El-Sayed M. E. A., and Abd-Ella A. A. (2021) Synthesis and characterization of some distyryl-derivatives for agricultural uses. *Eur. Chem. Bull.*, 10 (1) 35-38.
 - 35. Kamal El-Dean A. M., Abd-Ella A. A., Hassanien R., El-Sayed M. E. A., and Abdel-Raheem Sh. A. A. (2019) Design, Synthesis, Characterization, and Insecticidal Bioefficacy Screening of Some New Pyridine Derivatives. ACS Omega, 4 (5) 8406-8412.
 - 36. Abdel-Raheem Sh. A. A., Kamal El-Dean A. M., Zaki R. M., Hassanien R., El-Sayed M. E. A., Sayed M., and Abd-Ella A. A. (2021) Synthesis and toxicological studies on distyryl-substituted heterocyclic insecticides. *Eur. Chem. Bull.*, 10 (4) 225-229.
 - 37. Abdel-Raheem Sh. A. A., Kamal El-Dean A. M., Abdul-Malik M. A., Marae I. S., Bakhite E. A., Hassanien R., El-Sayed M. E. A., Zaki R. M., Tolba M. S., Sayed A. S. A., and Abd-Ella A. A. (2022) Facile synthesis and pesticidal activity of substituted heterocyclic pyridine compounds. *Rev. Roum. Chem.*, 67 (4-5) 305-309.
 - Ahmed A. A., Mohamed S. K., and Abdel-Raheem Sh. A. A. (2022) Assessment of the technological quality characters and chemical composition for some Egyptian Faba bean germplasm. *Curr. Chem. Lett.*, 11 (4) 359-370.
 - Tolba M. S., Sayed M., Kamal El-Dean A. M., Hassanien R., Abdel-Raheem Sh. A. A., and Ahmed M. (2021) Design, synthesis and antimicrobial screening of some new thienopyrimidines. *Org. Commun.*, 14 (4) 334-345.
 - Abdel-Raheem Sh. A. A., Kamal El-Dean A. M., Abdul-Malik M. A., Hassanien R., El-Sayed M. E. A., Abd-Ella A. A., Zawam S. A., and Tolba M. S. (2022) Synthesis of new distyrylpyridine analogues bearing amide substructure as effective insecticidal agents. *Curr. Chem. Lett.*, 11 (1) 23-28.
 - Abdel-Raheem Sh. A. A., Kamal El-Dean A. M., Abdul-Malik M. A., Abd-Ella A. A., Al-Taifi E. A., Hassanien R., El-Sayed M. E. A., Mohamed S. K., Zawam S. A., and Bakhite E. A. (2021) A concise review on some synthetic routes and applications of pyridine scaffold compounds. *Curr. Chem. Lett.*, 10 (4) 337-362.
 - Tolba M. S., Kamal El-Dean A. M., Ahmed M., Hassanien R., Sayed M., Zaki R. M., Mohamed S. K., Zawam S. A., and Abdel-Raheem Sh. A. A. (2022) Synthesis, reactions, and applications of pyrimidine derivatives. *Curr. Chem. Lett.*, 11 (1) 121-138.
 - Tolba M. S., Abdul-Malik M. A., Kamal El-Dean A. M., Geies A. A., Radwan Sh. M., Zaki R. M., Sayed M., Mohamed S. K., and Abdel-Raheem Sh. A. A. (2022) An overview on synthesis and reactions of coumarin based compounds. *Curr. Chem. Lett.*, 11 (1) 29-42.
 - 44. Abdelhafeez I. A., El-Tohamy S. A., Abdul-Malik M. A., Abdel-Raheem Sh. A. A., and El-Dars F. M. S. (2022) A review on green remediation techniques for hydrocarbons and heavy metals contaminated soil. *Curr. Chem. Lett.*, 11 (1) 43-62.
 - 45. Abdelhamid A. A., Elsaghier A. M. M., Aref S. A., Gad M. A., Ahmed N. A., and Abdel-Raheem Sh. A. A. (2021) Preparation and biological activity evaluation of some benzoylthiourea and benzoylurea compounds. *Curr. Chem. Lett.*, 10 (4) 371-376.
 - 46. Elhady O. M., Mansour E. S., Elwassimy M. M., Zawam S. A., Drar A. M., and Abdel-Raheem Sh. A. A. (2022) Selective synthesis, characterization, and toxicological activity screening of some furan compounds as pesticidal agents. *Curr. Chem. Lett.*, 11 (3) 285-290.
 - Kaid M., Ali A. E., Shamsan A. Q. S., Salem W. M., Younes S. M., Abdel-Raheem Sh. A. A., and Abdul-Malik M. A. (2022) Efficiency of maturation oxidation ponds as a post-treatment technique of wastewater. *Curr. Chem. Lett.*, 11 (4) 415-422.
 - Mohamed S. K., Mague J. T., Akkurt M., Alfayomy A. M., Abou Seri S. M., Abdel-Raheem Sh. A. A., and Abdul-Malik M. A. (2022) Crystal structure and Hirshfeld surface analysis of ethyl (3*E*)-5-(4-chlorophenyl)-3-{[(4-chlorophenyl)formamido]imino}-7-methyl-2*H*,3*H*,5*H*-[1,3]thiazolo[3,2-a]pyrimidine-6-carboxylate. *Acta Cryst.*, 78 (8) 846-850.
 - 49. El Bakri Y., Mohamed S. K., Saravanan K., Ahmad S., Mahmoud A. A., Abdel-Raheem Sh. A. A., ElSayed W. M., Mague J. T., and Said S. G. (2023) 1,4,9,9-tetramethyloctahydro-4,7-(epoxymethano)azulen-5(1*H*)-one, a natural product as a potential inhibitor of COVID-19: Extraction, crystal structure, and virtual screening approach. *J. King Saud Univ. Sci.*, 35 (4) 102628.
 - Abd-Ella A. A., Metwally S. A., Abdul-Malik M. A., El-Ossaily Y. A., AbdElrazek F. M., Aref S. A., Naffea Y. A., and Abdel-Raheem Sh. A. A. (2022) A review on recent advances for the synthesis of bioactive pyrazolinone and pyrazolidinedione derivatives. *Curr. Chem. Lett.*, 11 (2) 157-172.
 - 51. Gad M. A., Aref S. A., Abdelhamid A. A., Elwassimy M. M., and Abdel-Raheem Sh. A. A. (2021) Biologically active organic compounds as insect growth regulators (IGRs): introduction, mode of action, and some synthetic methods. *Curr. Chem. Lett.*, 10 (4) 393-412.
 - Tolba M. S., Sayed M., Abdel-Raheem Sh. A. A., Gaber T. A., Kamal El-Dean A. M., and Ahmed M. (2021) Synthesis and spectral characterization of some new thiazolopyrimidine derivatives. *Curr. Chem. Lett.*, 10 (4) 471-478.
 - Abdel-Raheem Sh. A. A., Kamal El-Dean A. M., Hassanien R., El-Sayed M. E. A., Sayed M., and Abd-Ella A. A. (2021) Synthesis and spectral characterization of selective pyridine compounds as bioactive agents. *Curr. Chem. Lett.*, 10 (3) 255-260.

- 54. Fouad M. R., Shamsan A. Q. S., and Abdel-Raheem Sh. A. A. (2023) Toxicity of atrazine and metribuzin herbicides on earthworms (*Aporrectodea caliginosa*) by filter paper contact and soil mixing techniques. *Curr. Chem. Lett.*, 12 (1) 185– 192.
- 55. Shamsan A. Q. S., Fouad M. R., Yacoob W. A. R. M., Abdul-Malik M. A., and Abdel-Raheem Sh. A. A. (2023) Performance of a variety of treatment processes to purify wastewater in the food industry. *Curr. Chem. Lett.*, 12 (2) 431–438.
- 56. Goda M. N., Said A. E. A. A., and Abd El-Aal M. (**2020**) The catalytic performance of ultrasonically prepared Cu_xCo_{3-x}O₄ catalysts towards CO oxidation at relatively low temperature. *Mol. Catal.*, 494 111121.
- 57. Abd El-Aal M., Mogharbel R. T., Ibrahim A., Almutlaq N., Zoromba M. S., Al-Hossainy A. F., and Ibrahim S. M. (2021) Synthesis, characterization, and photosensitizer applications for dye-based on ZrO₂-acriflavine nanocomposite thin film [ZrO₂+ ACF]^C. J. Mol. Struct., 1250 131827.
- 58. El-Aal M. A., and Seto T. (2021) Spark discharge deposition of au/cu nanoparticles for surface-enhanced Raman scattering. *Surf. Interface Anal.*, 53 (9) 824-828.
- Khodery A., Mansour E. S., Elhady O. M., and Drar A. M. (2021) Synthesis of Neonicotinoid analogues and study their toxicological aspects on *Spodoptera littoralis* and *Schizaphis graminum*. Int. J. Pest Manag., Accepted Manuscript (DOI: 10.1080/09670874.2021.1943048).
- 60. Kamel M. S., Aboelez M. O., Elnagar M. R., Shokr E. K., Selim H. M. R. M., Abdel-Ghany H. E., Drar A. M., Belal A., El Hamd A. M., and El-Remaily M. A. (2022) Green Synthesis Design, Spectroscopic Characterizations, and Biological Activities of Novel Pyrrole Derivatives: An Application to Evaluate Their Toxic Effect on Cotton Aphids. *ChemistrySelect*, 7 (40) e202203191.
- Elhady O., Mansour E., Elwassimy M., Zawam S., and Drar A. (2022) Synthesis and characterization of some new tebufenozide analogues and study their toxicological effect against *Spodoptera littoralis* (Boisd.). *Curr. Chem. Lett.*, 11 (1) 63-68.
- 62. Fouad M. R. (**2022**) Validation of adsorption-desorption kinetic models for fipronil and thiamethoxam agrichemicals on three soils in Egypt. *Egypt. J. Chem.*, Accepted Manuscript (DOI: 10.21608/EJCHEM.2022.143450.6289).
- 63. Fouad M. R. (2022) Effect of temperature and soil type on the adsorption and desorption isotherms of thiamethoxam using the Freundlich equation. *Egypt. J. Chem.*, Accepted Manuscript (DOI: 10.21608/ejchem.2022.164539.7015).
- 64. Hussein B. R. M., and Khodairy A. (2021) Utility of [4-(3-methoxyphenyl)pyrimidin-2-yl]cyanamide in synthesis of some heterocyclic compounds. J. Heterocycl. Chem., 58(10) 1983-1991.
- Hussein B. R. M., and Moustafa A. H. (2019) A regioselective and convenient one-pot multicomponent synthesis of polyfunctionalized 4-aryl-2-cyanoimino-3,4-dihydro-1*H*-pyrido[2,3-*d*]pyrimidines. *Synth. Commun.*, 49 (18) 2401-2410.
- 66. Hussein B. R. M., and Ali A. M. (2019) Multicomponent Reaction for Synthesis of Novel 2-Tosyloxyphenylpyridines. J. Heterocycl. Chem., 56 (4) 1420-1425.
- 67. Ghattas A. E. B. A., Khodairy A., Moustafa H. M., and Hussein B. R. M. (2017) New Heterocyclic Compounds Derived from 4,6-Diamino-3-cyano-2-methylthiopyridine and their Biological Activity. J. Heterocycl. Chem., 54 (2) 879-888.
- Ghattas A. E. B. A., Khodairy A., Moustafa H. M., Hussein B. R. M., Farghaly M. M., and Aboelez M. O. (2017) Synthesis, in vitro antibacterial and in vivo anti-inflammatory activity of some new pyridines. *Pharm. Chem. J.*, 51 652-660.
- 69. Ghattas A. E. B A., Khodairy A., Moustafa H. M., and Hussein B. R. M. (2015) Synthesis and Biological Evaluation of Some Novel Thienopyridines. *J. Pharm. Appl. Chem.*, 1 (1) 1-6.
- Kula K., Łapczuk A., Sadowski M., Kras J., Zawadzińska K., Demchuk O. M., Gaurav G. K., Wróblewska A., and Jasiński R. (2022) On the Question of the Formation of Nitro-Functionalized 2,4-Pyrazole Analogs on the Basis of Nitrylimine Molecular Systems and 3,3,3-Trichloro-1-Nitroprop-1-Ene. *Molecules*, 27 (23) 8409.
- Fryźlewicz A., Kącka-Zych A., Demchuk O. M., Mirosław B., Woliński P., and Jasiński R. (2021) Green synthesis of nitrocyclopropane-type precursors of inhibitors for the maturation of fruits and vegetables via domino reactions of diazoalkanes with 2-nitroprop-1-ene. J. Clean. Prod., 292 126079.
- Kula K., Kącka-Zych A., Łapczuk-Krygier A., Wzorek Z., Nowak A. K., and Jasiński R. (2021) Experimental and theoretical mechanistic study on the thermal decomposition of 3,3-diphenyl-4-(trichloromethyl)-5-nitropyrazoline. *Molecules*, 26 (5) 1364.
- 73. Kula K., Dobosz J., Jasiński R., Kącka-Zych A., Łapczuk-Krygier A., Mirosław B., and Demchuk O. M. (2020) [3+2] Cycloaddition of diaryldiazomethanes with (E)-3,3,3-trichloro-1-nitroprop-1-ene: An experimental, theoretical and structural study. J. Mol. Struct., 1203 127473.
- 74. Zawadzińska K., Gadocha Z., Pabian K., Wróblewska A., Wielgus E., and Jasiński R. (**2022**) The First Examples of [3+2] Cycloadditions with the Participation of (*E*)-3,3,3-tribromo-1-nitroprop-1-ene. *Materials*, 15 (21) 7584.
- Woliński P., Kącka-Zych A., Mirosław B., Wielgus E., Olszewska A., and Jasiński R. (2022) Green, one-pot synthesis of 1,2-oxazine-type herbicides via non-catalyzed Hetero Diels-Alder reactions comprising (2E)-3-aryl-2-nitroprop-2-enenitriles. J. Clean. Prod., 356 131878.
- 76. Jasiński R. (2022) Stepwise, zwitterionic course of hetero-Diels-Alder reaction between 1,2,4-triazine molecular systems and 2-cyclopropylidene-1,3-dimethylimidazoline. *Chem. Heterocycl. Compd.*, 58 (4-5) 260-262.
- 77. Dresler E., Wróblewska A., and Jasiński R. (2022) Understanding the Regioselectivity and the Molecular Mechanism of [3+2] Cycloaddition Reactions between Nitrous Oxide and Conjugated Nitroalkenes: A DFT Computational Study. *Molecules*, 27 (23) 8441.

- 78. Boguszewska-Czubara A., Kula K., Wnorowski A., Biernasiuk A., Popiołek Ł., Miodowski D., Demchuk O. M., and Jasiński R. (2019) Novel functionalized β-nitrostyrenes: Promising candidates for new antibacterial drugs. *Saudi Pharm.* J., 27 (4) 593-601.
- Boguszewska-Czubara A., Lapczuk-Krygier A., Rykala K., Biernasiuk A., Wnorowski A., Popiolek L., Maziarka A., Hordyjewska A., and Jasiński R. (2016) Novel synthesis scheme and in vitro antimicrobial evaluation of a panel of (E)-2-aryl-1-cyano-1-nitroethenes. J. Enzyme Inhib. Med. Chem., 31 (6) 900-907.



© 2023 by the authors; licensee Growing Science, Canada. This is an open access article distributed under the terms and conditions of the Creative Commons Attribution (CC-BY) license (http://creativecommons.org/licenses/by/4.0/).